# ALTOONA GURVE MEDIA & INFORMATION GUIDE

ALTOGNACURVE.COM | 877.99.CURVE

unue



unve



### TEAM STORE AND AUTHENTIC APPAREL





THE STOCKYARD TEAM STORE IS OPEN 24/7/365 AT ALTOONACURVE.COM

# TABLE OF CONTENTS

2-16

17-67

68-131



Team History	
Timeline	10
Ownership - Bob & Joan Lozinak	11
Front Office	
Uniforms	14-15
Curve Logo History	16

### **2022 ALTOONA CURVE**

Manager Kieran Mattison	18
Coaches	
Players	

### **HISTORY/RECORDS**

Year-By-Year Results	69
Yearly Leaders	70-71
Single-Season Records	
Single-Game Records	75-76
Career Records	76
Top Single-Season/Career Highs	77-78
Walk-off Victories at PNG Field	79-80
Extra-Inning Games	81
Top Single-Game Performances	82
Home Run History	
Curve Players in the Major Leagues	
All-Time Roster (Alphabetical)	
All-Time Roster (Numerical)	93-98
Adam Hyzdu	
Postseason History	100-104
Opening Day Stats & Information	
Home Openers & July 4	107
Team Awards	
Year-By-Year Complete Stats	109-130



EASTERN LEAGUE	131-146
League Info/Map/Mileage Chart	132
2021 Double-A Northeast League Recap	133
AA N'East League & MiLB Awards	134
Curve All-Stars	135
2022 Curve Opponents	

### PIRATES ORGANIZATION 147-152

GENERAL INFORMATION	153-162
2021 Pirates Draft Class	
2021 Pirates Organization Leaders	151
Prospect Rankings	
Pirates MiLB Affiliates	
Pirates Directory	

Curve Attendance Peoples Natural Gas Field Curve Ticket Information PNG Field Dimensions & Workout Schedule Directions Media Policies and Information 2022 Broadcast Information	156 157 157 158 159
2022 Broadcast Information 2022 Schedule	

### MISC. INFO BOXES (ALPHABETICAL)

15-Home Run Seasons27100-Strikeout Seasons50Affiliation Station77All-Star Selections by Year135Big Country's Big Month16Curve .300 Hitters75Curve 10-Game Winners71	EL Championships (since 1999)101 EL Postseason Appearances104 First-Round Draft Picks78 Futures Game Participants151 Going, Going, Gone83 It Keeps Going & Going81 Longest Curve Hit Streaks14	No. 1 Pirates Prospects
Curve Around the Globe96	MLB All-Star Alumni155	The Legend of Hyzdu99
Curve Playoffs vs. EL103	MLB Before Altoona88	Triple Play Baseball98
Curve Record on Holidays107	MLB Debuts by Team/Season85	Uni-Cycle20
Crazy 8s81	Most Single-Season Saves22	What's in a Name?12
Eastern League Champions List134	National Television	Youngest Curve Players

The 2022 Altoona Curve Media & Information Guide is a publication of the Altoona Curve Communications Department. All information is current as of March 26, 2022. This publication was researched and written by Jon Mozes and Preston Shoemaker of the Altoona Curve Communications Department. Layout, design and editing by Jon Mozes, Preston Shoemaker, Garett Mansheld, Trey Wilson and Mike Passanisi. Previous research by Rob Egan, Jason Dambach, Dan Zangrilli, Mike Passanisi, Josh Ellis, Tyler Maun, Nathan Bowen, Mike Baggerman, Fletcher Keel, Max Gun, Michael Marcantonini and Preston Shoemaker.

Photos used in this publication provided by the Altoona Mirror, Gary Baranec, Pittsburgh Pirates' Team photographer Dave Arrigo, Altoona Curve team photographers: Jason Sipes, Teri Enciso, Scott Myers, Rob Lynn, Jeremy Boland/Moments Photography, Mark Olson, Sean McCool, Garett Mansheld, Trey Wilson, Bradenton Marauders, Greensboro Grasshoppers, West Virginia Black Bears and Bristol Pirates. Additional photos provided by Joshua Tijong, Carl Kline, Brian Westerholt, Mark LoMoglio, Buck Davidson, Dano Keeney, Jak Kerley, Brian McLedd, Tom Hagerty, Scott Patterson, Tracy Profitt, Rick Nelson, Kevin Pataky, Andy Grosh, Jesse Piecuch, Kenn Inners and Chris Baird of Minor League Baseball/MiLB.com. Statistical information provided in part by Major League Baseball Advanced Media (MLBAM), 75 Ninth Avenue, 5th Floor, New York, NY 10011.

Printed by theprinters.com, 3500 East College Avenue, Suite 1000, State College, PA, 16801. Phone: 814-237-7600. Find more information at theprinters.com.

Special thanks to Michael Chernow and the Pirates Baseball Operations Department for their assistance.

Further information on the 2021 Altoona Curve is available through the Curve Communications Department by calling 814-283-3180 or by visiting altoonacurve.com.

© 2021 Lozinak Professional Baseball, LLC

The dream of one native son that began decades ago has not only become a reality, but is about to enter its 22nd season in 2021. The story of the Altoona Curve begins in 1979. Area native Bob Lozinak, a successful McDonald's franchisee, knew his hometown was a baseball haven and always dreamed of what it would be like to have a professional sports team in his hometown. He had a chance to make a dream of many come to fruition, so as the 1970s were about to come to a close, a series of meetings and preliminary discussions took place to put the plan into motion. However, there was enough opposition that thwarted the idea as an initial fear from natives was that a professional team would hurt the successful youth teams in the region. Professional baseball, for the time being, was put on the back burner.

In the meantime, that same year, Bob and his family went across the country and bought what became one of the most successful franchises in the entire country - the Albuquerque Dukes (AAA - Dodgers)

#### Fast-forward 16 years.

Like many other decisions in baseball, the latest round of major league expansion had a domino effect on the minor leagues. In 1995, Arizona and Tampa Bay were awarded major league franchises to play their inaugural season in 1998. To keep pace, baseball's rookie level added two teams in 1996. The following year, Class 'A' and Class 'AAA' each increased by two teams.

That left only Class 'AA' in need of expansion to match the number of teams in the big leagues. In 1997, the National Association of Professional Baseball Leagues decided the Eastern League would receive the two new franchises to start play in 1999. Erie was an easy first choice of the NAPBL's expansion committee. After all, the SeaWolves had established short-season attendance records in the new Jerry Uht Park as part of the New York-Penn League from 1995-98. The awarding of the second franchise wasn't easy. For months, it seemed Springfield, Mass. would land the team. However, an inability to finalize land and stadium finance deals left the NAPBL looking for another option. Enter Altoona. City native Bob Lozinak and a group of Pennsylvania lawmakers put together an 11th-hour stadium financing package and site plan. The proposal was presented to the expansion committee at an October 5, 1997 meeting in Las Vegas. It received unanimous approval and Double-A baseball was on its way to Altoona.

Ballpark groundbreaking ceremonies took place on March 7, 1998 and the franchise was officially awarded the following month. In June of that year, the team selected "Curve" as its nickname. The combination railroad/baseball moniker beat out several choices like "Lake Monsters," "Ridge Runners" and, believe it or not, "Fish"!

The next step for the Curve was affiliating with a major league team. Erie seemed to have an inside track on becoming the Pirates' new Double-A club, as the SeaWolves had served as Pittsburgh's short-season club from 1995-98. However, after a series of meetings with potential major league parent clubs, the Curve landed the coveted affiliation with the Pirates. The September 1998 announcement took the franchise to another level as the U.S. Route 22 pairing seemed an ideal fit. Central Pennsylvania fans, with their strong Pirates' roots, could now cheer for the Bucs' top prospects on their way to Pittsburgh.

The long-awaited first game in Curve history took place on April 9, 1999 in Reading, Pa. The game against the Phillies' affiliate was suspended by rain and completed the next day as part of a doubleheader. For the record, the Curve lost their first contest, 6-2, but recorded their first win hours later with a 6-4 decision in game two.

Finally, the Curve christened Blair County Ballpark on April 15 with a triumph over the Bowie Baysox. A crowd of 6,171 attended the history-making contest despite cold, rainy weather and nearly a one-hour delay. The 1999 Curve went 67-73 on the field and finished last in the Eastern League's Southern Division. Pitcher Bronson Arroyo won 15 games, tied for the most in the league and still the most in a single season for a Curve pitcher. Outfielder Adam Hyzdu cemented himself as the Curve's first star, hitting .316 with 24 home runs. Third baseman Kevin Haverbusch was the Curve's lone representative at the Double-A All-Star Game in Mobile, Ala.

On July 5, 1999, catcher Yamid Haad became the first Curve alum to reach the Majors, debuting with the Pittsburgh Pirates.

323,932 fans flocked to Blair County Ballpark during the inaugural season.

2022 ALTOONA CURVE MEDIA GUIDE



The future site of Blair County Ballpark with nearby Lakemont Park in the distance



Groundbreaking ceremonies on March 7, 1998



Curve owner Bob Lozinak sports his Pirates jacket at the press conference announcing what has become one of the longest and most successful affiliations between a minor league franchise and a parent club (Sept. 15, 1998)



Curve players and coaches are introduced before the franchise's first game at Reading on April 9, 1999

979-1995



The Curve defeated the Bowie Baysox, 6-1, in the first game played at Blair County Ballpark on April 15, 1999



Blair County Ballpark ribbon cutting, April 15, 1999



Vice President Dick Cheney addresses the crowd on his visit to BCB on July 4, 2004



The Curve hosted the 2006 Eastern League All-Star Game at BCB in front of a thenstadium record 9,308 fans

In 2000, the Curve posted a 74-68 record, their first winning season, and saw 333,968 fans at Blair County Ballpark. Adam Hyzdu returned for a second season with the Curve, hitting 31 homers and driving in 106 runs, both still good for single-season franchise records. Following the final game of the season on September 4, 2000, the Curve retired Hyzdu's number 16. Hyzdu is still tied for the most homers in a Curve career with 55, and he is the only player in team history to play 142 games in a season.

ORGAN

In 2001, Dale Sveum became the second manager in the team's history. Attendance continued to climb, with 348,316 fans attending games at Blair County Ballpark. The team finished the year 63-79.

After three remarkable seasons, the Lozinak family sold the franchise to a group headed by Pittsburgh attorney Chuck Greenberg on April 2, 2002. Among the limited partners in Greenberg's collective: Pittsburgh Penguins' owner, star center and NHL Hall of Famer Mario Lemieux; Pittsburgh Steelers' all-pro running back Jerome Bettis; Altoona-based businessmen Steve Sheetz and Don Devorris. Todd Parnell was tabbed as the team's new General Manager.

On August 5, 2002 the Curve announced a new four-year affiliation agreement with Pittsburgh, securing one of baseball's strongest affiliations through 2006. Despite the ownership change, the Curve franchise enjoyed its most successful season to that point, drawing 363,871 fans to Blair County Ballpark.

Between the 2002 and 2003 seasons, Blair County Ballpark underwent its first major capital expansion project, as a new third-base Picnic Area, left-field Party Deck and outfield reserved seating section were constructed. The additions of the new areas brought the seating capacity of the ballpark to just over 7,200 and created enough room to hold nearly 10,000 fans on any night.

During the 2003 season, the Curve, led by third-year manager Dale Sveum, took the franchise to new heights on the field, posting a 78-63 regular season record and securing the club's first-ever Eastern League postseason berth. The Curve lost to the eventual E.L. Champion Akron Aeros three-games-toone in the first round of the playoffs. The playoff run helped fuel yet another franchise attendance record as 365,376 fans came through the gates at BCB.

In 2004, the Curve, managed by Tony Beasley, finished with a league-best 85-56 record and not only returned to the playoffs, but took the next step and advanced to the Eastern League Championship Series for the first time in club history before losing to the New Hampshire Fisher Cats.

The '04 season also turned out to be a banner year at the gates as the Curve added a fifth consecutive franchise attendance record after drawing 394,062 fans to Blair County Ballpark. Among those fans who attended Curve home games in 2004 was Vice President Dick Cheney, who attended the club's Fourth of July game against Harrisburg. Following the season, Curve General Manager Todd Parnell was honored as the Eastern League Executive of the Year, while the franchise was presented the prestigious Larry MacPhail Trophy symbolizing the top promotional effort, both on and off the field, in all of baseball.

The 2005 edition of the Curve reached postseason play in dramatic fashion, sweeping a four-game road series from Bowie during the final weekend of the season to reach the playoffs for a third consecutive season. Despite losing in the first round of the playoffs, the Curve won big earlier in the season when the franchise was named the host of the 2006 E.L. All-Star Game.

Altoona would have a banner year in 2006. The highlight of the season, and arguably the top moment in the first eight seasons of Curve baseball, came on July 12th when Altoona played host to the 2006 Eastern League All-Star Game. A then Blair County Ballpark-record crowd of 9,308 were on hand to witness Curve All-Star Brett Roneberg take home MVP honors in a 5-3 win for the Southern Division All-Stars.

In the fall of 2006, the franchise won two prestigious awards, most notably the John H. Johnson President's Trophy, which is given annually to Minor League Baseball's top club on the basis of long-time franchise stability, contributions to and promotion of the baseball industry and the financial success of the team. Also, the Curve were honored by Baseball America as the 2006 winner of the Double-A Bob Freitas Award.

On the field, the 2006 Curve posted a 75-64 record under first-year manager Tim Leiper and reached the Eastern League postseason of for the fourth straight season, ultimately losing in a back-and-forth Divisional Series to the Akron Aeros.



The 2007 season proved to be a year in which the Curve continued their winning ways, as the club marched on to its sixth consecutive winning season. That season, plenty of the Pirates' top prospects passed through Blair County Ballpark. In addition to third-baseman Neil Walker and outfielder Andrew McCutchen, first basemen Steve Pearce enjoyed one of the finest seasons in club history en route to being named the 2007 Topps Minor League Player of the Year.

In 2008, the Curve celebrated their storybook 10th anniversary season by welcoming back plenty of former stars, including Adam Hyzdu and Josh Bonifay, among many others. The Curve also unveiled their 10th Anniversary All-Time team.

On June 17, Jimmy Carter, the 39th President of the United States, and his wife, Rosalynn, attended the Curve versus Reading game while on a fishing trip in nearby Huntingdon. Carter sported a black Curve jersey and watched the game with friends and family members in luxury suite 410.

As for the team, though, the Curve underachieved as they suffered their first losing season since 2001, finishing with a mark of 65-77 and a fifth place finish in the Eastern League's Southern Division.

However, 2008 will be remembered not for what happened during the season, but rather what happened following the season. On Dec. 1, 2008, President and Managing Partner, Chuck Greenberg announced that his group was selling the Curve back to original owner and visionary, Bob Lozinak. Greenberg announced that he was forming a sports consultation service and that many members of the Curve upper management would join his endeavor, including General Manager Todd Parnell.

Shortly after the announcement of the sale, it was made public that David Lozinak would be appointed as the team's Chief Operating Officer, overseeing the day-to-day functions of the ball club.

The final block to the organization's new foundation was laid on December 5, 2008 when the Lozinak Family announced that they would bring back an old friend to steer the Curve into the future -- Rob Egan. Egan was the original play-by-play broadcaster for the team from 1999-2004. He left baseball for four years, but returned to the minors to become just the fourth General Manager in the club's 11-year history.

On December 30, 2008, Minor League Baseball approved the sale of the Curve from Greenberg's group back to Lozinak and the second chapter of the Lozinak era officially began.

The 2009 season saw the Altoona Curve stumble under first-year manager Matt Walbeck as the team got off to a franchise worst 0-8 start and was never able to recover, finishing the year 62-80. However, the team did see one of the most prospect-laden lineups ever assembled in team history. As Pirates General Manager Neal Huntington traded away many valuable players at the major league level, an influx of talent came back in return. However, no one expected the fanfare that Pirates' 2008 top draft pick and top-rated prospect Pedro Alvarez would get when it was learned the New York native was being promoted from Lynchburg (A) on June 23. A throng of media attention ensued, and Alvarez lived up to all his hype.

The third baseman hit .333 with 13 home runs and 40 RBI in just 60 games with the Curve. He was named the 2009 Curve M.V.P. not only for those staggering numbers, but primarily for the impact he had in the team's overall success. In games in which Alvarez played, the Curve were 34-26 (.567) while going just 26-51 (.338) in games when Alvarez did not play.

An outstanding partnership with the Pittsburgh Pirates became even stronger during the 2009 season when, on May 23, the Curve and Pirates signed a four-year extension to their Player Development Agreement, which extended through the 2014 season.

With a solid affiliation under their belt, the Curve embarked on what was their most magical season on the field in Altoona in 2010. From the outset, the 2010 Curve had the swagger and winning attitude that would carry the club to its second division title and its first-ever Eastern League Championship.

The cast of the 2010 club pretty much came as a cohesive unit from High-A Lynchburg, where they won the Mills Cup (Carolina League championship) in



Future National League Most Valuable Player Andrew McCutchen played for the Curve in 2006 and 2007



Former President Jimmy Carter attended a Curve game at BCB on June 17, 2008



Bob Lozinak (right) purchased the Curve back from Chuck Greenberg's group in December 2008



Top prospect Pedro Alvarez was named the Curve's Most Valuable Player in 2009

2009. On Opening Day 2010, Altoona was greeted by a prospect-laden roster that included four of the Pirates Top-10 prospects according to Baseball America and eight of the Top-30 overall prospects. It was also a roster that had veteran talent, and it proved to be the perfect mix to get Altoona off to a nearly perfect start as the club started the season 7-1, a drastic turnaround after starting 2009, 0-8.

Included in those first eight games was one day where everything seemed to fall into place for a memorable afternoon at BCB. After the first three games of the season were played under dreary cold conditions, mother nature opened the skies for a perfect 67-degree day on April 11th when the national spotlight turned to Altoona for the first professional start of Harrisburg Senators phenom Stephen Strasburg. More than 70 media members from around the country and upwards of 7,800 people came to watch the professional debut of the heralded Strasburg on the picture-perfect day in Curve, Pa. The game was also carried live on ESPN360. com and had parts of it aired on ESPNews.



Stephen Strasburg brought the sports world's eves to Altoona on April 11, 2010 when he made his professional debut



The Curve defeated the Trenton Thunder, three-games-to-one, to win their first-ever Eastern League championship in 2010



Starling Marte became the first Curve player to win the Eastern League Rookie of the Year Award in 2011

Ballpark also rose for the first time since it climbed from 2005 to the 2006 seasons.

It was the first of two national exposure days for Blair County Ballpark and the city of Altoona during 2010 as Andy Pettitte later started against Altoona in the first game of the Eastern League Championship series. Pettitte's start brought MLB Network and some of the New York spotlight to BCB as Pettitte's Thunder met the Curve for the first time in a playoff series.

All told, Altoona finished the regular season 82-60 to win its second division title and first since 2004. The 82 wins were second most in franchise history behind the 2004 club's 85 victories under manager Tony Beasley. After dispatching of Harrisburg three games to one in the divisional round, the Curve forged on to the ELCS to meet Trenton.

Pettitte's Thunder did take Game One but Altoona once again sprung back to take the final three games of the series. Curve closer Daniel Moskos was able to get the final out via the strikeout at Waterfront Park in Trenton on September 18th to bring the first-ever E.L. Championship to Altoona.

A few short months after the first-ever E.L. title was won, the Curve as a franchise took another step forward by unveiling the team's new logo set, which paid homage to the railroad engineers that helped put Altoona on the map.

Armed with a fresh new look for 2011, the Curve were also given a makeover in the coaching staff assignments as P.J. Forbes became the sixth manager in Altoona Curve history. Forbes, who had piloted the Reading Phillies of the Eastern League for three seasons from 2006-08, was coming off of back-to-back playoff appearances with High-A Lynchburg and High-A Bradenton in 2009 and 2010 (he led the '09 Hillcats to a Mills Cup title) before joining Altoona.

The 2011 Curve didn't get off to as fast of a start as the 2010 championship-winning club but did come out and compete on a nightly basis. A strange streak occurred during the season's first month as Altoona went on an unprecedented streak of 19-straight games of alternating wins and losses. The streak ran from April 10th through May 1st and was snapped on May 2nd, when Altoona won its second-straight game.

Despite the streak and an eventual 64-77 finish to the season, many positive things happened on the field in 2011 and they began with center fielder Starling Marte. Marte, a native of Santo Domingo, D.R., was on the Curve roster from the get-go in 2011 and never ceased to impress. The 22-year-old proceeded to tear through the Eastern League en route to an Eastern League batting title and Eastern League Rookie of the Year honors. It was the first time in franchise history that a member of the Curve had won the Rookie of the Year award and it was also the first time that an active Curve player won the batting title (Jeff Keppinger won it in 2004 but spent the final months of the season as a Binghamton Met).

The speedy outfielder also set a few Curve single-season records along the way in 2011, posting franchise bests in outfield assists (18) and hits (178). In addition to his other accolades, Marte was both a mid-season and post-season E.L. All-Star, an XM Futures Game Selection, Eastern League August Player of the Month and a Topps Double-A All-Star.

Season 13 in Curve, Pa. also saw nine different former Curve players make their Major League debuts. Many of the nine played for the 2010 Eastern League Championship club (Mike Crotta, Daniel Moskos, Josh Harrison, Tony Watson, Chase d'Arnaud, Jared Hughes and Jeff Locke) while some were first-year Curve players that cracked the Pirates' 25-man

roster (Eric Fryer and Aaron Thompson). Off the field, the Curve received much national notoriety for the first-ever, on-field reversible cap, which was introduced in 2011. The cap featured the new Curve engineer on the regular side and a "Rally Cap" on the inside fashioned after rally mascot Al Tuna. The Curve's Summer Cruise Night Series, which combined a cruise giveaway with the stupendous films of Tom Cruise, was also a finalist for a Golden Bobblehead for one of the best promotions in Minor League Baseball. Average attendance at Blair County

The offseason leading into the club's 14th year of existence was also no quiet one as the Curve forged a partnership with Peoples Natural Gas that renamed the ballpark Peoples Natural Gas Field. The partnership not only included a naming-rights deal but spurred economic development at the park and surrounding areas with the use of green energy.

Altoona's 2012 season began on April 5 with a very special announcement from Pirates President Frank Coonelly, who announced to the Opening Night crowd that the Pittsburgh Pirates would be returning to Altoona for the first time since 2000 to play an exhibition game before the 2013 season. On the diamond, the Curve had an up-and-down season under P.J. Forbes, who directed the Curve for a second straight season. An end-of-the-season winning streak propelled the Curve above the .500 mark and the team finished 72-70, but missed out on the E.L. playoff picture.

The 2012 season may be remembered as the season where fans in Curve, Pa. had the opportunity to see two future aces in the making with top prospects Gerrit Cole and Jameson Taillon both making their way to Double-A during the season. Cole, the first-overall pick in the 2011 draft, reached Altoona on June 20 and made his debut at home while Taillon debuted almost exactly two months later on the road in Trenton. It was the first time that both the No. 1 and No. 2 prospects in the organization according to Baseball America were in Altoona at the same time since Andrew McCutchen and Neil Walker were in Curve uniforms for the 2007 season.

Other standouts on the field for the Curve included shortstop Brock Holt, who went on to make his Major League debut later in the season with the Pirates. Holt stayed in Altoona until the beginning of August before he received his first promotion to Triple-A. After putting on a hitting clinic with Altoona, Holt lampooned International League pitching to earn his call up to Pittsburgh. The

ORGANIZATION

# **ALTOONA CURVE HISTORY**

Texas native hit well enough with Altoona before his promotion and had enough at-bats to still hang on to win the Eastern League batting title, marking the second-straight season a Curve batter won the crown.

Holt was part of 11 more former Curve players to make their debuts in the major leagues in 2012, bringing the overall number to 101 in 14 seasons. Another former Curve player who made a splash in the bigs in 2012 was Marte, who homered in his first at bat as a member of the Pirates in Houston on July 26.

After being nominated for a Golden Bobblehead in 2011, the Curve franchise won a Golden Bobblehead in 2012 in the "Best Charity Promotion or Event" category for its efforts with Curve, Pa. Blue Out Saturdays, which aimed at raising awareness and funds for Prevent Child Abuse, Pennsylvania. The club, which partnered with six other teams across the state of Pennsylvania, wore Blue jerseys in support of the cause for each Saturday home game and also helped raise funds through the sale of special Blue-Out T-shirts and wristbands as well as text-to-donate programs. All told, the Curve's efforts, plus those of the other six participating teams, raised over \$11,000 from the season-long efforts.



Gerrit Cole was the top pick in the 2011 MLB Draft before joining the Curve in 2012

Fast forward to March of 2013 and the second-ever exhibition game between the Curve and Pirates. Despite snow the Monday before the game, the temperatures warmed up and the Curve welcomed a franchise-record 10,116 fans to watch the Pirates and Curve play their first exhibition game since 2000. Just like in 2000, fans were treated to a Curve victory, this time by a score of 8-6. Former Curve OF Starling Marte had himself a day, hitting a grand slam while going 2-for-3.

A pair of big announcements also came with the Pirates-Curve Exhibition that day. The first announcement being that the Curve and Pirates had extended their Player Development Contract a season early and extended it through the 2018 season. The agreement between the Curve and Pirates secured the affiliation through 2018, the 20th year as parent and affiliate. It was then revealed a short time later that the Eastern League All-Star Game was returning to Blair County with the Curve poised to host the 2014 game at Peoples Natural Gas Field.

Altoona's regular-season had its ups and downs and the team finished with a record of 63-79 under first-year manager Carlos Garcia. Despite the record, fans were treated to some of the best prospects in the Pirates system throughout the season that included RHP Jameson Taillon, OF Gregory Polanco, RHP Nick Kingham and SS Alen Hanson. Taillon, who had a cup of tea with the Curve in 2012, spent a majority of 2013 with the club before a promotion to Triple-A in August while Polanco joined the team in June and also went to Indianapolis during the month of August. Kingham joined the club midway through the year and finished the campaign with the Curve. Hanson did the same but did not join the team until late July after beginning the year with Bradenton.

One couldn't talk about the 2013 Curve season without talking about the performance of outfielder Alex Dickerson, who was in his first season at the Double-A level. Dickerson, a native of Poway, Calif., had a slow start to the year before lighting the world on fre from June until the end of the season. He went on to hit .288 for the season with 36 doubles, three triples, 17 home runs and 68 RBI in 126 games en route to being named the Eastern League Rookie of the Year. He was the second Curve player to ever win the award and the second in the last three seasons after Starling Marte won it in 2011.

The 2013 campaign also saw the club's second ever no-hitter come to fruition when Ethan Hollingsworth, Jason Townsend, Jhonathan Ramos and Ryan Beckman combined on a nine-inning no-no on July 25, 2013 in Manchester, N.H. versus the Fisher Cats. It had been over 10 years since the Curve threw a no-hitter, which occurred in 2002 when Adrian Burnside, Neal McDade and Chris Spurling accomplished the feat.

In 2014, the Curve hosted the league's annual All-Star Game with the Eastern League All-Star Stop presented by UPMC Health Plan for the second time in franchise history. Over 6,000 fans packed into Peoples Natural Gas Field to watch the league's brightest stars for the game itself on July 16 while nearly 11,000 total across the two-days' worth of events filled PNG Field. During the first day of events, the Curve dedicated one seat in the lower seating bowl a POW/MIA Chair, never to be inhabited in memory of those soldiers that have not yet returned home.

Following up the dedication of the POW/MIA chair, the Curve hosted its version of a home run derby with the Ghostman Games & Hitting Challenge. In a competition of four players, the Curve's very own Willy Garcia won the event for the Western Division with a home run that sailed into the night sky out in left field.



In 2013, the Curve and Pirates played an exhibition game at Peoples Natural Gas Field in front of 10,116 fans, the largest crowd in the history of the ballpark

On the field, the Curve struggled to a 61-81 record but the season saw Garcia set a new single-season franchise record with 19 outfield assists. Catcher Elias Diaz led the club offensively, hitting .328 with six home runs and 54 RBI through his 91 games, while right-hander Adrian Sampson aced the pitching staff, posting a 10-5 record with a 2.55 ERA in 24 starts. Both players represented the Curve in the All-Star Stop. The team also set a franchise-record for steals in a single season with 159, besting the 155-mark of the 2005 Curve.

Sampson, who was both a mid-season and post-season All-Star, also came within two outs of the franchise's first nine-inning no hitter by a single pitcher. The feat was thwarted, however, by Bowie's Mike Yastrzemski when he sliced a double down the left-field line. It was the only hit Sampson permitted on the evening and the game on July 18 still went down as the first one-hitter by a single pitcher in Curve franchise history. Even cooler, he did it with his mom in attendance for the game just a few days shy of her birthday.

At the end of the year, Curve General Manager Rob Egan was presented with the Eastern League Executive of the Year Award at the Winter Meetings in San Diego, the second-ever member of the Altoona front office to receive the award.

In 2015, the Curve played their first season under the direction of manager Tom Prince. A former Major League catcher, Prince guided the Curve to their first playoff appearance since 2010 with a 74-68 record with a roster including top prospects Josh Bell, Tyler Glasnow and Chad Kuhl. Although the team was eliminated by Bowie in the Division Series, the Curve had one of their most successful seasons in recent years. Twelve players were promoted to Triple-A for the first time in their careers, with two of them reaching the Majors before the end of the year. The franchise also saw its highest attendance total in nine seasons. The season culminated with the Curve earning the Eastern League's nomination for the John H. Johnson President's Award, the top honor in Minor League Baseball.



The Curve hosted the 2014 Eastern League All-Star Stop at Peoples Natural Gas Field



All-Star first baseman Josh Bell was part of the Curve's on-field resurgence in 2015 as the team reached the postseason for the first time since 2010 Joey Cora took over as the Curve's manager in 2016, leading the team back to the postseason in what would be his only season with Altoona. The Curve were eliminated in the Western Division Series by the eventual-league-champion Akron RubberDucks. Outfielder Austin Meadows, who was named by Baseball America as the Eastern League's most exciting player, turned heads early in the season when he went on a franchise-record 24-game hitting streak prior to his promotion to Triple-A.

In 2016, 14 former Curve players made their MLB debuts, the most in a single season since the franchise was founded. Nine of those players debuted with the Pirates: Alen Hanson, Jameson Taillon, Jacob Stallings, Adam Frazier, Chad Kuhl, Steven Brault, Tyler Glasnow, Josh Bell and Max Moroff.

Following the season, the Pirates announced that Cora would be the new major league third base coach. 2015 Curve manager Tom Prince was also added to the big league coaching staff, taking over as Clint Hurdle's new bench coach. Changes also came to the Altoona front office. After eight seasons as general manager and 14 overall seasons with the Curve, Rob Egan left to take the same job with the Triple-A Charlotte Knights. The Curve announced former front office staff member Derek Martin as the new general manager in the fall of 2016.

During the 2017 preseason, new stadium updates and upgrades were made to Peoples Natural Gas Field, beginning with the demolition of the original box office and construction of a brand new one. The stadium also received new field lights, becoming one of the first two Eastern League parks to upgrade to LED lighting. New netting was also installed behind home plate to improve fans' views and provide more protection.

Indiana, Pa. native Michael Ryan was named as Curve manager prior to the season after leading the A-Adv. Bradenton Marauders to the Florida State League title in 2016. By season's end, he and his club replicated that feat in Double-A, winning the Curve's second Eastern League championship. The Curve won their second Western Division title on September 4, the last day of the regular season, with a walk-off home run by Mitchell Tolman in the bottom of the 12th inning against the Harrisburg Senators.

The Curve rode the momentum into the playoffs, and they began postseason play with one of the most dominating pitching performances in team history. Pirates' top pitching prospect Mitch Keller took the mound in Game 1 of the Western Division Series at Bowie on September 8 and threw a complete-game shutout on just 90 pitches, allowing only one hit.

With wins in the next two games against the Baysox, the Curve advanced to face the Trenton Thunder in the Eastern League Championship Series, a team that won 92 games during the regular season. Starting pitchers Brandon Waddell and J.T. Brubaker led the Curve to road wins in the first two games in the best-of-five series. The Curve returned home for Game 3 on September 14 with a chance to clinch with Keller on the mound.

The Thunder plated a pair of early runs to take a 2-0 lead, but the Curve rallied in the fifth inning. Jerrick Suiter got the Curve on the board with a bases-loaded walk and Jin-De Jhang followed with a two-out, bases-clearing triple to give the Curve a 4-2 lead. Keller settled in to strike out eight batters over 7.1 innings en route to winning the Eastern League Postseason Most Valuable Player Award.

Closer Tate Scioneaux took the mound for the Curve in the ninth inning and struck out the side in order to close out the game and the championship for the Curve, who became just the third E.L. team since 1983 to sweep all six of their postseason games.

Prior to the 2018 season, the Curve made some fresh updates to the ballpark that included a brand new, state-of-the-art video board, upgraded broadcasts and televisions, a new playing surface, new on-field caps and a new alternate red jersey.

The team honored their growing history throughout 2018 with a season-long celebration of 20 Seasons of Curve Baseball in Altoona and welcomed back former stars Adam Hyzdu and Jack Wilson. The team also unveiled their Fans' Choice All-Time Curve Team Bobblehead Series, a set of 11 bobblehead giveaways, to honor the 20th season.

Entering the season, MLB.com ranked the Altoona roster as one of "the Minors' 10 most talented teams" while 12 of MLB.com's Preseason Top 30 Pirates prospects spent time with the Curve during the season: Mitch Keller, Ke'Bryan Hayes, Cole Tucker, Bryan

Reynolds, Taylor Hearn, Luis Escobar, Nick Kingham, Will Craig, Stephen Alemais, Jason Martin, Nick Burdi and Brandon Waddell.

Keller, the Pirates top overall prospect by both Baseball America and MLB Pipeline entering the 2018 season, followed up a strong 2017 postseason and cemented his name as one of the best pitchers in Curve history. Keller went 9-2 with a 2.72 ERA in 14 starts and threw eight, one-hit shutout innings in his final Curve start on June 25 vs. Harrisburg before he was promoted to Triple-A Indianapolis. In 22 combined starts (regular season and playoffs) with the Curve, Keller went 13-4 with a 2.63 ERA.

First baseman Will Craig was the 2018 Altoona Curve MVP and played the hero in the 2018 Eastern League All-Star Classic in Trenton. With the game tied 4-4 after nine innings, a swing-off between Craig and Zach Green of Reading replaced extra innings with Craig coming out on top. Craig led the Eastern League with 102 RBIs in the regular season to become just the second Curve hitter to eclipse 100 RBIs in a single season, joining the legendary Adam Hyzdu. A first round pick by the Pirates in the 2016 draft, Craig also clubbed 20 homers during a season in which he was an Eastern League Mid-Season and Post-Season All-Star.

Third baseman Ke'Bryan Hayes played one of the best defensive seasons the Eastern League has ever seen. The Pirates first-round draft choice in 2015 won back-to-back Rawlings MiLB Gold Glove Awards as the best defensive third baseman in the minors with a .974 fielding percentage at A-Adv. Bradenton in 2017 and turned around in 2018 with a .978 mark in Altoona. Hayes' .978 fielding percentage at third base ranked as the highest ever recorded at the position in the Eastern League with data only available dating back to 1959.

As a team, the Curve trailed Akron by seven games entering play on August 1 before surging back over the final month of the season. With a record of 78-60, the Curve captured a second straight division title by one game over Akron, matched a team record with a fourth consecutive playoff berths (2003-06) and earned back-to-back division crowns for the first time in team history.

However, Akron eliminated the Curve from postseason play in four games during the Western Division Series. The RubberDucks took the first two games in Akron, but the Curve did not go quietly once the series shifted to Altoona. Akron jumped out to a 5-0 lead in Game 3 at PNG Field and were on the brink of sweeping their way to the ELCS. In the bottom of the fifth, however, the Curve scored their first run and managed to load the bases for Cole Tucker, who delivered one of the most electrifying moments in the Curve's 20-year history. In an 0-2 count, Tucker crushed a grand slam into the left field bleachers and tied the game, 5-5. Altoona rallied for three more runs in the eighth and went on to force a fourth game with an 8-5 victory. Unable to harness that momentum the next day, the Curve lost Game 4 to the 'Ducks, 9-0, to close out the team's 20th season.

A few days later on September 12 in St. Louis, the Pittsburgh Pirates lineup was no-hitter at PNG Field in his Double-A debut composed completely of Curve alumni for the first time ever. Pirates Manager



Top Pirates pitching prospect Mitch Keller was named as the 2017 Eastern League Postseason Most Valuable Player after two dominating performances



Tate Scioneaux (front) closed out the ninth inning to solidify the Curve's sweep through the 2017 Eastern League playoffs



The No. 1 overall pick by the Detroit Tigers in the 2018 draft, Casey Mize, pitched a with Erie on April 29, 2019

Clint Hurdle went with the following at Busch Stadium against the Cardinals: 2B Adam Frazier, CF Starling Marte, 1B Josh Bell, RF Jordan Luplow, 3B Kevin Kramer, LF Pablo Reyes, SS Kevin Newman, C Jacob Stallings and P Jameson Taillon.

In 2018, 14 former Curve players made their MLB debuts and matched the 2016 total for the most in a single season over the first 20 years of the franchise's history. Just as it was in 2016, nine of those players debuted with the Pirates: Clay Holmes, Nick Kingham, Austin Meadows, Tanner Anderson, Alex McRae, Kevin Newman, Pablo Reyes, Kevin Kramer and Nick Burdi.

The 2019 season brought change to the Eastern League with the move to a split-season playoff format for the first time since the Curve joined the Double-A circuit. Instead of a full-season champion and wild card team from each division deciding the playoff field, the league would crown a divisional champ for each of the 70-game halves with those teams squaring off in the opening rounds of the postseason.

After reaching the playoffs in each of the previous four seasons, the Curve finished with a losing record, 69-71, for the first time since 2014. The ballclub was a streaky bunch that started 5-0, tying a franchise record. At the end of May, the team was five games under .500 and rebounded to 10 games over by the All-Star Break. The Curve stumbled after the break as well and entered the final series of the year with a 69-67 record before losing the final four contests.

Michael Ryan returned for his third season as manager and stamped his name into the record books. He became the winningest manager in team history when he led the team to his 214th regular-season win as Altoona's skipper on August 18 to pass Dale Sveum and Tim Leiper's 213 managerial victories. Ryan finished the season with a 221-197 record.

Young pitching talent dominated throughout the league in 2019. Eight no-hitters were pitched league-wide, the second-most in league history. The Curve were no-hit twice during the season while Curve pitchers fired a league-best and team record 18 shutouts. The



Curve owner Bob Lozinak in his King of Baseball crown and cape at the 2019 Winter Meetings Banquet

league batting average finished at .238, the lowest since 1971, while the batting champ, Portland's C.J. Chatham at .297, finished under .300 for just the second time in league history. Runs were hard to come by with a league average of 3.92 runs per game, the lowest since 1990.

One of the brightest performances in the league occurred at Peoples Natural Gas Field on April 29, 2019. Casey Mize, the first overall pick in the 2018 draft by Detroit, was promoted to Erie and fired a no-hitter against the Curve in his Double-A debut. He required just 98 pitches, struck out seven and accounted for the first individual, nine-inning no-hitter ever pitched at PNG Field.

By season's end, attendance at PNG Field was up for a third straight season with the highest total since 2008 as 308,464 fans enjoyed Curve baseball in 2019.

After the season, Curve owner Bob Lozinak was honored at the 2019 Winter Meetings in San Diego as the King of Baseball, which recognizes a veteran of professional baseball every year for longtime dedication and service to the game.

The 2020 season promised to be another season filled with outstanding on-field performances, however, the Curve weren't able to take the field in the midst of the COVID-19 Pandemic.

Miguel Perez was named the 12th manager of the Altoona Curve on February 17, 2021 after Dave Turgeon was tabbed to lead the team for the canceled 2020 season. Perez was the first former Curve player to be named Manager of the team after suiting up in Altoona in 2008, 2009, 2012 and 2013; totaling 92 games. Perez also played in the Eastern League for the Akron Aeros (2010) and Harrisburg Senators (2011).

The Curve finally returned to PNG Field on May 4, 2021 when top Pirates pitching prospect Roansy Contreras, acquired from the New York Yankees in a five-player deal that sent former Curve pitcher Jamison Taillon to New York, delivered a blazing fastball for a strike to Bowie's Terrin Vavra. It ended a string of 610 days without Curve Baseball and 614 at PNG Field.



Roansy Contreras struck out 11 batters in his Pirates organizational debut on May 4, 2021 against Bowie



The Curve began the season with eight of Pittsburgh's top-30 prospects and four members of their 40-man roster in Rodolfo Castro, Roansy Contreras, Oneil Cruz and Max Kranick. Castro made his major league debut in April before joining Altoona for Opening Day and each player would end up suiting up for the Pirates before the 2021 campaign wrapped up.

With several top prospects across the diamond, Altoona raced out to a 27-18 start and were within a half game of first place on June 25 before the injury bug caught both ace pitcher Roansy Contreras and infielder Oneil Cruz in early July. Altoona finished the season with a 58-59 record in fifth place in the Southwest Divison.



Oneil Cruz recorded 32 extra base hits in 62 games with the Curve in 2021 and later became the tallest player to start a game at SS in the Major Leagues

On the infield, Altoona began the season with a top infield prospect at each position with 3B Rodolfo Castro, SS Oneil Cruz, 2B Ji-Hwan Bae and 1B Mason Martin. Cruz, a 6'7" shortstop would go on to become the tallest player to ever start a game at shortstop in the Major Leagues when he made his debut on October 2 at PNC Field against the Cincinnati Reds. Over the final two games of the season, Cruz went 3-for-9 with a home run and three runs batted in.

Mason Martin finished fourth in the AA-NE League with 22 home runs, the most by a Curve batter since 2005 when Jose Bautista (23) and Josh Bonifay (25) were circling the bases at PNG Field. Martin recorded just the ninth 20-homer season in franchise history.

In the outfield, the Curve received steady production in right field from Cal Mitchell and in left field from Canaan Smith-Njigba before the outfield group received a pair of late-season additions, thanks in part to the Pirates' activity at the trade deadline. Jack Suwinski joined the Curve in late-July from the San Diego Padres organization in the Adam Frazier trade and Matt Fraizer, the High-A East's leading hitter, rounded out a powerful and patient group.

On the mound, Altoona saw 12 dominating starts from Roansy Contreras around a stint on the injured list. Contreras struck out ten batters in a game three times, matching Ian Snell (2004) for the most double-digit strikeout games in a season in franchise history. Contreras made his major league debut in Pittsburgh on September 29 with three scoreless innings.

Johnstown, PA native Trey McGough earned the Curve's Pitcher of the Year award pitching in the same ballpark he attended games at as a kid. McGough who regularly pitched in front of dozens of family members and friends, recorded a 3.41 ERA in 18 starts. McGough finished the season strong recording 15.2 consecutive scoreless innings across his final three starts, including seven scoreless innings in the final game of the season at PNG Field, a 5-2 Curve victory.

# Altoona

ORGANIZATION

# FRANCHISE TIMELINE

June 1997	Altoona native Bob Lozinak joins a group that is pushing for a minor league baseball franchise.		Development Contract with the Pittsburgh Pirates for an additional four years, ensuring the affiliation would
Oct. 4, 1997	With just hours to spare, the state of Pennsylvania allocates nearly \$11 million in state funds towards		become the longest the Pirates had ever had with a minor league club in franchise history.
	the building of a new ballpark that would play host to the proposed new minor league baseball team.	Sept. 18, 2010	Altoona defeats Trenton, 5-2, in Game 4 of the ELCS at Trenton's Waterfront Park to clinch the first EL championship in franchise history.
Oct. 5, 1997	The expansion committee of the National Association of Professional Baseball Leagues unanimously grants Altoona's bid for a new minor league franchise over the bid submitted by the city of Springfield, Mass.	Nov. 23, 2010	The Curve unveil a new logo set that pays tribute to the engineers and railroad heritage that helped build the city of Altoona.
March 7, 1998	Groundbreaking ceremonies take place at the future site of Blair County Ballpark.	Jan. 31, 2012	The Altoona Curve and Peoples Natural Gas forge an agreement to rename Blair County Ballpark, which was the standing name on the facility for the first 13
April 27, 1998	Altoona is officially granted an expansion franchise by the Eastern League.		seasons, Peoples Natural Gas Field.
July 2, 1998	"Curve" is selected as the new franchise's nickname.	Oct. 4, 2012	The Curve receive Minor League Baseball's Golden Bobblehead Award for Best Charity Promotion or Event for their season-long community effort,
Sept. 15, 1998	The Curve announce a four-year player development contract with the Pirates.	March 20, 2012	"Curve, PA Blue Out Saturdays."
April 10, 1999	After a rainout the day before, the first game in Curve franchise history is played as part of a doubleheader in Reading-the Curve lose 6-2 in game one but bounce back for a 6-4 win in game two of the twinbill.	March 30, 2013	A franchise-record 10,116 fans flock to Peoples Natural Gas Field to watch the second-ever Pirates-Curve Exhibition Game, which the Curve won, 8-6. Prior to the game, the Curve extended their Player Development Contract with the Pirates through the 2018 season.
April 15, 1999	The Curve's home opener is played before 6,171 fans at Blair County Ballpark, a 6-1 win over Bowie.	July 15-16, 2014	The Curve host the Eastern League All-Star Game for the second time in franchise history.
Nov. 1, 1999	With Sal Baglieri being elevated to the role of Senior Advisor, Jeff Parker is hired as the Curve's second general manager.	Sept. 2015	The Curve cap their highest-attended season since 2008 by earning the Eastern League's nomination for the John H. Johnson President's Award and return to the E.L. playoffs for the first time since 2010.
May 15, 2000	The Curve host an exhibition game against the Pittsburgh Pirates in front of a crowd of 7,346 at Blair County Ballpark.	Oct. 7, 2016	Derek Martin is named the fifth general manager in franchise history. During his first months on the job, the stadium sees the reconstruction of its box office and new LED field lights installed.
Oct. 17, 2001	Curve majority owner Bob Lozinak announces that the franchise will be sold to a new group headed by Pittsburgh sports attorney Chuck Greenberg. Later, Greenberg would welcome Pittsburgh sports	Sept. 14, 2017	The Curve beat the Trenton Thunder, 4-2, to solidify their second Eastern League Championship.
	stars Jerome Bettis and Mario Lemieux into the new ownership group.	Spring 2018	Peoples Natural Gas Field sees fresh upgrades with the installation of a new playing surface and a state-
April 3, 2002	Less than 48 hours before the start of the 2002 season, the ownership transfer officially takes place. Todd Parnell is officially named the club's third general manager.	March 17, 2018	of-the-art video board. The Pirates and Curve announce a four-year extension to their Player Development Contract through 2022 during the abarenisation circ corrector. for the 2017
Aug. 8, 2002	The Curve franchise is featured in a full-page feature story in the sports section of USA Today. The article titled "Curve Shape a Region's Heart" documents the gameday happenings at Blair County Ballpark.	Sept. 12, 2018	during the championship ring ceremony for the 2017 Curve at LECOM Park in Bradenton prior to the Pirates' spring training game.
Jan. 2003	Construction begins on a nearly \$1 million privately	Sept. 12, 2010	For the first time in their 20-year affiliation, the Pirates starting lineup is made entirely of former Curve players.
	financed addition to BCB. The project yielded a left- field Picnic Pavilion, Party Deck and outfield bleacher seating section in time for the 2003 season.	Jan. 22, 2019	The Curve roll out an alternate identity for 2019, complete with a new nickname, colors and uniforms, as the Allenand Market and Complete with a new fickname.
July 4, 2004	The Curve welcome U.S. Vice President Dick Cheney for the Fourth of July game against Harrisburg. Cheney tossed out the first pitch and watched the first half of the game with his wife and granddaughter.		the Allegheny Yinzers. The black-and-yellow threads are worn for seven games to celebrate the people of Western and Central Pennsylvania while bringing several Pittsburgh-themed promotions to Altoona.
Dec. 2004	After setting a fifth-straight attendance record, the Curve are awarded the Larry MacPhail Trophy for promotional excellence in Minor League Baseball.	Dec. 8, 2019	Curve owner Bob Lozinak is honored as the King of Baseball at the 2019 Winter Meetings in San Diego. The award recognizes a veteran of professional baseball for longtime dedication and service as one of the game's highest individual honors.
July 12, 2006	The Curve host the 2006 E.L. All-Star Game in front of a then-record 9,308 fans.	March 12, 2020	Minor League Baseball announces the delay of the
Dec. 2006	The Curve are awarded Minor League Baseball's highest honor, the John H. Johnson President's Trophy,		2020 season shortly after MLB did the same due to the COVID-19 pandemic.
	signifying the top franchise among all clubs across the U.S. and Canada. The club is also presented with the Baseball America Bob Freitas Award as the top Double-A franchise in the minors.	June 25, 2020	The Pirates and Curve announce PNG Field as the Alternate Training Site for the Pirates during the 2020 season. Minor League Baseball would announce the cancellation of the 2020 season just five days later.
June 17, 2008	Jimmy Carter, the 39th President of the United States, attends a Curve game while on a fishing trip to Spruce Creek in nearby Huntingdon.	December 9, 2020	The Pirates and Curve announce agreement on a new ten-year Player Development License for Pirates Double-A players to continue play at PNG Field
Dec. 1, 2008	Chuck Greenberg announces his group is selling the Curve back to original owner Bob Lozinak.	May 4, 2021	The Curve take the field for the first time in 614 days at PNG Field. Roansy Contreras struck out 11 in his organizational debut, a 2-1 loss to Bowie.
Dec. 5, 2008	The original Voice of the Altoona Curve from 1999-2004, Rob Egan, is named the fourth general manager in Curve history.	October 6, 2021	Nate Bowen is named the sixth general manager in franchise history. Bowen spent nine seasons with the organization rising to the role of Assistant General
Dec. 30, 2008	Minor League Baseball approves the sale of the Altoona Curve. Bob Lozinak and his family again own their hometown team.	Winter 2021	Manager in the fall of 2018. PNG Field undergoes several renovations and upgrades
May 23, 2009	The Altoona Curve extend their current Player		including a new padded outfield wall, updated player- related spaces and a new right field videoboard.

### **OWNERSHIP**

### **BOB & JOAN LOZINAK • MANAGING MEMBERS**

Bob and Joan Lozinak, both Altoona natives who always had dreams of bringing professional baseball to their hometown, were finally able to realize that dream in 1999. The original owners of the franchise from 1999-2001, Bob and Joan along with their three sons, Mike, David and Steve, reacquired their hometown team on December 30, 2008.

The Lozinaks had visions of bringing professional baseball to Altoona in the late 1970s, but public opposition thwarted the idea. They then proceeded to buy the Triple-A Albuquerque Dukes from former Los Angeles Dodgers owner Peter O'Malley and over the next 20 years (1979-2000), the Dukes captured six Pacific Coast League titles and numerous awards for club operations. Lozinak is among only a handful of minor league baseball owners to have been awarded the prestigious John H. Johnson Trophy Bob and Joan Lozinak on Opening Night 2009, their first game

twice. The Johnson Trophy is awarded annually to the top franchise in Minor League Baseball in the U.S. and Canada.



back as owners of the team since 2001

The Dukes were presented the honor in both 1984 and 1991. Additionally, Albuquerque also captured the Larry McPhail Trophy for the country's top promotional effort in 1987.

Lozinak sold the Dukes in 2000 so he could focus his efforts on his new franchise, the Altoona Curve.

After selling the Curve in 2002, the family purchased the West Tenn Diamond Jaxx and enjoyed Double-A affiliations in the Southern League with both the Chicago Cubs and the Seattle Mariners before the team was sold in the early months of the 2008 season.

Bob was born in Altoona on June 4, 1937. His college education was halted by five years of service in the Army during the 1960s. Lozinak completed Officer Candidate's School in Lawton, Okla. and was honorably discharged as a 1st Lieutenant. Upon his departure from the Army, Lozinak returned to finish his education at St. Francis College in Loretto, Pa. and graduated with a bachelor's degree in history.

After college, Bob and Joan became McDonald's franchisees in 1969 and their role as an owner-operator continues with stores in Hartford County, Maryland.

Since the purchase of their first McDonald's franchise, Joan has been actively involved in many phases of the operation of the restaurant, whether it means balancing the restaurant budget or appearing at numerous functions within the community.

Joan, a graduate of Altoona Catholic High School, currently serves on the Board of Trustees for Bishop Guilfoyle Catholic High School in Altoona. She is actively involved in long-term planning, policy development, financing, capital improvements, public relations and marketing, development and alumni relations and budgetary management.

Joan has always been actively involved in the Catholic church serving as either a Eucharistic Minister or singing in the choir.

Bob and Joan Lozinak were inducted to the Blair County Sports Hall of Fame on April 23, 2016.

After Bob's 40th season in baseball in 2019, Minor League Baseball honored the Curve owner with one of the industry's highest individual awards and crowned Lozinak the King of Baseball for his lifetime of dedication and service to the game. He received the award on December 8, 2019 at the Winter Meetings in San Diego.

The couple can often be found somewhere inside Peoples Natural Gas Field on game days enjoying Curve baseball with fellow fans and enjoying the fun, affordable family atmosphere they always dreamed of providing through the game of baseball in their hometown.



Lozinak (left) poses for a photo with Pat McKernan on April 15, 1999 on the night of the Curve's first-ever home game. McKernan was Lozinak's general manager of the Albuqueraue Dukes from 1979-99. The duo won the John H. Johnson President's Award together twice (1984 and 1999).



# **EXECUTIVES**

### DAVID LOZINAK • CHIEF OPERATING OFFICER

David enters his 13th year as the Chief Operating Officer of the Altoona Curve. His day-to-day responsibilities are to oversee the entire operation of the franchise.

Prior to his family reacquiring the team in December 2008, Lozinak held the same position with the West Tenn Diamond Jaxx of the Southern League from 2002 through 2007.

Lozinak also spent three years working in the Accounting and Concessions departments for the Albuquerque Dukes, a team that his family owned and operated from 1979-2000.

David is a 1987 graduate of Widener University with a degree in Business Administration. He resides in Hollidaysburg with his wife, Aimee. His son, Chaston, is married to Cassandra and resides in Albuquerque with their four children: Leia, Lincoln, Levi and Logan. His daughter, Katie, resides in Tyler, Texas with her husband, Jeremy Kennedy. His son, Will, is a junior at Morehead State University in Kentucky and is a pitcher on the baseball team.

#### NATE BOWEN · GENERAL MANAGER

On October 6, 2021, Nate Bowen was named the sixth general manager in franchise history. Bowen enters his tenth season as a member of the front office staff in Altoona, joining the club as the Communications and Broadcasting Assistant in 2013 before rising through the ticket sales department until he was named Assistant General Manager in the fall of 2018.



"Nate has been an integral part of our team here for a long time. He has helped our organization in countless ways throughout his career, and we all think that he is ready for this next challenge," said Curve Chief Operating Officer, David Lozinak at the time of the hire. "Nate has extensive experience in all aspects of our operation, so he's just not a pretty voice that most people have heard on the

radio; he's an extremely intelligent individual that is well-versed in minor league baseball. He is a natural successor to Derek since Nate has been his right-hand man for the past 3 ½ years, and we expect him to excel with Derek's help along the way."

Bowen served parts of five seasons in the Curve broadcast booth that included the 2017 Eastern League Championship clincher, the 2014 Eastern League All-Star Game as well as the Pirates vs. Altoona Curve exhibition game at PNG Field in 2013. He has also held broadcasting and media relations roles with the Northwest Arkansas Naturals (AA - Texas League), Durham Bulls (AAA - International League), and the Princeton Rays (Rookie - Appalachian League). He began his broadcasting career at Baldwin-Wallace University in 2005 and served as the broadcaster for the Division III school's football, basketball, and baseball teams through the 2009 season. In addition to being a play-by-play broadcaster, he co-founded The Morning Buzz, a daily morning show on the campus radio station WBWC 88.3 FM the Sting. Following graduation, Bowen served as the lead broadcaster for AM 1330 WELW in the Cleveland, Ohio area for local high school and college sports.

An active member of the community, Bowen serves on the board of directors for Family Services Inc., is a board member of the Hollidaysburg Lions Club and is a member of the Blair County Chamber of Commerce's Small Business and Public Policy Committees.

Bowen resides in Hollidaysburg with his fiancé, Jess. During the offseason he serves as a play-by-play voice for several Altoona area high schools on Talk Radio 98.5 WRTA and enjoys rooting for Buffalo and Ohio sports teams, traveling, and running.

A native of Fremont, Ohio, Bowen enjoys rooting for Buffalo and Ohio sports teams, traveling, and running. He earned a bachelor's degree in Broadcasting/Mass Communications/Public Relations from Baldwin-Wallace University in 2009.

### **CURVE GENERAL MANAGERS (6)**

Sal Baglieri	
Jeff Parker	2000-2001
Todd Parnell	2002-2008

Rob Egan	
Derek Martin	2017-2021
Nate Bowen	2021 - Present

Listed by seasons as general manager

### WHAT'S IN A NAME?

The name "Curve" was officially chosen as the team nickname on July 2, 1998. The name was selected by fans in a name the team contest. Other finalists included "Fish", "Ridge Runners" and "Lake Monsters." Curve was selected for two reasons: one for the baseball connotation but also as a tribute to the historic Horseshoe Curve, located just outside the city of Altoona. The landmark Horseshoe Curve was built in the 1850s as a means to make it easier for incoming trains to navigate through the Allegheny Mountains. The first train went around "the Curve" in 1854.

# **FRONT OFFICE**



Peoples Natural Gas Field 1000 Park Avenue, Altoona, PA 16602 Phone: 814.943.5400 or 877.99.CURVE Fax: 814.943.9050 or 814.942.9132 www.altoonacurve.com frontoffice@altoonacurve.com facebook.com/AltoonaCurveBaseball Twitter: @AltoonaCurve Instagram: @altoonacurve



### FRONT OFFICE

Managing Members	Bob & Joan Lozinak
Chief Operating Officer	David Lozinak
Chief Financial Officer	Mike Lozinak
Senior Advisor	Sal Baglieri, Derek Martin
General Manager	Nathan Bowen
Director of Finance	Mary Lamb
Administrative Assistant	Michelle Anna
Director of Ticketing	Ed Moffett
Director of Corporate Partnerships	Jess Knott
Director of Communications & Broadcasting	
Communications & Broadcasting Assistant	Preston Shoemaker
Director of Community Relations & Social Media Manager	Annie Choinière
Director of Marketing, Promotions & Special Events	Mike Kessling
Director of Creative Services	
Assistant Director of Creative Services	
Mascot Coordinator & Graphic Design Assistant	
Director of Merchandise	
Director of Concessions	Glenn McComas
Concessions Assistant Manager	Ryan Long
Director of Ballpark Operations	Doug Mattern
Operations Assistant	
Head Groundskeeper	Matt Clark
Assistant Groundskeeper	
Box Office Manager	Austin Finochio
Ticket Account Manager	Rebekah Grainer
Ticket Account Manager	Reagan McKeon

### **COACHING STAFF**

Manager	Kieran Mattison (1st season)
Pitching Coach	Drew Benes (2nd season)
Hitting Coach	Jon Nunnelly (2nd season)
Integrated Baseball Performance Coach	
Development Coach	
Athletic Trainer	Victor Silva (1st season)
Strength & Conditioning Coach	


### **TEAM PERSONNEL**

Team Physician	Dr. Joshua Port
Head of Security	
Head Usher	Joe Bettwy
Public Address Announcer	
Official Scorers	Ted Beam, Dick Wagner
Home Clubhouse Manager	Kenny Berdejo
Visiting Clubhouse Manager	Todd Parker

### **TEAM INFORMATION**

Year Established	
Ballpark (Seating Capacity)	Peoples Natural Gas Field (7.210)
Major League Affiliation	
Team Colors	<b>S N N</b>

# **UNIFORM GUIDE**



### LONGEST CURVE HIT STREAKS

GAMES	PLAYER	YEAR (DATES)	AVERAGE DURING
24	Austin Meadows*	2016 (5/23-pres.)	.404 (38-94)
21	Kevin Sefcik	2002 (7/3-7/25)	.405 (32-79)
19	Willy Garcia*	2015 (5/25-pres.)	.370 (30-81)
19	Alex Presley	2010 (4/11-5/5)	.392 (29-74)
18	Nate McLouth	2004 (5/25-6/12)	.370 (27-73)
18	Adam Hyzdu	1999 (7/22-8/7)	.397 (29-73)
17	Kevin Newman	2016 (6/21-7/9)	.418 (26-70)
16	Gorkys Hernandez	2010 (6/27-7/17)	.403 (29-72)
16	Starling Marte	2011 (8/19-9/3)	.394 (28-71)
16	Ke'Bryan Hayes	2018 (7/29-8/15)	.317 (20-63)

ltoona

### **UNIFORM HISTORY**



Cunve



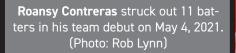
ORGANIZATION

# **CURVE LOGO HISTORY**




### **BIG COUNTRY'S BIG MONTH**

In August 2004, Curve first baseman Brad Eldred went on a tear unlike any other in team history. For the month, he exploded for 14 home runs and 50 RBIs in 27 games while batting .340. Both totals are single-month club records. His 50 RBIs are believed to a minor league record and were just three short of Major League Baseball's record for most RBIs in a month (53 by Hack Wilson in 1930 and Joe DiMaggio in 1939). Over the course of the month, Eldred clubbed two grand slams and had 10 games of three RBIs or more, including two six-RBI performances. He was Eastern League Player of the Month and he went on to earn Pirates Minor League Player of the Year with 38 total home runs, 137 RBIs, 38 doubles and batted .301 with A-Adv. Lynchburg and Altoona.



2022 ALTOONA CURVE



	MATTISON MANAGERIAL RECORD												
Year	Team (League/Affiliation)	Record	Pct.	Finish	Playoffs								
2017	DSL Pirates (Rk/PIT)	36-34	.514	5th									
2018	West Virginia (A-/PIT)	32-44	.421	T-5th									
2019	Bristol (Rk/PIT)	34-33	.507	2nd	1-2								
2021	Greensboro (High-A East/PIT)	74-46	.617	2nd	2-3								
Totals	4 Seasons	176-157	.529		3-5								

	CURVE ALL-TIME MANAGERS LIST (13)													
Manager	Years	Record	Win %	Manager	Years	Record	Win %							
Marty Brown	1999-2000	137-145	.486	Carlos Garcia	2013-14	124-160	.437							
Dale Sveum	2001-03	213-211	.502	Tom Prince	2015	74-68	.521							
Tony Beasley	2004-05	161-122	.569	Joey Cora	2016	76-64	.543							
Tim Leiper	2006-08	213-209	.505	Michael Ryan	2017-19	221-197	.529							
Matt Walbeck	2009-10	144-140	.507	Dave Turgeon	2020									
P.J. Forbes	2011-12	136-147	.481	Miguel Perez	2021	58-59	.496							
				Kieran Mattison	2022									

### **COACHING STAFF**





**BIRTHDAY: NOVEMBER 4. 1988** AGE: 33 **BIRTHPLACE:** EVANSVILLE. IN **RESIDES:** 

#### DREW BENES • PITCHING COACH

SEASONS IN ALTOONA: SECOND SEASON **COACHING EXPERIENCE:** SIXTH SEASON **APPOINTED TO ALTOONA: FEBRUARY 21, 2021** 

PLAYING EXPERIENCE: FOUR SEASONS (MiLB/IND)

#### **POSITIONS PLAYED:** RHP

Drew Benes enters his sixth season as a coach in the Pirates Organization and second with the Curve. Benes led the Altoona pitching staff to a successful campaign in 2021 that saw several pitchers earn promotions to Triple-A Indianapolis and to Pittsburgh including top prospects Roansy Contreras and Max Kranick. Benes aided Trey McGough to a career-best campign that led the Johnstown, PA native to earn the 2021 Altoona Curve Pitcher of the Year award.

BRADENTON. FL.

Born in Evansville, IN, Drew is the son of former major league pitcher Andy Benes and the nephew of former big leaguer Alan Benes and minor leaguer Adam Benes. Drew was selected as a third baseman by the Cincinnati Reds in the 47th round of the 2007 draft, but did not sign, and converted to the mound when he joined Arkansas State University to play college baseball. Benes was selected by the St. Louis Cardinals in the 35th round of the 2010 draft and spent three seasons as a Cardinal minor leaguer accumulating a 9-11 record with a 4.57 ERA in 66 appearances on the mound. Benes spent the 2013 season in Spring Training with the Texas Ranger's before joining the River City Rascals of the Independent Frontier League where he made seven starts and went 2-2 with a 6.46 ERA.



Benes began his coaching career on the amateur level running the Rawlings St. Louis Prospects Baseball Club in 2015 and 2016. The club is a high school and youth baseball organization that focuses on the development of young athletes and provides training and exposure for them to meet their goals. Benes joined the Pirates in 2017 as the Pitching Coach for the West Virginia Power, spent 2018 as a Pitching Coach with the GCL Pirates and the 2019 campaign as the Pitching Coach for the Bradenton Marauders.

Benes resides in Bradenton, FL with his wife Taylor and their three children, Andrew, Brooklyn and Addison.

AGE:

50



JON NUNNALLY • HITTING COACH SEASONS IN ALTOONA: SECOND SEASON **COACHING EXPERIENCE:** 15<sup>TH</sup> SEASON **APPOINTED TO ALTOONA: JANUARY 12, 2022** 

**PLAYING EXPERIENCE:** EIGHT SEASONS (MLB) 14 SEASONS OVERALL POSITIONS PLAYED: INF/OF



Hitting Coach Jon Nunnally returns for a second stint in Altoona after spending the 2021 season in the same role at Triple-A Indianapolis. 2022 will be his fourth season as a coach in the Pirates minor league system, including a season as the Hitting Coach in Altoona in 2019, and 15th overall.

Prior to joining the Pirates organization, Nunnally served as the Minor League Outfield and Baserunning Coordinator for the Los Angeles Angels for two seasons.

Nunnally has major league experience both as a player and a coach. During the 2010-11 seasons, Nunnally was the Cleveland Indians' hitting coach under then-manager Manny Acta. As a player, he was an outfielder that spent parts of six seasons in the big leagues from 1995-2000.

His coaching career began in 2007 as the hitting coach for the Class-A-Adv. Kinston Indians. He moved up to Triple-A Columbus in 2009 before reaching the MLB staff the next season. Nunnally

has also been a minor league hitting coach for the Toronto Blue Jays with the Double-A New Hampshire Fister Cats (2012 and 2014) and Triple-A Buffalo Bisons (2013). He also spent two seasons in the Boston Red Sox system as a hitting coach with the Salem Red Sox (2015) and Portland Sea Dogs (2016).

Nunnally was drafted by the Cleveland Indians in the third round of the 1992 draft out of Miami-Dade College and played the first three seasons of his 15-year playing career in the Tribe's system. The Kansas City Royals chose Nunnally in the Rule 5 Draft after the 1994 season and he made his MLB debut with the Royals on April 26, 1995. He hit .244 with 14 homers during his rookie season in '95. He was traded to the Cincinnati Reds on July 15, 1997 and hit .318 with 13 homers over the final 65 games of the year. Nunnally played one more year in Cincinnati before spening single campaigns with the Red Sox and Mets. In 364 career MLB games, the left-handed hitter batted .246 with 42 homers and 125 RBIs.

Nunnally played for the Pirates' Triple-A affiliate, the Indianapolis Indians, during his last year of affiliated experience in 2005. He also played in the Milwaukee Brewers and St. Louis Cardinals organizations before joining the Pirates. He played one season in Japan (2000) and concluded his playing career in 2006 after a stint in the Mexican League.

Nunnally resides in Ringgold, Va. with his wife, Tammy. He has three children: daughters Kristen (30) and Josie (20) and son Jonathan Jr. (26).



# **COACHING STAFF**

#### BLAKE BUTLER • INTEGRATED BASEBALL PERFORMANCE COACH

BIRTHDAY: OCTOBER 29, 1993 AGE: 28 (TURNS 29 ON 0CT. 29) BIRTHPLACE: GREENSBORO, NC RESIDES: GREENSBORO, NC SEASONS IN ALTOONA: FIRST SEASON COACHING EXPERIENCE: SECOND SEASON APPOINTED TO ALTOONA: JANUARY 12, 2022

PLAYING EXPERIENCE: THREE SEASONS (MiLB) POSITIONS PLAYED: INF/OF/RHP



#### Integrated Baseball Performance Coach **Blake Butler** enters his second season coaching with the Pirates after serving as the Development Coach for High-A Greensboro in 2021. Butler's role will aid players digest analytical information and decision-making on the field.

Prior to joining the organization, Butler served as a coaching assistant at Davidson College after stints as an assistant coach at the College of Charleston and Francis Marion University.

A 15th-round selection by the Cincinnati Reds in the 2015 First-Year Player Draft, Butler spent three seasons in the Reds system before beginning his career as a coach. Butler began his professional career on the diamond in the Arizona Complex League batting .309 in 45 games and played five games with the Billings Mustangs in the Pioneer League. The 2016 and '17 seasons saw Butler fill a super utility role for the High-A Daytona Tortugas

Butler hails from Greensboro, North Carolina and played three seasons at the College of Charleston from 2013-15.



BIRTHDAY: MAY 4, 1978 AGE: 43 (TURNS 44 ON MAY 4) BIRTHPLACE: MAYAGUEZ, PR RESIDES: MAYAGUEZ, PR

SEASONS IN ALTOONA: SECOND SEASON COACHING EXPERIENCE: NINTH SEASON APPOINTED TO ALTOONA: JANUARY 12, 2022

STEPHEN MORALES • DEVELOPMENT COACH

PLAYING EXPERIENCE: 15 SEASONS (MiLB/IND) POSITIONS PLAYED: C/1B/RHP



Development Coach **Stephen Morales** returns to Altoona for a second season after serving as the team's Third Base and Catching Coach in 2018.

Since his time in Altoona, Morales has spent two seasons managing in the Pirates minor league system leading the DSL Pirates to a 34-36 record in 2019 and the FCL Pirates to a 19-23 mark in 2021.

A former minor league catcher, who hails from Mayaguez, Puerto Rico, Morales was selected in the 23rd round of the 1996 First-Year Player Draft by the Florida Marlins and spent seven seasons in their system: reaching Triple-A Calgary in 2001. He went on to play nine seasons of professional baseball with appearances in the Chicago White Sox, San Diego Padres organization and in the independent ranks.

Prior to joining the Pirates organization, Morales spent five seasons as a coach with Indios de Mayagüez of the Liga de Béisbol Profesional Roberto Clemente (Roberto Clemente Professional Baseball League) in Puerto Rico, working mostly with catchers, including major leaguers Martin Maldonado, Roberto Perez, Christian Vasquez, Rafael Lopez and Rene Rivera. Morales also worked with youth players ages 14-17 in Puerto Rico through an MLB development program.

### **UNI-CYCLE**

Andrew Lambo pedaled his way into the Curve record books on April 9, 2013 when he completed the first and only cycle in franchise history. On a Tuesday night in Akron, Lambo collected a single, double, triple and home run in order for a "natural cycle" by the fifth inning. He connected on an RBI single in the first, doubled in the third, tripled home another run in the fourth and led off the fifth inning with a solo homer.

### **COACHING STAFF**



#### VICTOR SILVA • ATHLETIC TRAINER



BIRTHDAY: NOVEMBER 21, 1990 AGE: 31 BIRTHPLACE: LAWRENCE, MA RESIDES: DRACUT, MA SEASONS IN ALTOONA: FIRST SEASON COACHING EXPERIENCE: FOURTH SEASON APPOINTED TO ALTOONA: JANUARY 12, 2022

Victor Silva joins the Curve in his sixth season as a member of the Pirates organization. Silva spent the 2021 season as the Athletic Trainer with High-A Greensboro and spent the 2020 season as a COVID-19 screener in Pittsburgh. He previously spent two seasons with the DSL Pirates in 2018 and 2019.

In addition to his work with the Pirates, Silva gained extensive experience practicing Sports Medicine in the collegiate ranks with St. Bonaventure (2017-19), and Binghamton (NY) University (2016-17). Born in Lawrence, Massachusetts, Silva earned his Bachelor of Science degree in Movement Science with a concentration in Athletic Training from West Field State University in May of 2013 and his Master of Science Degree in Athletic Training from Texas State University.



Henry Torres joins the Curve in his second season as a member of the Pittsburgh Pirates organization. Torres served as the Strength and Coditioning Coach with High-A Greensboro in 2021 under Manager Kieran Mattison. Pirates Player Development named the Greensboro coaching staff their "Staff-of-the-Year" as part of their end-of-season awards.

Torres joined the organization after seven seasons as a Strength and Coditioning Coach in the Oakland Athletics organization. During his tenure with the A's he spent one season at each level of their organization rising to Triple-A Nashville in 2017 and spending three seasons at their Triple-A affiliate. In his season at Double-A Mildand in 2016, Torres served on the Coaching Staff for the Texas League All-Star Game. During the 2017 campaign, Torres gained additional experience with the Athletics Major League staff. Prior to joining the Athletics, Torres spent the 2013 season as the Strength and Conditioning Coach with the Idaho Falls Chukars (Rookie, Kansas City).

A native of Houston, Texas, Torres earned his Bachelor's degree in Kinesiology and Exercise Science from UT-San Antonio in 2012.

### **PITTSBURGH PIRATES MINOR LEAGUE CHAMPIONSHIPS**

YEAR	TEAM	CLASS	LEAGUE	YEAR	TEAM	CLAS	S LEAGUE
	Wichita Aviators	Α	Western League	1961		A	South Atlantic League
1932	Tulsa Oilers	Α	Western League		Hobbs Pirates	D	Sophomore League
1936	Scranton Miners	A	New York-Penn League	1962	Kinston Eagles	В	Carolina League
	Jeannette Jays	D	Pennsylvania State Association	1965	Salem Rebels	Rk.	Appalachian League
1937	Savannah Indians	В	South Atlantic League	1969	York Pirates	AA	Eastern League
1938	Portsmouth Pirates	С	Middle Atlantic League	1970	Waterbury Pirates	AA	Eastern League
	Carthage Pirates	D	Arkansas-Missouri League	1972	Salem Pirates	A	Carolina League
1939	Carthage Pirates	D	Arkansas-Missouri League		Niagara Falls Pirates	A-	New York-Penn League
1940	Ft. Lauderdale Tarpons	D	Florida East Coast League	1974	Thetford Mines Pirates	AA	Eastern League
1941	Harrisburg Senators	В	Interstate League		Salem Pirates	A	Carolina League
1945	Albany Senators	A	Eastern League	1982	Alexandria Dukes	A	Carolina League
1946	Anniston Rams	В	Southeast League	1987	Harrisburg Senators	AA	Eastern League
	Tallassee Indians	D	Georgia-Alabama League		Salem Buccaneers	A	Carolina League
1948	Santa Rosa Pirates	D	Far West League	1990	DSL Pirates	F-Rk.	Dominican Summer League
1949	Indianapolis Indians	AAA	American Association	1995	Carolina Mudcats	AA	Southern League
	Waco Pirates	В	Big State League		Augusta GreenJackets	A	South Atlantic League
	Davenport Pirates	В	Illinois-Indiana-Iowa League	1997	Lynchburg Hillcats	A+	Carolina League
1950	Modesto Reds	С	California League	2001	Williamsport Crosscutters	A-	New York-Penn League
	Hutchinson Elks	С	Western Association	2002	Lynchburg Hillcats	A+	Carolina League
	Tallahassee Pirates	D	Georgia-Florida League			A	South Atlantic League
	Mayfield Clothiers	D	Kentucky-Illinois-Tennessee League	2003	Williamsport Crosscutters		New York-Penn League
	Denver Bears	A	Western League			F-Rk.	Dominican Summer League
	Hutchinson Elks	С	Western Association			A	South Atlantic League
1954	Waco Pirates	В	Big State League			F-Rk.	Venezuelan Summer League
	Brunswick Pirates	D	Georgia-Florida League	2009		A+	Carolina League
1955	Brunswick Pirates	D	Georgia-Florida League	2010			Eastern League
1956	Lincoln Chiefs	A	Western League			F-Rk.	Venezuelan Summer League
1957	Lincoln Chiefs	A	Western League	2012			Gulf Coast League
	Douglas Copper Kings	С	Arizona-Mexico League				Dominican Summer League
1959	Salt Lake City Bees		Pacific Coast League		West Virginia Black Bears	A-	New York-Penn League
	Columbus/Gastonia Pirat	es A	South Atlantic League			A+	Florida State League
	Wilson Tobs	В	Carolina League				Eastern League
	Savannah Pirates	A	South Atlantic League	2021	Bradenton Marauders	A	Low-A Southeast League
1960	Hobbs Pirates	D	Sophomore League				



### ANDRES ALVAREZ • INFIELDER



HEIGHT/WEIGHT: 5-10/175 BIRTHPLACE: Chula Vista, California BORN: March 29, 1997 ACQUIRED: 22nd Round (2019)

#### PERSONAL

BATS/THROWS: Right/Right **RESIDES:** San Diego, California AGE: 25 SCHOOL: Washington State

#### CAREER HIGHS

HITS: 4 - 7/1/21 (GBO @ BG) RUNS: 3 - 8/24/19 (GCL PIR @ GCL BAL) HOME RUNS: 1, 7x, last - 9/7/21 (GBO @ JS)

CAREER HIGHLIGHTS

RBI: 3, 2x, last - 9/7/21 (GB0 @ JS) STOLEN BASES: 2, 2x, last - 7/15/21 (GBO @ ROM) HITTING STREAK: 11 games - 8/15 - 9/9/21

CAREER TRANSACTIONS: Drafted by the Pittsburgh Pirates in the 22nd round (664th overall) of the 2019 First-Year Player Draft out of Washington State University ... Signed on June 13, 2019

CURVE CUTS: Attended San Ysidro HS in San Diego ... Cousin Andres Enriques played baseball at San Diego State from 2009-13... Has two younger sisters, Ivanna and Miranda... Appeared for the Mexican National Team in the 2007 Pan-American Games in Venezuela... Earned his bachelor's degree in Social Sciences in 2019 ...

2021: Began the season on the 7-Day IL with Greensboro before being transferred to Extended Spring Training... Saw his first game action with the Grasshoppers in July, going 4-for-5 with 2 RBI in his season debut at Bowling Green... Batted .209 with one home run in his first 50 plate appearances of the season... Batted .333 with a .951 OPS in the month of August, including a 1.137 OPS in home games at First National Bank Field .... Picked up four multi-hit games in 12 appearances during the month of August... Had an 11-game hit streak from August 15-September 9 in which he batted .404 with six doubles and four home runs and drove in 10.... Finished the regular season batting .281 in 14 September games with four home runs and four doubles... Also made three appearances in mop-up duty on the mound allowing nine runs in 3.1 innings pitched (18.90 ERA)... Batted .278 (5-for-18) with one home run and two runs batted in in the High-A East Championship series against Bowling Green...

ter the season, played 11 games with Carolina in the Puerto Rican Winter League where he batted .231 with one triple.... Was teammates with several Pirates minor leaguers with Gigantes de Carolina, including OF Bligh Madris, INF Ethan Paul, RHP Oliver Garcia and LHP Oddy Nunez...

2020: Did not play as a result of COVID-19 pandemic...

2019: Split the season between the GCL and High-A Greensboro, batting .226 in 43 total games... Joined the GCL Pirates after and made 38 appearances against much younger competition... Started games at 3B, SS and 2B... Filled in for five games late in the season with High-A Greensboro where he went 2-for-14 with two walks and four strikeouts...

COLLEGE: Two-time All-Pac-12 Conference selection, played 156 career games for the Cougars, starting each game at shortstop... Batted .286 with 42 doubles, two home runs and stole 16 bases in his career... As a Senior finished third in the Pac-12 with 131 assists and turned 24 double plays, also led the league with 16 sacrifice bunts... Batted .289 as a Senior with a team-best 13 doubles... Played one season with Trinidad State Junior College where he earned all-region first-team honors as a freshman and batted .395 with 23 doubles...

Lasi															
	CAREER STATISTICS														
YR	CLUB	AVG	G	AB	R	н	2B	3B	HR	RBI	BB	S0	SB	OBP	SLG
19	Greensboro (A+)	.143	5	14	2	2	0	0	0	0	2	4	0	.250	.143
	GCL Pirates (Rk.)	.235	38	132	15	31	5	2	1	21	15	29	3	.336	.326
	2019 Totals (A+/Rk.)	.226	43	146	17	33	5	2	1	21	17	33	3	.327	.308
21	Greensboro (A+)	.288	39	139	29	40	9	0	6	20	17	38	10	.367	.482
Mile	3 Totals (2 seasons)	.347	82	285	46	73	14	2	7	41	34	71	13	.347	.393

### MOST SINGLE-SEASON SAVES

Curve closers with ten or more saves in a single season are listed below

Matt Peterson (2007)		Montana DuRapau (2017)	14
Brandon Knight (2006)	27	Elio Serrano (2004)	14
Noah Krol (2011)	24	Kenn Kasparek (2014)	13
Matt Eckelman (2019)	23	Vic Black (2012)	12
Montana DuRapau (2016)		Jhondaniel Medina (2015)	12
Justin Kaye (2005)	22	Tony Pavlovich (2001)	12
Daniel Moskos (2010)	21	Brian Smith (2000)	12
Todd Ozias (2003)	21	Matt Duff (1999)	12
Chris Spurling (2002)	20	Matt Eckelman (2018)	
Jeff Miller (2004)		Yhonathan Barrios (2015)	10
Luis Sanz (2013)		Scott Nestor (2009)	10
Tate Scioneaux (2017)	14	Geoff Hartlieb (2018)	10

### DANIEL AMARAL • OUTFIELDER



HEIGHT/WEIGHT: 5-10/185 BIRTHPLACE: Long Beach, Calif. BORN: March 7, 1997 ACQUIRED: 14th Round (2018)

#### PERSONAL

BATS/THROWS: Right/Right RESIDES: Huntington Beach, Calif. AGE: 25 SCHOOL: University of California-Los Angeles

#### CAREER HIGHS

HITS: 3, 5x, last - 7/24/21 (ALT @ SOM) RUNS: 3, 5x, last - 7/24/21 (ALT @ SOM) HOME RUNS: 1, 13x, last - 8/18/21 (ALT vs SOM) RBI: 3, 3x, last - 8/6/19 (BRD @ CHA) STOLEN BASES: 4, 7/2/18 (WVBB @ BAT) HITTING STREAK: 11 games, 6/2-6/12/19

**CAREER HIGHLIGHTS** 

CAREER TRANSACTIONS: Drafted by the Pittsburgh Pirates in the 14th round (414th overall) of the 2018 First-Year Player Draft out of the University of California-Los Angeles (UCLA)...Signed on June 14, 2018

CURVE CUTS: Daniel James Amaral...Attended Huntington Beach (Calif.) High School, the same school as former Curve and Pirate Craig Wilson...Won state title as a senior in 2015 and was the Division I All-CIF Southern Section Player of the Year and an allstate selection...Hit .394 as a senior and .406 as a junior...Both parents, older brother and sister attended UCLA...Father, Rich, played 10 seasons in the Majors with the Mariners (1991-98) and Orioles (1999-2000) after he was a second round pick by the Cubs in 1983...Rich played three seasons in the Eastern League with Pittsfield (1986-88) while in the Cubs' system...Brother, Beau, was a seventh round pick out of UCLA by the Reds in 2012 and played in Cincinnati's system through 2017 and reached as high as Triple-A...Beau played in the Mariners system in 2018 before playing in the Mexican League in 2019...Sister, Jessica, played softball at UCLA...Signed with Pirates for \$100,000

**2021:** Spent the entire season with Altoona... Reached in his first seven plate appearances at AA (3-for-3, 4 BB)... Reached safely in seven straight games to start the year... Knocked his first homer of the year on 5/18 @ HBG to mark the 9th straight game the team hit a HR... Took an extra-base hit away from Dylan Rosa on 6/16 at Erie with a leaping catch at the wall in right-center... Smacked his third homer of the season on 7/3 at Hartford in game one of the doubleheader... Made his first professional start at 2B on 7/6 vs Akron, all prior appearances in professional and college baseball were in OF/DH... Hit the back end of back-to-back HR's with Mason Martin in the 7th inning on 7/24 at Somerset as part of a 3-for-4 day with 2 2B... Drew a career-high 3 walks after runs, one was a walk-off home run in 1995 for Seattle against the New York Yankees... Finished the season 4th on the team with 9 stolen bases...

2020: Did not play as a result of COVID-19 pandemic

**2019:** Spent the season with A-Adv. Bradenton...Made A-Adv. debut on 4/6 vs. STL and went 0-for-3...Collected multi-hit games five times in a seven-game span from 4/11-4/18 and batted .500 (12/24)...Compiled a career-best 11-game hitting streak from 6/2-6/12 as he batted .383 (18/47) with four doubles and six multi-hit games...Spent 6/19-6/26 on the 7-day injured list...Land-ed back on the injured list on 6/28...Spent two games on a minor league rehab assignment with the GCL Pirates from 7/27-7/29... Returned to the Marauders on 7/30...Batted .265 (22/83) over his last 24 games after he was activated...Swatted lone home run of the season, a solo blast, on 8/9 vs. DUN

**2018:** Played debut season with short-season West Virgina Black Bears...Led the New York-Penn League with 25 stolen bases and finished tied for third with five triples...Made professional debut on 6/16 @ MV and went 1-for-4 with a walk...Cracked first pro homer, a solo shot, on 6/22 vs. SC...Swiped a career-best four bases during a 2-for-5 night on 7/2 @ BAT...Batted .281 (26/92) over the final 34 games from 7/25-9/3...Delivered first career walk-off hit on 8/26 vs. AUB with a 10th-inning single to lift the Black Bears to a 5-4 win

**COLLEGE:** Played three seasons at UCLA and compiled a .274 career batting average with four homers, 61 RBIs, 23 doubles and three triples in 136 games...Prior to college, played summer ball in the West Coast League for the Wenatchee AppleSox and batted .231 in 23 games in 2015...Played for the Duluth Huskies of the Northwoods League in 2016 and batted .302 with 20 RBIs and six extra-base hits in 51 games...Received AlL-Pac 12 honorable mention as a sophomore in 2017 after hitting .282 in 52 games... Returned to the Northwoods League in 2017 with the Mankato MoonDogs and was named a Northwoods League AlL-Star...Hit .347 with 13 doubles, seven triples, 27 RBIs, scored 41 runs and stole 23 bases in 43 games during the summer season...As a junior in 2018, named to the Pac-12 All-Defensive Team and honorable mention...Scored 51 runs in 55 games while batting .289 and a team-best 14 steals



	of the left of the horizon														
YR	CLUB	AVG	G	AB	R	н	2B	3B	HR	RBI	BB	S0	SB	OBP	SLG
18	West Virginia (A-)	.244	58	217	32	53	5	5	5	24	23	46	25	.329	.382
19	Bradenton (A+)	.278	69	245	37	68	14	1	1	24	22	53	15	.354	.355
	GCL Pirates (Rk.)	.286	2	7	2	2	0	0	0	0	1	1	2	.444	.286
	2019 Totals (A+/Rk.)	.278	71	252	39	70	14	1	1	24	23	54	17	.357	.353
21	Altoona (AA)	.218	68	220	32	48	12	0	7	22	24	62	9	.302	.368
MiLE	3 Totals (3 seasons)	.248	197	689	103	171	31	6	13	70	70	162	51	.331	.367



# JI-HWAN BAE • INFIELDER



HEIGHT/WEIGHT: 5-10/169 BIRTHPLACE: Daegu, South Korea BORN: July 26, 1999 ACQUIRED: International Free Agent (2018)

#### PERSONAL

BATS/THROWS: Left/Right RESIDES: Daegu, South Korea AGE: 22 (Turns 23 on July 26) SCHOOL: Kyeongbuk High School

#### **CAREER HIGHS**

HITS: 4, 3x, last - 6/5/21 (ALT @ RIC) RUNS: 3, 8x, last - 8/20/21 (ALT vs SOM) HOME RUNS: 1, 8x, last 9/18/21 (ALT @ BOW) RBI: 5, 8/22/19 (GB0 @ DEL) STOLEN BASES: 2, 4x, last 8/6/21 (ALT @ AKR) HITTING STREAK: 9 games, 2x, last - 8/17-8/26/19

#### AWARDS & HONORS

South Atlantic League Player of the Week (8/25/2019) 2021 AFL Rising Stars - Peoria Javelinas

#### PROSPECT RANKINGS

2019 Baseball America No. 18/MLB.com No. 16 Pirates prospect 2019 Baseball America No. 18 South Atlantic League prospect 2020 Baseball America No. 7/MLB.com No. 11 Pirates prospect MLB.com No. 9 2B prospect

2021: Baseball America No. 9/MLB.com No. 14 Pirates prospect MLB.com No. 9 SS prospect 2022: Baseball America No. 25/MLB.com No. 17 Pirates prospect

#### CAREER HIGHLIGHTS

CAREER TRANSACTIONS: Signed by the Atlanta Braves as an international free agent on September 12, 2017...Granted free agency on November 21, 2017...Signed by the Pittsburgh Pirates as an international free agent on March 10, 2018

CURVE CUTS: Ji-Hwan Bae...Would be the first Korean-born player to suit up for the Curve...Originally signed by the Braves in 2017 for \$300,000 but the team was penalized for circumventing international signing rules from 2015-17 and were forced to forfeit all 13 international signings over that period while Bae's deal was rejected by Major League Baseball...Scanda latso stripped away the Braves' third-round pick in 2018, forced strict measures for international signing periods through 2020 and had general manager John Coppolella banned for life...Players kept their bonuses and cost the Braves \$16.48 million in losses...Pirates inked Bae for \$1,250,000...Became enamored by Major League Baseball while following Shin-Soo Choo's career...Attended Kyeongbuk High School in South Korea and batted .474 in 27 games during his final year of schooling...

**2021:** Spent the entire season with Altoona... Recorded back-to-back multihit games on 5/13 + 5/14 at Binghamton... Had a six-game on-base streak end on 5/16 at Binghamton (.272 BA/.360 0BP)... Was removed from the game after being tagged out at home plate attempting to score a second run on a wild pitch in the 7th inning on 6/3 at Richmond... Had a 9. Sgame on-base streak end on 6/8: .424 (14-for-33) .500 0BP (19-for-38) with 3 2B, 2 3B, 5 BB, 2 SB... Placed on IL with an injured left knee on 6/9 after collision with RF Cal Mitchell on 6/8 vs Akron... Began an MiLB Rehab with FCL Gold on 7/2, went 3-for-7 with 1 HR and 2 RBI... Activated from IL on 7/6... Went 2-for-4 in his return to the lineup on 7/8 vs Akron...Slammed his second career HR on 1/20 at Somerset - a go-ahead 3-run shot in the 8th inning of a 9-6 win... Had an 11-game on-base streak end on 7/30: .273/.373/.568 with 2 2B, 1 3B, 3 HR, 9 RBI, 7 BB, 23 4 SB... Batted .292/.370/.556 in 186 in July after returning from IL (21-for-72), 3 L 2, 3B, 4 HR, 11 RBI -- Recorded the highest SLG% in a month in his career... Made his first career start in the outfield on 8/1 vs Harrisburg...Knocked in the game-winning run in the 12th inning on 8/3 at Akron... Bard

provided the cushion in a 9-8 win in 10 innings... Matched his career-high with 3 walks on 9/4 at Akron... Recorded a 25-game on-base streak (8/15 - 9/16), longest of the season by a Curve batter and batted: .348/.459/.416, 3 2B, HR, 11 RBI, 17 BB, with 5-7 SB... Finished the season 5th in AA-Northeast League in SB (20), 8th in R (63), 2nd in CS (8), T-2nd in 3B (5)... Hit the first 8 home runs of his professional career after July 1... Ranked 5th among PIT MiLB with 20 SB, T-3rd in 3B (5)...

2020: Was ranked by Baseball America as the seventh-best prospect and named the "Best Hitter for Average" in the Pirates system... Was a member of the taxi squad at the Alternate Training Site in Altoona... Rated by MLB Pipeline as the "Best Runner" in the Pirates system following the season...

**2019:** Spent the season with Single-A Greensboro and won the South Atlantic League batting title with a .323 average...Finished third in the league with a .403 on-base percentage, fifth with an .833 OPS, .430 slugging percentage was 10th-best and 31 steals were tied for fourth...Led the Pirates system in batting average...31 steals were fourth-most in the system, .67 runs ranked tied for sixth, 25 doubles were tied for 10th, .403 on-base percentage ranked fifth and .833 OPS was fourth-highest...Went 4-for-21 over first five games of the season...Served a 30-game suspension for assault charges in South Korea, a violation of the MLBPA Joint Domestic Violence, Sexual Assault & Child Abuse Policy...Returned to action on 5/23 @ WVP and compiled a two-hit day...Set a career-high with four hits (4-for-5) on 5/24 @ WVP..Had two straight multi-hit games in first five games back from suspension on 5/23-5/27, going a combined 12-for-25 (.480) with three doubles...Hit safely in eight straight games from 7/5-7/16 and batted .389 (14/36)...Went on a career-best-tying nine-game hitting streak from 8/17-8/26 while hitting .500 (17/34) with five doubles...Turned in a career-best day on 8/22 @ DEL with a League-best-522 (12/23) with four extra-base hits and four multi-hit games....Recorded a triple in three of the final four games of the season between 8/28-9/1...Had 34 multi-hit games....Ranted by MLE.com as Pittsburgh's No. 10 prospect and No. 9 *Baseball America* after the season



	CAREER STATISTICS														
YR	CLUB	AVG	G	AB	R	н	2B	3B	HR	RBI	BB	S0	SB	OBP	SLG
18	GCL Pirates (Rk.)	.271	35	129	24	35	6	2	0	13	15	16	10	.362	.349
19	Greensboro (A)	.323	86	328	69	106	25	5	0	38	43	77	31	.403	.430
21	GCL Pirates (Rk.)	.429	2	7	3	3	0	0	1	2	0	0	0	.429	.857
	Altoona (AA)	.278	83	320	63	89	12	5	7	31	38	83	20	.359	.413
Milb	8 Totals (3 seasons)	.297	206	784	159	233	43	12	8	51	84	96	176	.378	.413

# **BEAR BELLOMY • PITCHER**



#### PERSONAL



HEIGHT/WEIGHT: 6-4/205 BIRTHPLACE: Charleston, West Virginia BORN: November 29, 1996 ACQUIRED: 28th Round (2019)

**RESIDES:** Scott Depot, West Virginia AGE: 25 (Turns 26 on November 29) SCHOOL: Wright State CAREER HIGHS

IP (START): 5.0, 2x, last - 8/23/19 (WV @ AUB) IP (RELIEF): 4.0, 3x, last 8/5/21 (GBO vs. HIC) RUNS ALLOWED: 5, 2x, last - 8/17/21 (GBO vs. BG) STRIKEOUTS: 8, 9/15/21 (GB0 @ HV)

WALKS: 3, 6/26/21 (GBO vs. GVL) MOST HITS: 7, 8/23/19 (WV @ AUB)

CAREER HIGHLIGHTS

CAREER TRANSACTIONS: Drafted by the Pittsburgh Pirates in the 28th round (844th overall) of the 2019 First-Year Player Draft out of Wright State...Signed on June 13, 2019

CURVE CUTS: John Colton Bellomy... Goes by "Bear" because he was born at 12 pounds and eight ounces with a full head of hair ... Attended Winfield High School and starred in baseball and basketball where he scored over 1000 career points... Has one brother and three sisters... Was the third of three players from Wichita State University selected in 2019 (Peyton Burdick - 3rd round, Marlins, Seth Gray - 4th round, Twins, and JD Orr - 10th round, Marlins)...

2021: Opened the season in the Greensboro bullpen under Manager Kieran Mattison... Overcame a rough start to the season in which he went 3-1 with a 6.39 ERA in six appearances in the month of May and bounced back with a 1.26 ERA in eight appearances in June... Struck out 23 batters in 13.1 innings in July, but allowed 12 runs... Fired a season-high 4.0 scoreless innings on 8/5 vs Hickory... Struck out a season-high eight in 3.1 innings pitched on 9/15 at Hudson Valley ... Picked up 21 strikeouts in 11.2 innings in the month of September... Made one appearance with Triple-A Indianapolis on 10/3 vs Nashville, allowed one hit in a scoreless inning... Went 2.0+ innings in 20 of his 35 appearances during the season... Finished the season second among Pirates minor league relievers with 85 strikeouts in 68.2 IP behind teammate Austin Roberts who struck out 103 batters in 66.2 IP...

After the season made eight apperances with the Peoria Javelinas in the Arizona Fall League going 1-0 with a 3.86 ERA in 11.2 innings pitched...

BATS/THROWS: Right/Right

2020: Did not play as a result of COVID-19 pandemic

2019: Joined rookie-level Bristol after signing with the Pirates and made seven appearances going 0-0 with a 0.00 ERA in 11.0 IP he allowed 11 hits, walked one and struck out 17... Allowed just one unearned run with Bristol and earned two saves... Was promoted to short-season West Virginia on July 18 and finished the season shuttling between the bullpen and rotation... Pitched a 1-2-3 inning in his team debut and struck out one... In five starts, went 1-1 with a 3.68 ERA, allowed 23 hits, walked seven and struck out 15 in 22.0 innings pitched...

COLLEGE: Made 38 appearances, 18 starts in four seasons with Wright State University going 11-5 with a 5.11 ERA in 135.2 IP... Turned in a dominant senior campaign in the starting rotation going 9-3 with a 3.57 ERA, struck out 74 batters and walked just 21 in 95.2 IP, held opponents to a .257 batting average against... Was named Horizon League Pitcher of the Week three times during the course of his senior season ... Led the Shockers to their third Horizon League Regular Season Championship in four seasons...



	SAREER STATISTICS														
YR	CLUB	W-L	ERA	G	GS	CG	SHO	SV	IP	Н	R	ER	HR	BB	S0
19	Bristol (Rk.)	0-0	0.00	7	0	0	0	2	11.0	11	1	0	0	1	17
	West Virginia (A-)	1-1	3.86	9	5	0	0	2	30.1	30	14	13	3	10	23
	2019 Totals (Rk./A-)	1-1	2.83	16	5	0	0	4	41.1	41	15	13	3	11	40
21	Greensboro (A+)	9-2	4.57	34	0	0	0	2	67.0	59	36	34	13	17	85
	Indianapolis (AAA)	0-0	0.00	1	0	0	0	0	1.0	1	0	0	0	0	0
	2021 Totals (A+/AAA)	9-2	4.50	35	0	0	0	2	68.0	60	36	34	13	17	85
Mile	3 Totals (2 seasons)	10-3	3.87	51	5	0	0	6	109.1	101	51	47	16	28	125



## CARTER BINS • CATCHER



HEIGHT/WEIGHT: 6-0/205 BIRTHPLACE: Concord, California BORN: October 7, 1998 ACQUIRED: Trade, SEA - 2021

#### PERSONAL

BATS/THROWS: Right/Right RESIDES: Concord, California AGE: 23 (Turns 24 on October 7) SCHOOL: Fresno State

#### CAREER HIGHS

HITS: 4 - 6/1/21 (EVE vs. HIL) RUNS: 3, 4x, last - 7/15/21 (ARK @ NWA) HOME RUNS: 2 - 6/1/21 (EVE vs. HIL) RBI: 4, 3x, last - 6/29/21 (EVE vs. VAN) STOLEN BASES: 1, 8x, last 7/22/21 (ARK vs. WCH) HITTING STREAK: 7 games, 2x, last - 6/4-6/15/21

CAREER HIGHLIGHTS

**CAREER TRANSACTIONS:** Drafted by the Seattle Mariners in the 11th round (336th overall) of the 2019 First-Year Player Draft out of Fresno State...Signed June 10, 2019...Traded from the Seattle Mariners to the Pittsburgh Pirates with RHP Joaquin Tejada in exchange for LHP Tyler Anderson on July 28, 2021.


**CURVE CUTS:** Rated by several outlets as one of the top prospects in the 2019 draft: Fangraphs (#84), Baseball America (#92) and MLB.com (#134)... Signed for \$350,000... Born in Fairfield, Calif., played at Angelo Rodriguez High School... Has one brother, Jonathan... Grew up a San Francisco Giants fan and idolized Buster Posey as a kid... Also played Soccer and Football growing up... Raced dirt bikes as a kid winning several competitions before leaving the sport to focus on baseball in middle school... Spent the cancelled 2020 season at home in Northern California and bought a pitching machine so he could hit in his backyard cage...

**2021:** Was a non-roster invitee to Mariners Spring Training... Began the season with High-A Everett and batted .284/.422/.493 with 10 2B, 7 HR and 31 RBI ... Reached base safely in 13 straight games to begin the season... Promoted to Double-A Arkansas on 7/11 and batted .063/.302/.156 in 11 G (2-for-32) with 1 HR, 4 RBI, 10 BB and 13 K... Traded with RHP Joaquin Tejada by the Mariners to the Pirates in exchange for LHP Tyler Anderson

2020: Did not play as a result of COVID-19 pandemic

**2019:** Made his professional debut at Low-A Everett, batting.208/.391/.357 with 2 2B, 7 HR and 26 RBI, also went 5-7 SB... Also threw out 50% of potential base stealers... Was ranked by Baseball America and MLB.com as the Mariners #29 prospect after the season...

**COLLEGE:** Was named Second-Team All-Mountain West as a Junior in 2019 after starting 56 games behind the plate and batted .280/.385/.427... Ranked fifth on the team with 61 hits... Also ranked third in the Mountain West with 58 runs scored and sixth in the league wuth 33 walks... Was named to the Stanford Regional All-Tournament Team... Three time Academic All-Mountain West selection...



YR	CLUB	AVG	G	AB	R	н	2B	3B	HR	RBI	BB	S0	SB	OBP	SLG
19	Everett (A-)	.208	49	154	31	32	2	0	7	26	33	56	5	.391	.357
21	Everett (A+)	.284	40	148	42	42	10	0	7	31	32	54	1	.422	.493
	Arkansas (AA)	.063	11	32	9	2	0	0	1	4	10	13	2	.302	.156
	Altoona (AA)	.200	16	55	4	11	2	0	0	6	10	19	0	.333	.236
	2021 Totals (A+/AA/AA)	.234	67	235	55	55	12	0	8	41	52	86	3	.384	.387
MiLB	B Totals (2 seasons)	.224	116	389	86	87	14	0	15	67	85	142	8	.387	.375



HEIGHT/WEIGHT: 6-0/185 BIRTHPLACE: Anaheim, California BORN: November 1, 1996 ACQUIRED: 31st Round (2019)

#### PERSONAL

BATS/THROWS: Right/Right **RESIDES:** Anaheim, California AGE: 25 (Turns 26 on November 1) SCHOOL: Baylor

#### CAREER HIGHS

HITS: 3, 5x, last - 7/16/21 (ALT vs. BNG) RUNS: 2, 4x, last - 7/17/21 (ALT VS. BNG) HOME RUNS: 1 - 7/27/21 (ALT vs. HBG)

RBI: 4, 2x, last - 7/14/21 (ALT vs. BNG) STOLEN BASES: 2 - 7/3/19 (BRS @ KNG) HITTING STREAK: 8 games -7/14-7/24/21

AWARDS & HONORS

2021 Altoona Curve Unsung Hero Award Winner 2021 Manny Sanguillen Teammate-of-the-Year Award Winner

#### CAREER HIGHLIGHTS

CAREER TRANSACTIONS: Drafted by the Pittsburgh Pirates in the 31th round (934th overall) of the 2019 First-Year Player Draft out of Baylor...Signed June 13, 2019...

CURVE CUTS: Attended Orange Lutheran High School in Anaheim Hills, Calif... Spent the early part of the pandemic working out with fellow professional players in California including former Curve RHP Cody Ponce, Bradenton C/OF Blake Sabol, and Angels/Dodgers DH Albert Pujols... Is loosely related to Del Bissonette who played for the Brooklyn Robins from 1928-33, batting .305 with 66 HR's in 604 career games, he finished 6th in MLB with 25 HR in 1928, Babe Ruth led the league with 54 homers that season .... Father's side of the family hails from Maine and his uncle ran an Ancestry.com Family Tree in 2020 that seemingly confirmed their relation ...

2021: Earned the Manny Sanguillen Teammate-of-the-Year Award given to the player who best exemplified Sanguillen's passion for the game and building friendships among teammates... Played in 71 games for the Curve and recorded career-highs in runs (28), hits (53), home runs (1) and walks (21)... Made his AA debut on 5/6 vs. Bowie as a pinch-hitter for Oneil Cruz, went 0-for-2... Roped a 2B down the 1B line in the 10th inning on 5/15@ Binghamton and scored a key insurance run in a 6-5 win in 10 innings... Accounted for the lone run in Altoona's 8-1 loss on 7/8 against Akron with an RBI double... Recorded two clutch hits on 7/14 vs Binghamton as part of a 3-for-5 day at the plate with 4 RBI, matching career-highs in both hits and runs batted in... Recorded 3 straight multi-hit games (7/14 - 7/16), batting 8-14 (.571) with 1 2B, had 3 in first 31 games of season,... Had an 8-game hit streak end on 7/25 at Somerset: .438/.486/.469 (14-for-32) with 1 2B, 5 RBI and 4 BB... Smashed a go-ahead 3-run homer on 7/27 to lead the Curve to a 4-3 win over Harrisburg... Batted a career-best .279/.375/.368 with 3 2B, 1 HR and 9 RBI in the month of July... Recorded a 13-game on-base streak down the stretch of the season batting: 310/383/357 with 2 2B, 3 RBI, 5 BB... Played 46 G at 3B, 13 at SS and 12 at 2B... Named the Altoona Curve's 2021 "Unsung Hero" for his underappreciated contributions to the team's success...

2020: Did not play as a result of COVID-19 pandemic

2019: Spent the entire season with Rookie-level Bristol, batting .266 with 13 doubles, two triples and drove in 25 runs in 50 games... Made just one error in 45 appearances at second base...

COLLEGE: Started four years at second base at Baylor with his best season coming as a junior when he batted .269/.374/.440 with 10 doubles, 7 home runs and 39 RBI, and was named All-Big 12 Honorable Mention... Completed his college career with a .264 average in 218 games with the Bears...



				CA	REE	r st <i>i</i>	TIS	<b>FICS</b>							
YR	CLUB	AVG	G	AB	R	н	2B	3B	HR	RBI	BB	SO	SB	OBP	SLG
19	Bristol (Rk.)	.266	50	188	26	50	13	2	0	25	20	28	6	.343	.356
21	Altoona (AA)	.229	71	231	28	53	10	0	1	21	24	51	1	.302	.286
Milb	3 Totals (2 seasons)	.246	121	419	54	103	23	2	1	46	44	79	7	.321	.317

2006

2007 2010

2011

2012

2013

2014

2015	Stetson Allie (17)
2016	Stetson Allie (16)
	Eric Wood (16)
2017	Jordan Luplow (16)
	Edwin Espinal (15)
2018	Will Craig (20)
	Logan Hill (17) Hunter Owen (15)
2019	Hunter Owen (15)
2021	Mason Martin (22)

	15-H(	OME I	RUN SE	ASONS
--	-------	-------	--------	-------

Jose Bautista (23) .. Craig Stansberry (18) ...... Tom Evans (15)

Ray Sadler (15) ... Adam Boeve (17)

...... Hector Gimenez (16) ..... Matt Haque (15)

.....Quincy Latimore (15)

..... Alex Dickerson (17)

Stetson Allie (21) ..... Willy Garcia (18)

.....Quincy Latimore (15) ... Jarek Cunningham (19)

.....Keon Broxton (15)

	Adam Hyzdu (24)
	Craig Wilson (20)
	Alex Hernandez (15)
2000	Adam Hyzdu (31)
2002	Carlos Rivera (22)
	J.J. Davis (20)
	Tony Alvarez (15)
2004	Ray Sadler (20)
	Josh Bonifay (19)
	Brad Eldred (17)
	Ronny Paulino (15)
	Yurendell De Caster (15)
	Josh Bonifav (25)



### CODY BOLTON • PITCHER



HEIGHT/WEIGHT: 6-3/209 BIRTHPLACE: Richmond, Va. BORN: June 19, 1998 ACQUIRED: 6th Round (2017)

#### PERSONAL

BATS/THROWS: Right/Right RESIDES: Clayton, N.C. AGE: 23 (Turns 24 on June 19) SCHOOL: Tracy (Calif.) High School

#### **CAREER HIGHS**

IP (START): 7.0, 2x, last - 5/6/19 (BRD @ CLR) IP (RELIEF): N/A

**RUNS ALLOWED:** 6, 7/1/18 (WVP @ HAG)

STRIKEOUTS: 10, 5/30/19 (BRD vs. LAK) WALKS: 3, 3x, last - 7/28/19 (ALT vs. RIC) MOST HITS: 8, 6/25/18 (WVP vs. LWD)

#### AWARDS & HONORS

Florida State League Pitcher of the Week (5/12/2019) 2019 Florida State League Mid-Season All-Star 2019 MLB Pipeline Pirates Pitcher-of-the-Year 2019 Baseball America No. 21/MLB.com No. 27 Pirates prospect 2020 Baseball America No. 4/MLB.com No. 10 Pirates prospect 2021 Baseball America No. 6/MLB.com No. 10 Pirates prospect

PROSPECT RANKINGS

#### CAREER HIGHLIGHTS

CAREER TRANSACTIONS: Drafted by the Pittsburgh Pirates in the sixth round (178th overall) of the 2017 First-Year Player Draft out of Tracy (Calif.) High School...Signed on June 27, 2017

**CURVE CUTS:** Carl Donovan Bolton...Born in Richmond, Va.... Family moved to California in 2007...Family moved to Clayton, N.C. in 2017...Father, Scott, is a pastor...Played football from age 10 through freshman year of high school...Went 24-6 with a 1.42 ERA and 201 strikeouts in his high school career at Tracy...Recorded 97 strikeouts in 68 innings as a senior and went 9-2 with a 1.13 ERA...Named Tri City Athletic League Most Valuable Player during senior year in 2017 in addition to Rawlings-Perfect Game Second Team All-American and California All-Region First Team honors... Committed to played college baseball at the University of Michigan but signed with the Pirates for \$300,000

**2021:** Was a non-roster invitee to Pirates Spring Training... Suffered a torn right meniscus and had season-ending surgery after being assigned to Altoona...

 ${\bf 2020:}$  Was a member of the Pirates Alternate Training Site in Altoona...

2019: Split first full season between A-Adv. Bradenton and Double-A Altoona...Led the Pirates organization with a 1.04 WHIP (min. 75 innings pitched) between A-Adv. Bradenton and Double-A Altoona...Also led the system with a .202 batting average against and ranked sixth with a 3.28 ERA...Finished 12th in the Pirates system with 102 total strikeouts...Pitched eight quality starts...Picked up winning decision five of his first six starts and allowed three earned runs, five total, and 20 hits allowed through 35 innings for a 0.77 ERA through 5/6...Named Florida State League Pitcher of the Week for May 6-12 after he posted a career-best seven scoreless innings on three hits and seven strikeouts on 5/6 @ CLR... Allowed a season-high five runs over 2.2 innings on 5/14 vs. FTM in first loss of the season...Went 0-3 with a 5.27 ERA (8 ER/13.2 IP) in three straight starts from 5/14-24...Fanned a career-best 10 hitters on 5/30 vs. LAK and started with 4.2 no-hit frames and went on to throw six one-hit, scoreless innings...Missed next start with a trip to the 7-day injured list due to a right groin strain ... Activated on 6/11 and returned for three shutout frames on 6/13... Named a Florida State League All-Star but did not pitch in the 6/15 game...Struck out five over four hitless innings on 6/20 in final FSL appearance...Promoted to Double-A Altoona on 6/26...At time of promotion, led the Florida State League with 1.61 ERA, six wins, .174 batting average against and 0.86 WHIP...Made Double-A debut on 6/26 @ RIC and racked up six strikeouts over first four scoreless innings but was lifted in the fifth with the bases loaded after one run allowed and reliever Joel Cesar allowed a bases-clearing triple to Johneshwy Fargas put four rups on Bolton's line Also

singled in second pro plate appearance during Double-A debut ... Gave up two homers in second Double-A outing on 7/1 @ AKR and got through five innings, trailing 4-2, before the Curve came back to win, 5-4...On 7/18 @ BOW, pitched a Double-A-best six innings on 76 pitches, did not allow a run and retired all but two batters faced, including his last 11 and first seven hitters...Pitched 10.1 scoreless innings over three starts from 7/13-7/23...Start on 7/23 vs. ERI (1) was limited to three innings due to a 2:27 rain delay.... Earned first Double-A win on 7/28 vs. RIC by holding Richmond to one run in the first inning before picking up eight strikeouts and allowed three hits total on 77 pitches...Pitched 10.2 straight scoreless innings from 7/28-8/3...Threw five shutout frames on 8/8 vs. RIC, leading a 2-0 victory and earned second win at Double-A ... Departed his start in the second inning on 8/15 @ HBG, throwing 46 pitches and was charged with five runs when two inherited runners scored against reliever Yeudy Garcia...Placed on the 7-day injured list on 8/17 with a right middle finger blister and missed the remainder of the season...Ranked as the Pirates' No. 13 prospect by MLB.com and No. 5 by Baseball America at the end of the season

2018: Made nine starts for Single-A West Virginia between 5/21-7/23...Assigned to the West Virginia's roster on 5/21 and made season debut on 5/25 vs. KAN ... Tossed five scoreless, two-hit frames with eight strikeouts and one walk and picked up first career win...Fired six scoreless innings in second start on 6/2 @ GBO with three hits allowed, one walk and four strikeouts for a second straight win...Pitched a third consecutive scoreless start on 6/8 @ HIC and held opponent to two hits and two walks over 4.1 innings with seven strikeouts...Threw 19.1 scoreless innings over first four starts of the season from 5/25-6/13 that was snapped on a lead-off home run in the fifth inning on 6/13 @ AUG by Jacob Gonzalez ... Over first five starts, went 3-0 with a 1.03 ERA (3 ER/26.1 IP), 25 strikeouts, four walks and a .198 batting average against...Allowed a career-high six runs and lasted two innings on 7/1 @ HAG...Rebounded with back-to-back quality starts on 7/7 vs. HAG and 7/13 @ HIC, which including a then-career-best nine strikeouts over seven innings...Went 0-3 with a 7.50 ERA (15 ER/18 IP) over final five starts of the year but fanned 20 batters and walked just three... Shut down for the remainder of the season on 7/23 after hitting innings limit...After the season, ranked by Baseball America as the Pirates' No. 21 prospect and No. 25 by MLB.com

**2017:** Spent debut season with GCL Pirates...Made professional debut on 7/11 vs GCL Braves and tossed two innings with one run allowed and three strikeouts....Held a 1.83 ERA (4 ER/19.2 IP) over first seven starts...ERA swelled to 3.16 after six runs allowed, five earned, in last two starts totaling six innings

uipu															
				CA	REEF	R STA	TIST	ICS							
YR	CLUB	W-L	ERA	G	GS	CG	SHO	sv	IP	н	R	ER	HR	BB	S0
17	GCL Pirates (Rk.)	0-2	3.16	9	9	0	0	0	25.2	23	11	9	1	8	22
18	West Virginia (A)	3-3	3.65	9	9	0	0	0	44.1	43	19	18	6	7	45
19	Bradenton (A+)	6-3	1.61	12	12	0	0	0	61.2	39	14	11	1	14	69
	Altoona (AA)	2-3	5.85	9	9	0	0	0	40.0	37	26	26	6	16	33
	2019 Totals (A+/AA)	8-6	3.28	21	21	0	0	0	101.2	76	40	37	7	30	102
21	1DID NOT PLAY - INJURED														
Mile	3 Totals (3 seasons)	11-11	3.36	39	39	0	0	0	171.2	142	70	64	14	45	169



HEIGHT/WEIGHT: 6-2/183 BIRTHPLACE: Waterford, Connecticut BORN: November 8, 1999 ACQUIRED: 11th Round (2018)

CAN IP (START): 5.1 - 7/7/21 (GBO vs. ASH) IP (RELIEF): 2.0 - 8/6/18 (PIR vs. BRA) RUNS ALLOWED: 6, 6/28/19 (WV vs. WIL)

PERSONAL

BATS/THROWS: Right/Right RESIDES: Waterford, Connecticut AGE: 22 (Turns 23 on November 8) SCHOOL: Waterford High School

#### **CAREER HIGHS**

**STRIKEOUTS:** 10, 7/7/21 (GB0 vs. ASH) **WALKS:** 4 - 6/28/19 (WV vs. WIL) **MOST HITS:** 7, 7/17/19 (WV vs. SC)

PROSPECT RANKINGS 2021: Baseball America No. 18 Pirates Prospect / MLB.com No. 14 Pirates Prospect 2022: Baseball America No. 8 Pirates Prospect / MLB.com No. 11 Pirates Prospect

#### CAREER HIGHLIGHTS

CAREER TRANSACTIONS: Drafted by the Pittsburgh Pirates in the 11th round (324th Overall) in the 2018 First-Year Player Draft out of Waterford High School in Waterford, Connecticut...Signed on July 3, 2018

**CURVE CUTS:** Michael Thomas Burrows... Was committed to pitch at the University of Connecticut before signing with the Pirates for \$500,000... Was ranked as the #5 high school prospect in the state of Connecticut by *Baseball America* in the 2018 draft... Known for having one of the highest spin rates on a curveball in the Pirates minor league system... Once struck out 21 batters in a 7-inning no-hitter in high school, lone baserunner was a dropped third strike with two outs in the seventh inning...

2021: Opened the season in the rotation for High-A Greensboro under Manager Kieran Mattison... Made 13 starts and went 2-2 with a 2.20 ERA (12 ER / 49.0 IP)... Began the season with back-to-back scoreless starts including four hitless innings in his season debut on May 7 against Hickory... Allowed just two earned runs in 16.0 innings in the month of May... Struck out a career-high 10 batters on July 7 vs Ashville, also delivered his longest start of the season at 5.1 innings... Left his start on July 13 at Rome after one scoreless inning, was placed on the injured list on July 16 with a strained oblique and missed approximately two months... Was tied for seventh in the High-A East with 63 strikeouts at the time of his injury... Returned on September 7 with two scoreless innings at Jersey Shore... Started Game One and Game Five of the High-A East Championship Series and surrendered eight runs in 5.0 innings with 11 strikeouts... After the season made five appearances, one start, with the Peoria Javelinas in the Arizona Fall League... Went 2-0 with a 3.52 ERA in 15.1 innings with the Javelinas, struck out 16 and walked just five... After the season was named by *Baseball America* as having the Best Curveball in the Pirates minor league system..

2020: Did not pitch as a result of the COVID-19 Pandemic...

**2019:** Made 11 starts at short-season West Virginia in his first full season as a professional... Began the year in Pirates Extended Spring Training before joining the Black Bears on June 12... Accumulated a 2-3 record with a 4.33 ERA and struck out 43 batters in 43.2 innings pitched... Struck out at least five batters in five of his 11 starts... Set a season-high with seven strikeouts in his second start of the season and matched it twice later in the year...

**2018:** Made his professional debut with the GCL Pirates after singing three days before the deadline... Made 4 appearances, three starts, with the GCL Pirates and allowed just ten baserunners (six hits, four walks) in 14.0 innings and struck out nine... Surrendered just one unearned run in his first season on the mound...



YR	CLUB	W-L	ERA	G	GS	CG	SH0	SV	IP	Н	R	ER	HR	BB	S0
18	GCL Pirates (Rk.)	0-0	0.00	4	3	0	0	0	14.0	6	1	0	0	4	9
19	West Virginia (A)	2-3	4.33	11	11	0	0	0	43.2	44	27	21	2	20	43
21	Greensboro (A+)	2-2	2.20	13	13	0	0	0	49.0	24	15	12	3	20	66
	MiLB Totals (3 seasons)	4-5	2.78	28	27	0	0	0	106.2	74	43	33	5	44	118



# BRAD CASE • PITCHER



HEIGHT/WEIGHT: 6-6/235 BIRTHPLACE: Greenwich, Conn. BORN: September 13, 1996 ACQUIRED: 17th Round (2018)

#### PERSONAL

BATS/THROWS: Right/Right RESIDES: Winter Park, Fla. AGE: 24 (Turns 25 on September 13) SCHOOL: Rollins (Fla.) College

#### CAREER HIGHS

IP (START): 7.0, 6x, last - 6/23/19 (BRD vs. TAM) IP (RELIEF): 4.0, 2x, last 8/28/21 (ALT vs. RIC) RUNS ALLOWED: 5, 5x, last -9/10/21 (ALT vs. ERI) STRIKEOUTS: 8, 5/18/19 (GBO vs. LWD) WALKS: 4, 8/4/19 (BRD @ DUN) MOST HITS: 9, 8/26/18 (BRS vs. ELZ)

#### AWARDS & HONORS

South Atlantic League Pitcher of the Week (5/12/2019) 2019 South Atlantic League Mid-Season All-Star PROSPECT RANKINGS 2020 Baseball America "Best Control" in the system

#### CAREER HIGHLIGHTS

CAREER TRANSACTIONS: Drafted by the Pittsburgh Pirates in the 17th round (504th overall) of the 2018 First-Year Player Draft out of Rollins College

CURVE CUTS: Bradley Spencer Case...Attened Iona Preparatory School (N.Y.)...Played baseball, football and hockey in high school...Named First Team All-State and New York's best private league player in baseball in 2015...Attended the same high school as former Pirates third baseman Colin Moran and Phoenix Suns point guard Ty Jerome...Signed with the Pirates for \$100,000...Tabbed by Baseball America as the pitcher with the "Best Control" in the Pirates system before the 2020 season... Host of the MiLB Take Podcast, part of the More Than Baseball Podcast Network, an organization dedicated to aiding minor league players and telling their stories...



2021: Spent the entire season working out of the Altoona bullpen, his first season as a professional working as a reliever... Made his team debut on 5/7 vs Bowie... Assigned to complex on 5/8, assigned to ALT on 5/15... Threw a season-high 3.1 innings on 6/4 at Richmond, retired seven straight batters to start the outing, struck out 3... Made a spot start on 7/4 at Hartford, allowed 2 HR in the first inning and settled in to fre 4.0 innings after that (7 H, 3 R, 1 BB, 2 K on 66 pitches, 42 strikes)... Delivered a brilliant spot start in the second game of the doubleheader on 8/6 at Akron. Allowed a leadoff HR to Will Benson, then retired 15-of-17 including 13 straight to finish his outing of 5.0 IP, 2 H, 1 R, 1 BB, 5 K on 66 pitches...

2020: Did not play as a result of COVID-19 pandemic

2019: Split the season between Single-A West Virginia Power and A-Adv. Bradenton...Opened with Greensboro and allowed one run over 5.2 innings in season debut on 4/7 vs. HAG...Tossed six scoreless innings with seven strikeouts on 4/13 @ CSC...Yielded just one hit and no runs in six innings on 4/24 @ LEX...Named South Atlantic League Pitcher of the Week for the period from 5/6-5/12 after pitching seven scoreless innings and allowing just one hit on 5/11 @ LWD...Struck out a career-high eight in seven scoreless innings vs. LWD on 5/18...Earned the win in six straight starts from 4/24-5/23, pitching to a 2.08 ERA (9 ER/39 IP)...Completed seven innings in three straight starts from 5/5-5/18 with two runs allowed and 23 strikeouts...Held opponent to one hit over seven scoreless frames on 5/11 @ LWD...Set career-best with eight strikeouts in seven shutout innings on 5/18 vs. LWD...Went 51 innings without walking a batter between 4/18-6/3...Named a South Atlantic League Mid-Season All-Star but did not pitch in the game due to promotion to A-Adv. Bradenton ... Promoted to A-Adv. Bradenton on 6/8...Led the South Atlantic League with seven wins and a 0.77 WHIP at the time of promotion and ranked second with a 2.45 ERA and batting average against (.195)...Made A-Adv. debut on 6/9 @ DUN and allowed three earned runs, four total, in four innings...Tossed seven innings and yielded one run on 6/23 vs. TAM ... Allowed just one hit in six scoreless innings on 7/5 vs. FLO...Had back-to-back starts allowing career-high five earned runs on 7/12 and 7/19..Did not allow an earned run in five innings in final outing of the season on 8/26 vs. PMB...Totaled 12 quality starts combined over both levels...Finished the year second in the Pirates' organization in BB/9 (1.64)...Rated best control in the Pirates' organization after the season by Baseball America

2018: Pitched at three different levels during the season...Opened the year with the CCL Pirates...Picked up the winning decision in professional debut on 6/22 @ GCL Phillies East after pitching three innings out of the bullpen with three runs, two earned, allowed...Allowed one run or fewer and pitched at least five innings in final three starts with GCL Pirates from 8/1-8/14...Promoted to Rookie-level Bristol on 8/16...Promoted to short-season West Virginia Black Bears on 8/27...Tossed five innings and allowed two runs, one earned, in only start with the Black Bears on 8/31 @ SC

**COLLEGE:** Pitched three seasons at Division II Rollins (FL) College...First player selected by the Pirates out of Rollins College since Eric Bolling in 1984...Went 13-15 with a 4.19 ERA in 236 career innings...Posted a 3.46 ERA in 96.1 innings in 2018...Named Second Team ABCA All-South Region and First Team All-SSC in 2017 after going 5-5 with a 3.57 ERA in 14 starts...Posted a 6.80 ERA in 49 innings as a freshman in 2016...Made one appearance for the Wareham Gateman of the Cape Cod Baseball League and seven appearances for the New Bedford Bay Sox of the New England Collegiate Baseball League during the summer of 2017

				CA	REEF	R STA	TIST	ICS							
YR	CLUB	W-L	ERA	G	GS	CG	SHO	sv	IP	Н	R	ER	HR	BB	S0
18	GCL Pirates (Rk.)	3-0	3.38	8	6	0	0	0	40.0	42	16	15	3	4	33
	Bristol (Rk.)	1-1	3.72	2	2	0	0	0	9.2	10	5	4	0	4	5
	West Virginia (A-)	1-0	1.8	1	1	0	0	0	5.0	3	2	1	0	1	2
	2018 Totals (Rk./A-)	5-1	3.29	11	9	0	0	0	54.2	55	23	20	3	9	40
19	Greensboro (A)	7-1	2.45	11	11	0	0	0	66.0	48	20	18	6	3	50
	Bradenton (A+)	5-5	4.29	13	13	0	0	0	71.1	74	37	34	11	22	58
	2019 Totals (A/A+)	12-6	3.41	24	24	0	0	0	137.1	122	57	52	17	25	108
21	Altoona (AA)	2-3	5.24	28	2	0	0	0	67.0	80	41	39	13	21	57
MiLB	Totals (3 seasons)	19-10	3.86	63	35	0	0	0	259.0	257	121	111	33	55	205

# BRENDT CITTA • OUTFIELDER



HEIGHT/WEIGHT: 6-2/180 BIRTHPLACE: Mountain View, California BORN: July 12, 1996 ACQUIRED: 38th Round (2018)

#### PERSONAL

BATS/THROWS: Right/Right RESIDES: San Jose, CA AGE: 25 (Turns 26 on July 12) SCHOOL: Kansas

#### CAREER HIGHS

HITS: 4, 5/26/21 (ALT vs. ERI) RUNS: 3, 3x, last - 8/7/19 (WV @ MV) HOME RUNS: 1, 7x, last - 8/1/21 (ALT vs. HBG) RBI: 4 - 8/12/18 (BRS @ JC) STOLEN BASES: 1, 4x, last - 8/16/19 (WV @ BAT) HITTING STREAK: 8 games, 2x, last - 6/5-6/16/21

#### CAREER HIGHLIGHTS

**CAREER TRANSACTIONS:** Drafted by the Pittsburgh Pirates in the 38th round (1,134th overall) in the 2018 First-Year Player Draft out of Kansas...Signed on June 13, 2018

CURVE CUTS: Brendt Angelo Citta... Last name is pronounced "sit-uh"... Grandfather, Ron, played baseball at San Jose State... Has two siblings: brother, Andrew, and sister, Sarah... Played at Leland High School in San Jose, CA where he led the Chargers to the Centra Coast Section Open Division Championship in 2014 after batting .443 with ten doubles and two home runs... Was named the Most Outstanding Catcher at the 2014 Bay Area World Series... Signed for \$125,000


**2021:** Began the season on Altoona's Opening Day Roster, batting 6th... Batted .294 with 13 extra base hits and 23 RBI in 47 games... Made 33 appearances as the designated hitter, played eight games at first base and two games in left field... Hit a goahead 2-run 1B in the 8th inning on 5/21 @ Harrisburg to lead a 4-2 win... Had an 8-game hit streak end on 5/29 in game one of a doubleheader with Erie, (5/14 - 5/28): 12-for-31 (.387), 3 2B, 5 RBI, 1 BB (.407 OBP), raising season batting average from .222 to .389... Batted .348 in 14 games in May with 6 extra base hits and 9 RBI... Had a hit in 32-of-47 games played... Recorded his second 8-game hit streak of the season from 6/5-17: .333 BA (9-for-27), 3 2B, 1 HR, 4 RBI. 4 BB, 7 K, 4 BB, .406 OBP, (13-for-32)... Placed on injured list on 7/6 (hamstring), activated on 7/23 and went 2-for-4 with an RBI in his first game back... Went back on IL on 8/6 with a left leg injury that ended his season...

2020: Did not play as a result of COVID-19 pandemic

**2019:** Made 50 appearances between Rookie-level Bristol and Short-season West Virginia... Began the season with Bristol and picked up at least one hit in 14-of-18 games with the Pirates... Was promoted to short-season West Virginia on July 8th... Batted .294 in 32 games with West Virginia... Picked up a pair of 3-hit games in his first seven games with the Power... Batted .313 with seven extra base hits in 19 August games... Totaled 25 games in right field, ten starts at first base and ten games as the designated hitter during the season...

**2018:** Made his professional debut with Rookie-level Bristol and batted .250 with 12 doubles, one triple, two home runs and drove in 27... Played under former Curve Manager Miguel Perez... Played primarily in left field, making 28 appearances, also played six games in right field and starter ten games as the designated hitter... Batted .333 with runners in scoring position and two outs...

**COLLEGE:** Began his collegiate career at San Jose State and batted .230 with 3 home runs and 26 RBI in 50 games, transferred to Kansas after a coaching change at SJSU and batted .322 with 17 doubles, 4 home runs and drove in 34 as a redshirt-sophomore...



YR	CLUB	AVG	G	AB	R	н	2B	3B	HR	RBI	BB	S0	SB	OBP	SLG
18	Bristol (Rk.)	.250	44	156	19	39	12	1	2	27	22	33	1	.370	.378
19	Bristol (Rk.)	.262	18	84	14	17	4	1	2	15	11	16	2	.385	.446
	West Virginia (A)	.294	32	109	15	32	8	2	1	16	8	22	1	.361	.431
	2019 Totals (Rk./A)	.282	50	174	29	49	12	3	3	31	19	38	3	.370	.437
21	Altoona (AA)	.294	47	160	16	47	9	2	2	23	10	36	0	.347	.413
Mile	8 Totals (3 seasons)	.276	141	490	64	135	33	6	7	81	51	107	4	.363	.410



### OMAR CRUZ • PITCHER



HEIGHT/WEIGHT: 6-0/200 BIRTHPLACE: Hermosillo, Sonora, Mexico BORN: January 26, 1999 ACQUIRED: Trade - SD (2021)

#### PERSONAL

BATS/THROWS: Left/Left RESIDES: AGE: 23 SCHOOL:

#### CAREER HIGHS

IP (START): 6.0, 5x, last - 8/10/21 (ALT @ ERI) IP (RELIEF): 1.0 - 8/22/18 (TRI vs. VAN) RUNS ALLOWED: 6, 2x, last - 8/21/21 (ALT vs. SOM)

STRIKEOUTS: 10, 4x, last 5/15/21 (GB0 vs. ROM) WALKS: 5, 3x, last 5/8/21 (GBO vs. HIC) MOST HITS: 10, 8/21/21 (ALT vs. SOM)

#### AWARDS & HONORS

2021 MLB.com Pittsburgh Organization All-Star

PROSPECT RANKINGS 2021: MLB.com No. 17 Padres Prospect / Baseball America No. 23 Padres Prospect

#### CAREER HIGHLIGHTS

CAREER TRANSACTIONS: Signed with the San Diego Padres as an International Free Agent on July 3, 2017...Traded from the San Diego Padres to the Pittsburgh Pirates on January 19, 2021 in a Joey Lucchesi to the New York Mets, and RHP David Bednar, OF Hudson Head, RHP Drake Fellows, C Endy Rodriguez along with Cruz to Pittsburgh.

CURVE CUTS: Omar Alejandro Cruz...Was rated by MLB Pipeline as San Diego's 17th-best prospect at the time he was acquired by the Pirates...Entered the 2021 season rated as Pittsburgh's 20thbest prospect according to MLB Pipeline... 43 of 44 career professional appearances have been starts... Began using his unique toe tap mechanics after his first start in Greensboro upon suggestion from Grasshoppers Pitching Coach Matt Ford, struck out 10 in 4.0 no-hit innings in his first start after the adjustment...

2021: In his first season in the Pirates minor league system, finished the season with the most strikeouts by a LHP in the Pirates minor league system with 98, 9th-most by a Pirates minor leaguer... Made seven starts for High-A Greensboro, earning a 3-3 record with a 3.45 ERA...Gave up a season-high four runs on May 8 vs. Hickory in season opener...Matched a career high 10 strikeouts on May 15 vs Rome in a no-decision... Earned his first win of the season on June 5 in a 5.0 inning, seven-strikeout performance vs. Winston-Salem... Matched a career long 6.0 IP at Winston-Salem on June 18, allowing two hits in the win...Made his Double-A debut on 6/25 against Harrisburg filling in for RHP Osvaldo Bido who was pitching for the Dominican Republic at the WBSC Olympic qualifer... Started game two of the doubleheader on 7/3 at Hartford and left after surrendering an RBI single to Taylor Snyder in the 5th inning to make it 2-1, Hartford... Walked back-to-back men in his final inning on 7/10 vs Akron, allowed at least one baserunner in all but the second inning...Overcame two first inning runs to finish 5.0 innings and strike out 8 to earn his first win at Double-A on 7/17 vs Binghamton... Suffered his second loss with Altoona on 7/23 at Somerset, left the game with the bases loaded and one out in the fifth inning before Cam Alldred induced an inning-ending double play to secure the inning... Retired 15 straight batters on just 47 pitches to begin his start on 7/29 vs Harrisburg before allowing six straight hits to open the sixth inning, left after allowing five runs on seven hits in eight batters faced... Matched his career-high with 6.0 innings on 8/4 at Akron, Curve ralled for 6 runs across the 7th and 9th inning to secure an 8-5 win... Retired 18-of-19 batters to finish his start on 8/10 at Erie, earned his second win and matched his career-high with 6.0 innings... Allowed a career-high 6 runs on a career-high 10 hits in

5.0 innings against Somerset on 8/21, surrendered back-to-back home runs to Mickey Gasper and Matt Pita in the fourth inning... Recorded 4 strikeouts across his first 2 innings on 8/27 against Richmond, finished with 5.0 scoreless innings before bullpen allowed 6 runs over the final 3 innings of the game ...

2020: Did not play as a result of COVID-19 pandemic

2019: Split the season between short-season Tri-City and single-A Fort Wayne in the Padres Organization...threw 56.0 innings in 12 starts...Allowed a career high nine hits vs Peoria on July 19

2018: Split the season between Arizona Rookie League and Short-Season A in the Padres organization...Made 11 appearances with 10 starts...Allowed a career high six runs vs the AZL Angels on July 7



YR	CLUB	W-L	ERA	G	GS	CG	SHO	SV	IP	н	R	ER	HR	BB	SO
18	AZL Padres (Rk.)	0-1	1.80	5	5	0	0	0	20.0	18	8	4	0	6	30
	Tri-City (A Short)	1-0	2.01	6	5	0	0	0	22.1	16	5	5	0	16	29
	2018 Totals (Rk./A Short)	1-1	1.91	11	10	0	0	0	42.1	34	13	9	0	22	59
19	Tri-City (A Short)	0-1	2.57	2	2	0	0	0	7.0	4	3	2	0	6	14
	Fort Wayne (A Full)	2-2	2.76	10	10	0	0	0	49.0	42	18	15	1	13	62
	2019 Totals (A Short/ A Full	) 2-3	2.73	12	12	0	0	0	56.0	46	21	17	1	19	76
21	Greensboro	3-3	3.45	7	7	0	0	0	28.2	17	13	11	4	14	38
	Altoona (AA)	3-4	3.44	14	14	0	0	0	70.2	70	32	27	6	22	60
	2021 Totals (A/AA)	6-7	3.44	21	21	0	0	0	99.1	87	45	38	10	36	98
MiLB	Totals (3 seasons)	9-11	2.91	44	43	0	0	0	197.2	167	79	64	11	77	233

# HENRY DAVIS • CATCHER





HEIGHT/WEIGHT: 6-2/210 BIRTHPLACE: Bedford, New York BORN: September 21, 1999 ACQUIRED: 1st Round (2021)

#### PERSONAL

BATS/THROWS: Right/Right **RESIDES:** Bedford, New York AGE: 22 (Turns 23 on September 21) SCHOOL: Louisville

#### CAREER HIGHS

HITS: 2, 3x, last - 8/19/21 (GBO vs. BG) RUNS: 3 - 8/19/21 (GBO vs. BG) HOME RUNS: 1, 3x, last - 8/19/21 (GBO vs. BG)

AWARDS & HONORS

RBI: 3 - 8/3/21 (PIRB vs. RAY) STOLEN BASES: 1 - 8/19/21 (GB0 vs. BG) HITTING STREAK: 3 games, 8/3-8/12/21

#### PROSPECT RANKINGS

2022: Baseball America No. 41 Overall Prospect / No. 2 **Pirates Prospect** 

#### CAREER HIGHLIGHTS

CAREER TRANSACTIONS: Drafted by the Pittsburgh Pirates in the 1st round (1st overall) of the 2021 First-Year Player Draft out of Louisville...Signed on July 18, 2021

CURVE CUTS: Henry Davis... Became the seventh catcher selected first overall in the draft, joining Adley Rutschman (2019), Joe Mauer (2001), B.J. Surhoff (1988), Danny Goodwin (1975 and 1971), Mike Ivie (1970) and Steve Chilcott (1960)... Would be the fourth #1 overall draft choice to suit up for the Curve joining RHP Kris Benson (1996 / 2002 rehab with Curve), RHP Bryan Bullington (2002 / 2004 with Curve) and RHP Gerrit Cole (2011 / 2012 with Curve)... Signed with the Pirates on July 18, 2021 for \$6.5 million dollars, approximately \$2 million below the accompanying slot value of \$8.4153 million to allow the team to sign other players in the 2021 draft class... Ranked as one of the top prospects in the 2021 draft: No. 2 at Fangraphs and The Athletic, #4 at Baseball America and ESPN and No. 5 at MLB.com... Parents are Christopher and Andrea Davis, has two sisters Olivia and Morgan... Lists his favorite movie as The Pursuit of Happiness, his favorite athlete as Derek Jeter and his favorite team as the New York Yankees... Played at Fox Lane High School and was ranked as the No. 5 prospect in the state of New York as a senior by Perfect Game ... Is the second player to reach the professional baseball ranks from Fox Lane High School, joining outfielder Darin Mastroianni who played ten seasons in the Blue Jays, Twins Phillies, Nationals and Rangers organization, totaled 136 major league appearances across five seasons with the Blue Jays and Twins...

2021: Joined the FCL Pirates on August 3 and made his professional debut going 2-for-4 with a double, a home run and three runs batted in... Went 1-for-3 with an RBI double in his second game before earning a promotion to High-A Greensboro on August 12... Went 1-for-3 with a walk in his debut with the Grasshoppers... Played six games with Greensboro before suffering a strained oblique that ended his season ...

**COLLEGE:** Earned an arm full of accolades in his junior season at Louisville including First Team All-America Selections by Baseball America and ABCA... Was a finalist for the Buster Posey Award given to the nation's best catcher... Was also a semifinalist for the Dick Howser Trophy, given to the nation's best collegiate player, and the Golden Spikes Award, which is bestowed annually to the best amateur baseball player in the US... Led the Cardinals with a .340 batting average and recorded career-highs in home runs (15) and RBIs (48)... Led the ACC in on-base percentage and ranked in the top ten in the league in batting average, hits, home runs, RBIs, total bases and slugging percentage... Led Louisville to an ACC Championship Game appearance...



#### **CAREER STATISTICS**

YR	CLUB	AVG	G	AB	R	н	2B	3B	HR	RBI	BB	S0	SB	OBP	SLG
21	GCL Pirates Black (Rk.)	.429	2	7	1	3	2	0	1	4	0	2	0	.429	1.143
	Greensboro (A+)	.263	6	19	6	5	0	1	2	3	4	8	1	.375	.684
	2021 Totals (Rk./A+)	.308	8	26	7	8	2	1	3	7	4	10	1	.387	.808
Mile	3 Totals (1 season)	.308	8	26	7	8	2	1	3	7	4	10	1	.387	.808.



# SANTIAGO FLOREZ • PITCHER



HEIGHT/WEIGHT: 6-5/222 BIRTHPLACE: Barranquilla, Colombia BORN: May 9, 2000 ACQUIRED: International Free-Agent (2016)

PERSONAL

BATS/THROWS: Right/Right RESIDES: Barranquilla, Columbia AGE: 21 (Turns 22 on May 9) SCHOOL: N/A

#### **CAREER HIGHS**

IP (START): 7.0 - 6/9/21 (BRD vs. DBT) IP (RELIEF): 5.0 - 6/26/21 (BRD vs. PMB) RUNS ALLOWED: 6, 3x, last - 8/18/21 (GBO vs. BG) STRIKEOUTS: 10-6/2/21 (BRD @ DUN) WALKS: 6-8/1/17 (DSL Pir vs. DSL RGR) MOST HITS: 10, 8/31/21 (GBO vs. HV)

#### **CAREER HIGHLIGHTS**

**CAREER TRANSACTIONS:** Signed by the Pittsburgh Pirates as an international free agent on July 2, 2016

**CURVE CUTS:** Santiago Jesus Florez... Signed for \$150,000 as an International Free Agent after he was clocked at 92 mph as a 16-year-old... Credits former major league shortstop and fellow Colombian Edgar Renteria with helping him along in his career... Names Jacob deGrom as his favorite current player, inspired by his mound presence... Hometown of Barranquilla is a major port city in the northern region of Colombia, near the Caribbe an Sea and along the Magdalena River... City has a population of 1.2 million and is known as "The Golden Gate of Colombia"... In 1919, Barranquilla became home to South America's first-ever airport, Ernesto Cortissoz International Airport... Barranquilla is the hometown of Edgar Renteria, as well as singer Shakira and actress Sofia Vergara...

2021: Split the season between Low-A Bradenton and High-A Greensboro totaling an 8-5 record with a 4.14 ERA... Began the season with low-A Bradenton and turned in dominant work in their starting rotation... Struck out six or more batters in each of his first four starts of the year ... Led the Low-A Southeast in ERA in the month of June with a 1.13 mark, also recorded 29 strikeouts in 24.0 innings... Struck out a career-high 10 batters on June 2 at Dunedin... At the time of his promotion to High-A Greensboro on July 13, ranked first in the Low-A Southeast in ERA (1.37), third in wins (5), third in strikeouts (76), tied-for-first in complete games (2), innings pitched (52.2), batting average against (.165) and WHIP (0.85)... Made 11 appearances, nine starts, with Greensboro and went 3-3 with a 7.53 ERA to finish off the season ... Turned in his best start with the Grasshoppers on August 4 against Hickory, allowing one unearned run, two hits and one walk, in 5.0 inings with seven strikeouts... Struck out seven and picked up the win on August 25 at Ashville... Did not appear in the High-A East Championship series against Bowling Green...

2020: Did not play as a result of COVID-19 pandemic

**2019:** Began the season in Extended Spring Training before joining the Rookie-level Bristol Pirates and made ten turns in their starting rotation... Went 2-2 with a 3.46 ERA with one rain-short-ened complete game... Made his team debut on June 23 and delivered 5.0 scoreless innings with three strikeouts... Held opponents to three runs or less in all but one start... Matched his career-high with seven strikeouts in 6.0 scoreless innings on August 20 at Bluefield... Finished the season tied for the Applalachian League lead in complete games (1) and shutouts (1)...

**2018:** Came stateside and began the season in Extended Spring Training before joining the GCL Pirates for ten starts... Held opponents to a .230 batting average against, good for fourth best among starting pitchers in the GCL... Improved his walk rate (6.4 BB/9 to 4.8/9) and strikeout rate (5.1 K/9 to 7.3 K/9)... Held opponents to a .280 slugging percentage, one of the best marks among Pirates minor leaguers... Fired 6.0 no-hit innings on 7/9 against the GCL Tigers, struck out four and walked three... Struck out a career-high seven batters and picked up the win with 5.0 innings against the GCL Pillies... Finished the season a 3.46 ERA (5 ER / 13.0 IP) in his final three starts...

**2017:** Made his professional debut with the DSL Pirates... Went 2-5 with a 4.56 ERA in 14 starts... Completed 5.0 innings in five different starts...



						1017	1131	105					( ) ( )		
YR	CLUB	W-L	ERA	G	GS	CG	SHO	SV	IP	Н	R	ER	HR	BB	S0
17	DSL Pirates (Rk.)	2-5	4.56	14	14	0	0	0	53.1	43	38	27	2	38	30
18	GCL Pirates (Rk.)	5-2	4.15	10	10	0	0	0	43.1	37	23	20	0	23	35
19	Bristol (Rk.)	2-2	3.46	10	10	1	1	0	41.2	35	19	16	4	21	36
21	Bradenton (A)	5-2	1.37	10	9	2	1	1	52.2	31	10	8	0	14	71
	Greensboro (A+)	3-3	7.53	11	9	0	0	0	43.0	57	37	36	9	21	36
	2021 Totals (A/A+)	8-5	4.14	21	18	2	1	_1	95.2	88	47	44	9	35	107
MiLB	MiLB Totals (4 seasons) 17-		4.12	55	52	3	2	1	234.0	203	127	107	15	117	208

# J.C. FLOWERS • PITCHER



HEIGHT/WEIGHT: 6-3/190 BIRTHPLACE: Orange Park, Florida BORN: May 19, 1998 ACQUIRED: 4th Round (2019)

# PERSONAL

BATS/THROWS: Right/Right RESIDES: Orange Park, FL AGE: 23 (Turns 24 on May 9) SCHOOL: Florida State

# CAREER HIGHS

IP (START): 6.0, 2x, last - 7/24/21 (GBO @ GVL) IP (RELIEF): 4.0 - 6/5/21 (GBO vs. WS) RUNS ALLOWED: 8 - 8/7/21 (GBO vs. HIC) STRIKEOUTS: 8 - 8/28/21 (GBO @ ASH) WALKS: 4 - 7/11/21 (GBO vs. ASH) MOST HITS: 9 - 8/7/21 (GBO vs. HIC)

**AWARDS & HONORS** 

High-A East Pitcher of the Week (May 9, 2021)

# **CAREER HIGHLIGHTS**

**CAREER TRANSACTIONS:** Drafted by the Cincinnati Reds in the 18th round (528th overall) out of high Trinity Christian Academy in Jacksonville, Florida, did not sign and opted to attend Florida State... Drafted by the Pittsburgh Pirates in the 4th round (124th overall)... Signed on July 1, 2019

**CURVE CUTS:** John Carson Flowers III... Signed with the Pirates for \$500,000... Ranked the No. 1 outfielder in Florida in his 2016 class by Perfect Game... Majored in editing, writing & media... Fell in love with baseball at age four after his Dad introduced him to it... Idolized Derek Jeter growing up... Told Rumbunter.com that he prefers playing video games on Playstation over Xbox...

2021: Split the season between Low-A Bradenton and High-A Greensboro... Began the season with Bradenton and went 0-1 with a 2.12 ERA in 17.0 innings and struck out 23 ... Was named the FCL Player of the Week for the week ending May 9 after he went fired two scoreles 3.0 inning outings and struck out seven allowing just two hits and no walks... Shifted into the rotation after four appearances out of the bullpen to start the year, struck out six over 4.0 innings of one run ball in his final start for the Marauders on May 29... Was promoted to High-A Greensboro on June 1... Made his debut with the Grasshoppers on June 5 against Winston-Salem and fired 4.0 scoreless innings in relief to pick up the save ... shifted into the starting rotation for his next nine appearances, completed 5.0 innings or more four times... Led the Grasshoppers to a victory on July 4 at Bowling Green with 6.0 innings of one-run ball and struck out a season-high seven... Threw 6.0 scoreless innings on July 24 at Greenville and picked up a win... Went 1-1 with a 5.68 ERA (8 ER / 12.2 IP) in the month of August ... Set a new season-high with eight strikeouts in relieft on August 26 at Asheville ... Allowed just three runs in 7.1 innings pitched in the month of September, struck out seven ... Started Game Three of the High-A East Championship Series, allowed five runs on eight hits and no walks, but struck out a career-high ten. Grasshoppers rallied for a 6-5 win with a go-ahead single from Blake Sabol in the seventh inning...

2020: Did not play as a result of COVID-19 pandemic

**2019:** Made his professional debut with short-season West Virginia... Made nine appearances, eight starts, and went 0-2 with a 4.30 ERA in 29.1 innings pitched, he struck out 24 batters...

**COLLEGE:** Went 0-0 with 13 saves, a 1.69 ERA (26.2ip /5er) and 25 strikeouts in 23 appearances (one start) as a junior in 2019 with Florida State...Also hit .266 (62-for 233) with 11 doubles, two triples, 13 home runs and 53 RBI in 64 games in 2019...Was named a first-team All-ACC selection as a relief pitcher in 2019 and to the All-ACC Tournament team as an outfielder in 2019...Was a 2017 ACC All-Freshman team selection... Missed about six weeks of his sophomore campaign with a broken jaw...



	CAREER STATISTICS														
YR	CLUB	W-L	ERA	G	GS	CG	SHO	sv	IP	н	R	ER	HR	BB	S0
19	West Virginia (A-)	0-2	4.30	9	8	0	0	0	29.1	33	18	14	5	11	24
21	Bradenton (A)	0-1	2.12	6	2	0	0	0	17.0	11	4	4	1	3	23
	Greensboro (A+)	5-2	4.23	15	11	0	0	1	61.2	64	36	29	6	22	69
	2021 Totals (A/A+)	3.78	21	13	0	0	1	78.2	75	40	33	7	25	92	
												47	12	36	116



# MATT FRAIZER • OUTFIELDER



HEIGHT/WEIGHT: 6-3/217 BIRTHPLACE: Fresno, California BORN: January 12, 1998 ACQUIRED: 3rd Round (2019)

HITS: 4 - 7/22/21 (GBO @ GVL)

RUNS: 3, 3x, last - 7/31/21 (GBO vs. WS)

PERSONAL

BATS/THROWS: Left/Right **RESIDES:** Fresno, California AGE: 24 SCHOOL: Arizona

# CAREER HIGHS

RBI: 5 - 7/22/21 (GB0 @ GVL) STOLEN BASES: 2 - 5/18/21 (GBO @ HIC) HITTING STREAK: 16 games, 5/30 - 6/18/21 HOME RUNS: 2, 2x, last - 7/6/21 (GB0 vs. ASH)

# AWARDS & HONORS

2021 MiLB.com Pittsburgh Organizational All-Star 2021 High-A East Most Valuable Player 2021 Baseball America Pirates Minor League Player of the Year PROSPECT RANKINGS

2022: Baseball America No. 12 / MLB.com No. 10 Pirates Prospect

## CAREER HIGHLIGHTS

CAREER TRANSACTIONS: Drafted by the Pittsburgh Pirates in the 3rd round (95th overall) of the 2019 First-Year Player Draft out of Arizona...Signed on June 11, 2019

CURVE CUTS: Matthew Teran Fraizer (Matt)... Born in Fresno, CA... Last name pronounced "fray-zhurr"... Signed for \$525,000... Father, Terance, was drafted in the 24th round of the 1992 draft by the Oakland Athletics after a collegiate playing career at Fresno State and New Mexico... Has one brother, Jacob, and three sisters, Alyssa. Madeline and Shanti... Jacob played two seasons of baseball at Cal Poly Pomona... Adjusted his swing after the 2019 season to improve his power, telling Mike Persak of the Pittsburgh Post-Gazette: "My contact point was really deep. Generally trying to hit the ball inside my body, which I always thought was correct. Looked at the data, and they said, 'For you to get the most out of your swing, the contact point, have it more out front." -- Adjustment has led to more consistent game power...

2021: Earned the Honus Wagner Player-of-the-Year Award, given to the top minor league playerin the Pirates Organization... Began the season with High-A Greensboro and batted .314/.401/.578 with 14 2B, 3 3B, 20 HR and 50 RBI in 75 games... Led the High-A East in hits (95), walks (43), runs (64), home runs (20) and batting average (.314) at the time of his call-up on August 5, also ranked second in the league in slugging percentage (.578) and second in OPS (.979)... After the season was named the High-A East's Most Valuable Player... Had four on-base streaks of 12 games or longer in Greensboro, three hit streaks of 12+ games... Was one of 18 players in MiLB with 20 HR at the time of his call-up... Had a 15-game on-base streak end in his Double-A debut in game 1 of the doubleheader on 8/6 at Akron... Recorded four straight multi-hit games on 8/6 G2, 8/7, 8/8 and 8/10... Batted .321 with a .359 on-base percentage in August between Greensboro and Altoona, recorded 12 extra base hits in 22 games... Drew a career-high 3 walks on 9/5 at Akron... Recorded 10 multi-hit games in his first 25 games played with Altoona... Finished the season by going 7-for-16 with 3 2B, 1 HR, 3 RBI in four games at Bowie... Won the High-A East Batting title (.314) despite promotion to Altoona on 8/5... Finished the season second in home runs by a Pirates minor leaguer (23), first in hits (133), tied for second in triples (6), tied for second in doubles (26)... Was one of

two players in MiLB with 25+ 2B, 5+ 3B, 20+ HR and 15+ SB... Totaled 37 multi-hit games between Greensboro and Altoona...

2020: Did not play as a result of COVID-19 pandemic

2019: Made his professional debut with short-season West Virginia, batting .221 with six extra base hits in 43 games... Stole five bases in eight tries... Batted .288 with four extra base hits in the month of July, slumped to .193 mark in his final 25 games of the season ...

COLLEGE: Hit .412 (35-for-85) with six doubles, two triples, one home run and 28 RBI in 19 games as a junior in 2019 at the University of Arizona... Was limited because of a broken hamate bone in his wrist started all 19 games in center field prior to that, led the team with 28 RBI at the time of his injury... Became the ninth player ever drafted by the Pirates out of the University of Arizona and the first since Michael Flynn in 2018; also marked the fifth time in the last six years the Pirates drafted a player from the University of Arizona...Hit .300 with three home runs and 60 RBI in 106 games during his three-year career as a Wildcat... Was one of three Wildcats picked in the first three rounds, joining INF Cameron Cannon (43rd overall, Boston) and INF Nick Quintana (47th overall, Detroit)... Same alma mater as former Curve OF Jared Oliva (7th round, 2017)...



## CAREER STATISTICS

YR	CLUB	AVG	G	AB	R	н	2B	3B	HR	RBI	BB	S0	SB	OBP	SLG
19	West Virginia (A-)	.221	43	154	20	34	5	1	0	15	14	38	5	.287	.266
21	Greensboro (A+)	.314	75	303	64	95	14	3	20	50	43	74	14	.401	.578
	Altoona (AA)	.288	37	132	20	38	12	3	3	18	13	34	1	.356	.492
	2021 Totals (A+/AA)	.306	112	435	84	133	26	6	23	68	56	108	15	.388	.552
Mile	3 Totals (2 seasons)	.284	155	589	104	167	31	7	23	83	70	146	20	.362	.477

36

# OLIVER GARCIA • PITCHER



# PERSONAL

AGE: 24



HEIGHT/WEIGHT: 6-3/213 BIRTHPLACE: San Francisco de Macoris, Dominican Republic BORN: January 8, 1998

ACQUIRED: International Free Agent (2015)

CAREE IP (START): 6.0, 2x, last - 8/12/18 (BRS @ JC) IP (RELIEF): 4.0 - 6/27/16 (DSL PIR @ DSL IND) RUNS ALLOWED: 8, 2x, last - 9/5/21 (GBO vs. HV)

(2015) SCHOOL: N/A CAREER HIGHS @ JC) STRIKEOUTS: 8 - 8/12/18 (BRS @ JC)

**RESIDES:** San Francisco de Macoris, Dominican Republic

BATS/THROWS: Right/Right

WALKS: 6 - 6/26/18 (BRS vs. PUL) MOST HITS: 9 - 7/19/18 (BRS vs. BUR)

CAREER HIGHLIGHTS

**CAREER TRANSACTIONS:** Signed by the Pittsburgh Pirates to a minor league deal as an international free agent on October 30, 2015...

CURVE CUTS: Oliver Junior Garcia... Signed on October 30, 2015 by Rene Gayo, Juan Mercado & Christino Valdez...

2021: Worked out of the back end of the bullpen for Manager Kieran Mattison at Greensboro... Went 4-2 with eight saves and a 4.42 ERA in 36 appearances for the Grasshoppers... Eight saves was tied for second-most among Pirates Minor Leaguers... Struck out a career-high 52 batters in 53.0 innings and held opponents to a .231 batting average against... Allowed eight of his ten home runs at typically hitter-friendly First National Bank Field ... Posted a career-high 5.42 BB/9 on the season... Opened the season with a 1.59 ERA (2 ER/11.1 IP) and two saves across his first eight apperances... Struck out a season-high five batters in his longest outing of the season (3.0 IP) on June 12 at Hickory and picked up the win... Pitched a 2.68 ERA in his first 27 appearances of the season through August 10 before allowing 15 earned runs in his final 16.1 innings pitched across ten appearances, sending his ERA to 4.42 to finish the regular season... Finished the season with two scoreless appearances in the High-A East Championship Series against Bowling Green... Threw a scoreless sixth inning in Game Two after Quinn Priester struck out seven in 5.0 innings to aid the Grasshoppers to a series tying 4-2 victory...Struck out a pair in a scoreless seventh inning in the decisive Game Five of the High-A East Championship Series... After the season made five appearances with Gigantes de Carolina of the Puerto Rican Winter League where he allowed nine runs in 5.0 innings across five appearances... Was teammates with several Pirates farmhands: INF Andres Alvarez, OF Bligh Madris, INF Ethan Paul, LHP Oddy Nunez

2020: Did not play as a result of COVID-19 pandemic

**2019:** Made 20 appearances across rookie-level Bristol, short-season West Virginia and single-A Greensboro, going 1-1 with a 2.25 ERA and five saves... First season working out of the bullpen after spending his first three seasons as a starter in the DSL and at rookie-level Bristol... Struck out 33 batters in 28.0 innings pitched, walked just ten... Began the season with Bristol working out of the bullpen and pitched to an 0-1 record and a 2.57 ERA (4 ER / 14.0 IP), struck out 20 before earning a promotion to short-season West Virginia on July 23... Fired five hitless appearances and picked up two saves with the Black Bears... Struck out seven in 6.0 innings pitched... Promoted to single-A Greensboro on August 17 and finished the season working at the back end of the Grasshoppers bullpen... Allowed runs in only two of his six appearances... finished the season with three strikeouts in 2.0 scoreless innings at West Virginia...

**2018:** Made his stateside debut with rookie-level Bristol and made ten starts in the Pirates rotation... Walked a career-high 23 batters in 38.1 innings pitched... Allowed 31 earned runs in 38.1 innings pitched... Threw a career-high 6.0 scoreless innings on July 8 against Princeton, allowed four hits, two walks, hit one batter and struck out four... Completed 5.0 innings in each of his last three starts of the year... Finished the campaign with a quality start at Johnson City, allowing three runs in 6.0 innings pitched.s...

**2017:** Completed 5.0 innings in ten of his 11 outings and was named to the Dominican Summer League's mid-season All-Star Team... Went 2-2 with a 2.15 ERA in 11 starts... Struck out 46 and walked 16 in 54.1 innings pitched... Struck out five or more batters in an outing four times...



YR	CLUB	W-L	ERA	G	GS	CG	SHO	sv	IP	н	R	ER	HR	BB	SO
16	DSL Pirates (Rk.)	4-3	2.61	17	0	0	0	0	41.1	38	20	12	1	17	24
17	DSL Pirates (Rk.)	2-2	2.15	11	11	0	0	0	54.1	44	17	13	0	16	46
18	Bristol (Rk.)	2-4	7.28	10	10	0	0	0	38.1	45	35	31	5	23	28
19	Bristol (Rk.)	0-1	2.57	9	0	0	0	2	14.0	16	5	4	0	4	20
	West Virginia (A-)	0-0	0.00	5	0	0	0	2	6.0	0	0	0	0	2	7
	Greensboro (A)	1-0	3.38	6	0	0	0	1	8.0	4	3	3	0	4	6
	2019 Totals (Rk./A- /A)	1-1	2.25	20	0	0	0	5	28.0	20	8	7	0	10	33
21	Greensboro (A+)	4-2	4.42	36	0	0	0	8	53.0	46	30	26	10	32	52
MiLB	Totals (5 seasons)	13-12	3.73	94	21	0	0	13	215.0	193	110	89	16	98	183



# JAKOB GOLDFARB • OUTFIELDER



HEIGHT/WEIGHT: 6-1/196 BIRTHPLACE: Baltimore, Maryland BORN: June 23, 1996 ACQUIRED: MiLB FA (2021)

HITS: 2 - 6/18/19 (GTF @ BIL) RUNS: 2 - 6/18/19 (GTF @ BIL) HOME RUNS: 1, 3x, last - 8/7/19 (WSX vs. IND)

# PERSONAL

BATS/THROWS: Left/Right RESIDES: Scottsdale, Arizona AGE: 25 (Turns 26 on June 23) SCHOOL: Oregon

## **CAREER HIGHS**

RBI: 4, 2x, last - 8/7/19 (WSX vs. INDB) STOLEN BASES: 1, 2x, last - 7/30/19 (WSX @ ANG) HITTING STREAK: 6 games - 7/22-8/9/19

**CAREER HIGHLIGHTS** 

**CAREER TRANSACTIONS:** Drafted by the Chicago White Sox in the 24th Round (710th overall) of the 2019 First-Year Player Draft out of Oregon... Signed on June 14, 2019... Released by the Chicago White Sox on May 21, 2020... Signed by the Pittsburgh Pirates as a minor league free agent on December 19, 2021...

CURVE CUTS: Jakob Goldfarb... Pursuing a Juris Doctorate at the University of Washington's Law School with an intended graduation of 2023... Signed with the White Sox for a bonus of \$2,500... A 2014 graduate of Desert Mountain High School in Scottsdale, Ariz... A two-year letterman and a captain his senior season at DMHS... Claimed firstteam all-league and second-team all-state honors his senior season after hitting .420 with two home runs... As a junior, hit .333 with five home runs, 20 RBI and nine stolen bases while helping lead Desert Mountain High School to a state championship... Named first-team all-league and all-state honorable mention as a junior... Finished as the runner-up for the New Balance Baseball Game Changer Award

**2021:** Spent the season with the Ogden Raptors of the MLB-Partner Pioneer League... Despite hitting .342, finished the season 25th in the league in batting average (min. 95 AB's)... Ranked second in the league with 24 home runs, fifth with 30 doubles, sixth in runs batted in with 90 and sixth in OPS with a 1.122 mark...

**2020:** Played four games with the independent Chicago Deep Dish in the Frontier League... League created a special City of Champions Cup for the summer of 2020 competing with the Joliet Slammers, Tully Monsters and NERDS Herd... Was managed by 13-year Major Leaguer Glenallen Hill who's son Glenallen Jr. played for the team... All three other managers in the league had MLB experience including Billy Petrick, Scott Spiezio and Corky Miller...

**2019:** In his lone season in the White Sox organization, played 20 games between the Arizona League White Sox and rookie-level Great Falls... Hit three home runs and drove in 11 in 59 at-bats, batted .186...

**COLLEGE:** Finished his career at Oregon as the program's all-time leader in outfield assists with 14... Finished career sixth in school history with 32 doubles... Tied for 10th all-time in walks with 72... Eighth on the list in career hit-by-pitches with 161... 10th all-time in career hits with 161... Three times was named Pac-12 All-Academic Honorable Mention... 2018 All-Pac-12 Honorable Mention after leading the Ducks in ten major offensive categories, hit .308 with six home runs, 13 doubles, 60 hits, and 35 runs scored... In 2019 played both behind the plate and in the outfield starting nine games behind the plate and 26 in the outfield and one as the designated hitter, hit .306 with a .415 onbase percentage, with 20 runs batted in...

				CA	REE	R ST/	ATIS	TICS							
YR	CLUB	AVG	G	AB	R	н	2B	3B	HR	RBI	BB	S0	SB	OBP	SLG
19	Great Falls (Rk.)	.154	14	39	7	6	1	0	1	3	9	13	1	.353	.256
	AZL White Sox (Rk.)	.250	6	20	2	5	0	0	2	8	2	7	1	.348	.550
	2019 Totals (Rk./Rk.)	.186	20	59	9	11	1	0	3	11	11	20	2	.351	.356
20	Chicago Deep Dish (Ind.)	.000	4	8	2	0	0	0	0	1	0	4	0	.111	.000
21	Ogden Raptors (Ind.)	.342	88	351	116	120	30	5	24	90	50	78	45	.461	.661
MiLB	Totals (1 season)	.186	20	59	9	11	1	0	3	11	11	20	2	.351	.356

# NICK GONZALES • INFIELDER



HEIGHT/WEIGHT: 5-9/195 BIRTHPLACE: Vail, AZ BORN: May 27, 1999 ACQUIRED: 1st Round (7th Overall, 2020)

HITS: 4, 4x, last - 8/29/21 (GBO @ ASH)

HOME RUNS: 3 - 8/29/21 (GBO @ ASH)

RUNS: 4 - 8/29/21 (GBO @ ASH)

# PERSONAL

BATS/THROWS: Right/Right RESIDES: Vail, AZ AGE: 22 (Turns 23 on May 27) SCHOOL: New Mexico State Univ.

# CAREER HIGHS

RBI: 8 - 8/29/21 (GBO @ ASH) STOLEN BASES: 1, 7x, last - 9/14/21 (GBO @ HV) HITTING STREAK: 7 games, 8/17-8/24/21

### AWARDS & HONORS

High-A East Player of the Month - August, 2021 High-A East Player of the Week - September 5, 2021 2021 Arizona Fall League Rising Stars Game Selection 2021 MiLB.com Pirates Organizational All-Star 2021 Baseball America No. 51/MLB.com No. 37 overall prospect 2021 Baseball America No. 3/MLB.com No. 1 2B prospect 2022 Baseball America No. 3/MLB.com No. 1 Pirates prospect 2022 Baseball America No. 2/MLB.com No. 1 2B prospect 2022 Baseball America No. 49/MLB.com No. 20 overall prospect

PROSPECT RANKINGS

# CAREER HIGHLIGHTS


**CAREER TRANSACTIONS:** Drafted by the Pittsburgh Pirates in the 1st round (7th overall) of the 2020 First-Year Player Draft out of New Mexico State University...Signed on June 24, 2020

CURVE CUTS: Nicholas Joseph Gonzales...Played on the varsity team at Cienaga High School in Vail, AZ, where he hit. 543 with nine doubles, three triples and four home runs as a senior...His older brother, Daniel, was a star linebacker and captain at the U.S. Naval Academy from 2013-16 and is now a first lieutenant in the U.S. Marines...Was rated by Baseball America as the "Best Hitter for Average" in Pittsburgh's minor league system entering 2021...Was listed as the No. 5 overall draft prospect by both MLB Pipeline and Baseball America before the Pirates selected him seventh overall out of New Mexico State University...Was rated by Baseball America as the third-best "Hitter" and as having the fourth-best "Strike Zone Judgment" among college position players in the 2020 draft...Signed by Pirates scout Derrick Van Dusen for the full slot value: \$\$,432,400

2021: Led the Greensboro Grasshoppers to an appearance in the High-A East Championship series... Was named a post-season All-Star in the High-A East... His .302 batting average was fourth among Pirates minor leaguers (minimum 300 plate appearances)... Ranked fifth among Pirates minor leaguers with 18 home runs... Ranked second in the High-A East in OBP, slugging and OPS and third in batting.... Was placed on the 7-Day IL on May 21 with a fractured finger suffered on the basepaths... Returned on June 25 and went 2-for-5 with a home run and two runs batted in... Had a career-high four hits in a game four different times during the season... Was named the High-A East Player of the Month in August after batting .364 with a .419 on-base percentage with ten doubles, ten home runs and 29 runs batted in... Beginning with the action on August 1, Gonzales racked up the 14th-most total bases (107) in all of Minor League Baseball while hitting at a .344 clip with 12 home runs during his last 38 games of the season... Went 2-for-17 in the High-A East Championship Series with one double and one home run, also drew five walks... After the season, played 19 games with the Peoria Javelinas of the Arizona Fall League and was named to the AFL Rising Stars Team... In 19 games, batted .380 with a .483 on-base percentage...

**2020:** Was a member of the taxi squad at the alternate training site in Altoona... Was listed by MLB.com as the "Best Hitter" in the Pirates minor league system following the season.

**COLLEGE:** Was named the Collegiate Baseball Newspaper National Player-of-the-Year for 2020 and a first-team All-American by Collegiate Baseball after hitting .448 (26-for-58) with three doubles, one triple, 12 home runs and 36 RBI in 16 games for New Mexico State University...Became the highest draft pick in New Mexico State history, surpassing infielder Joey Ortiz' fourth round selection (108th overall) in 2019 by Baltimore...Became the 66th New Mexico State player to be selected in the draft and the 13th since 2010...Owned a nation-best on-base streak of 82 consecutive games at the time the 2020 season was suspended ... Was also named the WAC Preseason Player of the Year...Ranked first in the NCAA in 2020 in home runs (12), runs scored (28), RBI (36) and total bases (67)...Led the nation in batting average (.432) while being named an All-American by six different publications in 2019...Was a 2019 semifinalist for the Golden Spikes Award (nation's best amateur player) while being ranked as the top second baseman in the country by D1Baseball...Collected All-American honors from six different publications in 2019 (D1Baseball, Baseball America, National Collegiate Baseball Writers Association, Perfect Game, Collegiate Baseball Newspaper and ABCA/ Rawlings)...Was a 2019 finalist for the Bobby Bragan Collegiate Slugger Award (best hitter in college baseball)... Hit .432 in 2019; the fifth-best single-season mark in New Mexico State history; also scored the fifth-most runs (80) in a single season in New Mexico State history...Was named the MVP of the Cape Cod League in 2019 after hitting .351 (54-for-154) with 14 doubles, four triples, seven home runs and 33 RBI in 42 games...Was named the Western Athletic Conference Freshman-of-the-Year in 2018 and an all-WAC first-team selection while leading New Mexico State with a .347 average that season (became the first player to earn WAC Freshman-of-the-Year honors at New Mexico State since the school joined the conference)...Led New Mexico State and the WAC with a .596 slugging percentage while being recognized as a Collegiate Baseball Freshman All-American in 2018...Began his career at New Mexico State as a walk-on.



				CA	REE	r st.	ATIS	TICS							
YR	CLUB	AVG	G	AB	R	н	2B	3B	HR	RBI	BB	S0	SB	OBP	SLG
21	Greensboro (A+)	.302	80	324	53	98	23	4	18	54	40	101	7	.385	.565
Mile	3 Totals (1 season)	.302	80	324	53	98	23	4	18	54	40	101	7	.385	.565



# CONNOR KAISER • SHORTSTOP



HEIGHT/WEIGHT: 6-4/195 BIRTHPLACE: Shawnee Mission, Kan. BORN: November 20, 1996 ACQUIRED: 3rd Round (2018)

# PERSONAL

BATS/THROWS: Right/Right RESIDES: Overland Park, Kan. AGE: 25 (Turns 26 on November 20) SCHOOL: Vanderbilt University

# CAREER HIGHS

HITS: 4, 5/30/19 (GBO vs. LWD) RUNS: 2, 22x, last 8/15/21 (ALT @ ERI) HOME RUNS: 2, 4/27/19 (GBO @ HAG) RBI: 5, 5/30/19 (GB0 vs. LWD) STOLEN BASES: 2, 2x, last-7/22/18 (WVBB@WIL) HITTING STREAK: 9 games, 8/16-8/28/18

CAREER HIGHLIGHTS

CAREER TRANSACTIONS: Drafted by the Pittsburgh Pirates in the third round (86th overall) of the 2018 First-Year Player Draft...Signed on June 22, 2018

CURVE CUTS: Connor William Kaiser...Played high school baseball and basketball at Blue Valley West (Kan.) High School and earned three letters in each sport...Captured the 2013 state championship in baseball months after finishing state runner-up in basketball... Earned a Rawlings Gold Glove Award in 2013 after not committing an error in 90 chances for state title team...Placed third in both sports as a senior in 2015...Father, Stan, played college baseball at Fort Hays State and brother, Kyle, played collegiately at Johnson Community College and Neosho Community College...Signed with the Pirates for \$625,000

2021: Began season with Triple-A Indianapolis and went 1-for-9 with one double, two walks, and struck out four times in five games... Transferred to complex on May 13... Transferred to Altoona on July 1... Recorded his first hit with the Curve on 7/6 vs Akron... Smashed a 1st inning Grand Slam off Binghamton RHP Luc Rennie on 7/13... Recorded his first multi-hit game with Altoona on 7/23 at Somerset going 2-for-4... Knocked a go-ahead solo HR in the 8th inning on 7/30 vs Harrisburg... Homered in back-to-back games on 8/8 at Akron and 8/10 at Erie... Picked up a season-high 3 hits on 9/10 vs. Erie... Finished the season batting .195/.280/.322 in 48G with Altoona, played 416 at S5, 7G at 3B and 1G at 2B

### 2020: Did not play as a result of COVID-19 pandemic

**2019:** Spent entire season with Single-A Greensboro...Batted .188 (13/69) through April...Recorded first career multi-homer game on  $4/27 \oplus$  HAG with a solo homer in the first and a three-run shot in the seventh...Landed on the 7-day injured list with a left oblique strain on 5/1 and was out until 5/30...In first game off the injured list on 5/30 vs. LWD, he came a single short of the cycle during a 4-for-5 performance with two doubles, a triple, home run and career-high five RBIs...Batted .183 (13/22) in June, .216 in July (19/23) and .136 (6/44) in August...Clubbed first career grand slam during the second inning on 7/5 vs. LWD...Legged out a fielder's choice that scored Ji-

Hwan Bae in the bottom of the ninth on 8/16 vs. AUG to secure a walk-off, 4-3 win for Greensboro...Went to the 7-day injured list for the second time in 2019 on 8/28 and missed the remainder of the season

2018: Spent first pro season with short-season West Virginia Black Bears...Made professional debut on 6/25 @ AUB and went 1-for-3 with a single in his second at-bat...Drew a bases-loaded, walk-off walk in the bottom of the ninth inning on 7/5 vs. WIL to lift the Black Bears to a 3-2 victory...Hit first pro home run on 8/11 vs. MV...Promoted to Single-A West Virginia Power on 8/15 to take over at shortstop after a hip injury sidelined Oneil Cruz...Hit safely in nine straight games from 8/16-8/28 at a .351 (13/37) clip...Connected on at least one hit in 14 of 16 games with the Power...Blasted a three-run homer for final hit of the season on 9/3 @ CSC

COLLEGE: Played three seasons at Vanderbilt and was teammates with former Curve players Jason Delay and Bryan Reynolds in addition to Kyle Wright, Jeren Kendall, Will Toffey and JJ Bleday...Compiled a .260 batting average with seven homers, 83 RBIs, 25 doubles and three triples in 167 games for the Commodores...After his freshman season, played for the Newport Gulls of the New England Collegiate Baseball League and was named the league's Defensive Player of the Year...Batted .218 in 35 games for Newport...Participated in the Cape Cod League after sophomore season in 2017 and batted .300 over 37 games with Yarmouth-Dennis Red Sox, where he was teammates with fellow Pirates farmhands Chris Sharpe, Daniel Amaral and Jonah Davis...Hit a career-best .293, six homers, 46 RBIs and 14 doubles as a junior in 2018...During Vanderbilt's 19-6 win on 6/3/2018 vs. Clemson, he homered three times and tied an NCAA Tournament record with 10 RBIs...In that contest, Kaiser hit a threerun homer in third, a grand slam in the sixth and a two-run blast in the seventh before an RBI single in the eighth pushed his RBI total to 10...Named 2018 NCAA Clemson Regional MVP...One of four finalist for the NCAA Division I Rawlings Gold Glove Award...Roommate of fellow Pirates farmhand Ethan Paul, who was a ninth round pick in 2019 after he helped the Commodores to the 2019 College World Series championship...Vanderbilt reached Super Regionals in each of his final two seasons (2017-18)



YR	CLUB	AVG	G	AB	R	н	2B	3B	HR	RBI	BB	S0	SB	OBP	SLG
18	West Virginia (A-)	.212	31	104	14	22	2	0	1	9	13	31	7	.303	.260
	West Virginia (A)	.302	16	63	7	19	2	0	1	8	4	15	0	.338	.381
	2018 Totals (A-/A)	.246	47	167	21	41	4	0	2	17	17	46	7	.316	.305
19	Greensboro (A)	.200	79	280	44	56	12	1	7	36	51	77	4	.331	.325
21	Altoona (AA)	.195	48	149	25	29	7	0	4	14	17	42	0	.280	.322
	Indianapolis (AAA)	.111	5	9	1	1	1	0	0	0	2	4	0	.273	.222
	2021 Totals (AA/AAA)	.190	53	158	26	30	8	0	4	14	19	46	0	.279	.316
Mile	3 Totals (3 seasons)	.210	179	605	91	127	24	1	13	67	87	169	11	.314	.317

# WILL KOBOS • PITCHER



HEIGHT/WEIGHT: 6-2/180 BIRTHPLACE: Charlotte, North Carolina BORN: August 3, 1997 ACQUIRED: 19th Round (2018)

# PERSONAL

BATS/THROWS: Right/Right RESIDES: Charlotte, North Carolina AGE: 24 (Turns 25 on August 3) SCHOOL: George Washington

# CAREER HIGHS

IP (START): 5.0, 8x, last - 8/31/19 (GBO @ WV) IP (RELIEF): 3.1 - 8/17/18 (BRS @ BUR) RUNS ALLOWED: 7 - 8/4/18 (BRS @ KNG) STRIKEOUTS: 10 - 8/26/19 (GB0 vs. ROM) WALKS: 4, 3x, last - 7/22/21 (GB0 @ GVL) MOST HITS: 7 - 7/13/19 (WV @ BRK)

# CAREER HIGHLIGHTS

**CAREER TRANSACTIONS:** Drafted by the Pittsburgh Pirates in the 19th round (564th overall) of the 2018 First-Year Player Draft out of George Washington University... Signed on June 13, 2018

**CURVE CUTS:** William Alexander Kobos... Twin brother, Scott, is a pitcher in the Chicago Cubs system, was drafted in the 38th round of the 2017 Draft by Cleveland and did not sign, finished his collegiate career at Coastal Carolina in 2020 before signing with the Chicago Cubs and reached Triple-A lowa in 2021 for three appearances (2.18 ERA in 25 games with Iowa, Tennessee, South Bend and Myrtle Beach)... Scott played college baseball at UNC Asheville... Has two other brothers, Zak and Ben... Attended Myers Park High School in Charlotte, North Carolina, which is just 97 miles from Greensboro's First National Bank Park...

2021: Spent the entire season working out of the bullpen for High-A Greensboro under manager Kieran Mattison... Was his first season working as a reliever after starting in his first two seasons in the Pirates minor league system... Went 6-2 with a 2.16 ERA in 27 apparances and picked up five saves... Struck out a career-high 68 batters in 41.2 innings pitched... Held opponents to a .129 batting average against, allowing just 19 hits throughout the season ... Did not allow an earned run in nine appearances in the month of June, struck out 19 in 15.2 innings pitched and saw just one unearned run cross home... Went 2.0 innings or more in 11 of his first 20 appearances of the season... Finished the year with seven straight scoreless appearances and four saves, struck out 19 batters over his final 8.0 innings pitched... Placed on the 7-Day Injured list on August 25 and missed the rest of the season ... Struck out three or more batters 13 times in 27 appearances... Finished the season sixth in the organization among relievers with 68 strikeouts...

**2019:** Began the season in Extended Spring Training before joining the rotation with short-season West Virginia... Made five starts for the Black Bears and was touched for 13 earned runs in 19.1 innings and recorded a 6.05 ERA... Joined the rotation with single-A Greensboro on July 28 and completed 5.0 innings in six of his seven starts with the Grasshoppers... Fired a hitless start of at least 4.0 innings twice... Struck out a career-high ten batters on August 26 against Rome, allowed one run on two hits and walked four... Finished the season with a 3.54 ERA in 12 starts after allowing just eight earned runs in 34.0 innings (2.12 ERA) with Greensboro to finish the year...

**2018:** Made his professional debut in the swinging between the rotation and bullpen for rookie-level Bristol under Manager Miguel Perez... Was touched for 25 earned runs in 31.2 innings pitched, issued 19 walks and struck out 42... Fired 3.0 scoreless innings on August 13 at Johnson City, struck out five and did not allow a hit... Finished 3.0 innings or more in four outings...

**COLLEGE:** Missed the 2016 season with injury and worked as a reliever in his final two seasons with the Colonials... 2017 ABCA/Rawlings All-East Region Second Team... Named to the 2017 Atlantic 10 All-Academic Team... As a junior, led team with 24 appearances and posted a 4-1 record with three saves... led team with 1.99 ERA across 40.2 innings of work... limited opponents to .188 batting average with 42 strikeouts against just 15 walks... finished conference games with a 17-to-8 strikeout-to-walk ratio... opponents batted just .161 against him in A-10 games

## 2020: Did not play as a result of COVID-19 pandemic

				-							_				
YR	CLUB	W-L	ERA	G	GS	CG	SHO	SV	IP	н	R	ER	HR	BB	<u>S0</u>
18	Bristol (Rk.)	2-2	7.11	14	3	0	0	2	31.2	30	28	25	4	19	42
19	West Virginia (A-)	1-3	6.05	5	5	0	0	0	19.1	23	14	13	2	7	17
	Greensboro (A)	2-3	2.12	7	7	0	0	0	34.0	17	10	8	0	18	41
	2019 Totals (A-/A)	3-6	3.54	12	12	0	0	0	53.1	40	24	21	2	25	58
21	Greensboro (A+)	6-2	2.16	27	0	0	0	5	41.2	19	13	10	4	23	68
MiLB	Totals (3 seasons)	11-10	3.98	53	15	0	0	7	126.2	89	65	56	10	67	168
						•	•			•.	•••	•••		•.	

# GRANT KOCH • CATCHER



HEIGHT/WEIGHT: 6-0/195 BIRTHPLACE: Fayetteville, Arkansas BORN: February 5, 1997 ACQUIRED: 5th Round (2018)

HITS: 3, 3x, last - 8/30/19 (GB0 @ WV)

HOME RUNS: 3 - 8/30/19 (GB0 @ WV)

RUNS: 4 - 8/6/21 (GBO vs. HIC)

# PERSONAL

BATS/THROWS: Right/Right RESIDES: Fayetteville, Arkansas AGE: 25 SCHOOL: Arkansas

# **CAREER HIGHS**

**RBI:** 4, 2x, last - 7/28/21 (GB0 vs. WS) **STOLEN BASES:** 1, 2x, last - 4/30/19 (GB0 vs. ROM) **HITTING STREAK:** 10 games, 4/18-5/4/19

# **CAREER HIGHLIGHTS**

**CAREER TRANSACTIONS:** Drafted by the Pittsburgh Pirates in the fifth round (144th overall) in the 2018 First-Year Player Draft...Signed on July 2, 2018.

**CURVE CUTS:** Last name pronounced "cook"... Signed for \$364,600...Attended Fayettville HS in Fayettville, Arkansas and was ranked a top-500 prospect by Perfect Game before committing to Arkansas...

**2021:** Combined to play 70 games between Greensboro and Altoona, batted .178/.259/.347 with 10 2B, 10 HR and 36 RBI... Was one of 23 Pirates Minor Leaguers to hit at least 10 HR, hit a career-high ten homers... Drove in 4 runs in a game twice... Had a season-long 9-game hit streak from 5/27-6/9 batting: .364/.405 with 2 2B, 2 HR and 10 RBI... Assigned to Altoona on August 10... Made his Double-A debut as the designated hitter on August 12 in game two of the doubleheader at Erie, went 0-for-2... Broke an 0-for-21 stretch to start his Curve career with an RBI single on 8/28 against Richmond...

**2020:** Did not play as a result of COVID-19 pandemic

**2019:** Spent the entire season as the primary catcher for Greensboro and hit eight home runs in 94 games with a .202 batting average... Picked up his first career multi-homer game of his career on August 30, when he hit three in a game against West Virginia... Spent the full season with High-A Greensboro and batted .202/.273/.318 with 15 2B, 8 HR, 34 RBI, 32 BB, 60 K... Batted .164 from July 1 through the end of the season...

**2018:** Made his professional debut with short-season West Virginia and batted .188 with two doubles, one triple, two home runs and drove in 11 runs in 40 games...

**COLLEGE:** Hit .245 (53-for-216) with seven doubles, seven home runs and 35 RBI in 66 games (62 starts) in 2018 with the University of Arkansas... Led all catchers in the SEC with 13 home runs in 2017, which also ranked seventh overall in the conference... Threw out 16 of the 24 runners attempting to steal against him in 2017, which ranked third among all SEC backstops... Took home first-team All-SEC honors in 2017... Helped the Razorbacks reach the College World Series Final where they lost to Adley Rutschman, Steven Kwan and Oregon State University

YR	CLUB	AVG	G	AB	R	н	2B	3B	HR	RBI	BB	S0	SB	OBP	SLG
18	West Virginia (A-)	.188	40	133	10	25	2	1	2	11	22	35	1	.304	.263
19	Greensboro (A)	.202	94	337	39	68	15	0	8	34	32	60	1	.273	.318
21	Greensboro (A+)	.192	54	182	34	35	8	0	9	32	22	51	0	.286	.385
	Altoona (AA)	.130	16	54	4	7	2	0	1	4	2	13	0	.161	.222
	2021 Totals (A+/AA)	.178	70	236	38	42	10	0	10	36	24	64	0	.259	.347
Mile	3 Totals (3 seasons)	.191	352	706	87	135	27	1	20	81	78	159	2	.275	.317



HEIGHT/WEIGHT: 6-3/180 BIRTHPLACE: Clearwater, Fla. BORN: October 15, 1997 ACQUIRED: 2nd Round (2016)

# PERSONAL

BATS/THROWS: Right/Right RESIDES: Tarpon Springs, Fla. AGE: 24 (Turns 25 on October 15) SCHOOL: East Lake (Fla.) High School

# CAREER HIGHS

IP (START): 6.1 - 9/16/21 (ALT @ BOW) IP (RELIEF): 6.0 - 6/30/21 (ALT @ HFD) RUNS ALLOWED: 8 - 8/12/21 (ALT @ ERI)

### STRIKEOUTS: 12, 4/6/18 (WVP vs. GVL) WALKS: 4, 3x, last - 8/28/21 (ALT vs. RIC) MOST HITS: 9, 2x, last - 7/8/21 (ALT vs. AKR)

PROSPECT RANKINGS

2017 Baseball America No. 22/MLB.com No. 16 Pirates prospect 2018 MLB.com No. 26 Pirates prospect 2019 MLB.com No. 20 Pirates prospect 2020 Baseball America No. 15/MLB.com No. 26 Pirates prospect 2021 Baseball America No. 28 Pirates prospect

# CAREER HIGHLIGHTS



CAREER TRANSACTIONS: Drafted by the Pittsburgh Pirates in the second round (68th overall) of the 2016 First-Year Player Draft out of East Lake (Fla.) High School...Signed on June 16, 2016

**CURVE CUTS:** Travis Slayden MacGregor...Attended East Lake (Fla.) High School...Was 7-1 with a 0.92 ERA and 82 strikeouts in 54 innings as a senior...Named Rawlings-Perfect Game Honorable Mention All-American...Same high school as 2009 National League Rookie of the Year Chris Coghlan... Committed to Clemson University before signing with Pirates for \$900,000

**2021:** Spent the entire season in the Altoona rotation, finished the season as the team leader in games started (21), third in innings pitched (90.2), runs allowed (69) and second in K's (88)... Also finished tied for first in the AA-Northeast League in starts (21)... Made his first appearance in a regular season game in 990 days and struck out four straight batters to begin his start against Bowie on 5/5, recorded six strikeouts in 2.1

IP before hitting his pitch limit of 55... Struck out six of seven batters across the second and third inning in his second start of the season on 5/12 at Binghamton, hit his pitch limit after a home run and a single in the fourth inning (68 pitches)... Completed 5.0 innings for the first time since August 2, 2018 on May 19 at Harrisburg... Finished the campaign with his best start of the season, going a career-high 6.1 innings pitched and picked up a season-high 8 strikeouts with no walks. Only run crossed home after he left the game...

2020: Did not play as a result of COVID-19 pandemic

**2019:** Did not pitch...Recovering from Tommy John surgery... Rated by *Baseball America* as the No. 17 prospect in the Pirates' organization after the season and ranked No. 26 by MLB.com

2018: Spent the majority of the season with Single-A West Virginia Power...Allowed one earned run and struck out career-high 12 batters in 5.1 innings in first start on 4/6 vs. GVL...Tossed six scoreless frames with six strikeouts on 4/19 vs. ASH...Struck out at least six batters in five of first six starts of season between 4/6-5/7..Placed on injured list on 5/18...Sent to GCL Pirates for rehab assignment on 6/22... Made two rehab starts with GCL Pirates and allowed two runs in seven total innings between 6/22-6/28...Returned to West Virginia's active roster on 7/3...Allowed one run in five innings in first start off injured list on 7/3 @ HAG...Allowed eight earned runs in 10 innings over next two starts from 7/21-7/28...Yielded just three runs in 12 innings over final three outings of the season from 8/2-8/19...Placed on the injured list on 8/20 and missed the remainder of the season... Regarded by MLB.com as Pittsburgh's No. 21 prospect

**2017:** Spent the entire season with Rookie-level Bristol...Allowed one run in four innings in season debut on 6/23 @ JC...Pitched five scoreless innings and earned only win of the season on 6/28 @ PRN...Allowed at least six runs in three of four starts between 8/5-8/29 and did not last longer than three innings in any of those starts...Yielded six runs in 0.1 innings in fnal start of season on 8/29 vs. BUR...13.50 ERA in four starts at home on the season...Left-handed hitters batted ...392 against him for the year...Rated by *Baseball America* as the No. 31 prospect and No. 20 by MLB.com in the Pirates' organization after the season

	CAREER STATISTICS														
YR	CLUB	W-L	ERA	G	GS	CG	SHO	SV	IP	Н	R	ER	HR	BB	S0
16	GCL Pirates (Rk.)	1-1	3.13	9	9	0	0	0	31.2	29	12	11	1	10	19
17	Bristol (Rk.)	1-4	7.84	12	12	0	0	0	41.1	61	41	36	3	20	32
18	West Virginia (A)	1-4	3.25	15	15	0	0	0	63.2	58	35	23	7	21	74
	GCL Pirates (Rk.)	0-0	2.57	2	2	0	0	0	7.0	6	2	2	1	1	6
	2018 Totals (Rk./A)	1-4	3.18	17	17	0	0	0	70.2	64	37	25	8	22	80
19					DID N	OT PLA	Y - INJU	RED							
21	Altoona (AA)	4-9	6.25	22	21	0	0	0	90.2	92	69	63	13	41	88
MiLB	Totals (4 seasons)	7-18	5.18	60	59	0	0	0	234.1	246	159	135	25	93	219



# FABRICIO MACIAS • OUTFIELDER



HEIGHT/WEIGHT: 6-0/188 BIRTHPLACE: Saltillo, Coahuila, Mexico BORN: March 11, 1998 ACQUIRED: International Free Agent (2018)

# PERSONAL

BATS/THROWS: Right/Right RESIDES: Saltillo, Coahuila, Mexico AGE: 23 (Turns 24 on March 11) SCHOOL: N/A

# CAREER HIGHS

HITS: 4, 4x, last - 6/26/19 (GBO vs. WV) RUNS: 3, 5x, last - 7/14/19 (GBO vs. WV) HOME RUNS: 2, 2x, last - 5/30/21 (GBO vs. WIL) RBI: 8 - 5/30/21 (GBO vs. WIL) STOLEN BASES: 1 - Several Times HITTING STREAK: 10 games, 6/17 - 6/27/21

CAREER HIGHLIGHTS

**CAREER TRANSACTIONS:** Signed by Saraperos de Saltillo of the Mexican League as a free agent on July 24, 2016... Signed by the Pittsburgh Pirates to a minor league deal as an international free agent on February 21, 2018

**CURVE CUTS:** Fabricio Macias... Was one of the youngest players in the Mexican League, playing 73 games for Saraperos de Saltillo in 2017 at age 19, a full ten years younger than the average player in the league...

2021: Began the season with High-A Greensboro and finished the year with Triple-A Indianapolis becoming the second Pirates outfielder to skip Altoona alongside Travis Swaggerty... Aided the Grasshoppers to a dominant start to the season under Manager Kieran Mattison and batted .316 with nine doubles, two triples, six home runs and drove in 38 in 44 games... Was also 5-of-8 stealing bases... Hit two grand slams in the same game on May 30 and set a career-high with eight runs batted in... Set a career-high with a ten game hit streak from June 17-27 in which he hit .439 (18-for-41) with four doubles, one triple, three home runs and drove in nine... Batted .361 in the month of June... Was promoted to Indianapolis after July 4th and made his Indians debut as a pinch-hitter on July 6... Picked up three straight multi-hit games in his third, fourth and fifth games with Indy... Finished the season going 1-for-15 (.067) in the month of September... After the season, played 14 games with Aguilas de Mexicali in the Mexican Pacific Winter League and batted .174...

2020: Did not play as a result of COVID-19 pandemic

**2019:** Finished the season fourth in the South Atlantic League in RBI (79) and hits (132), also tied for sixth in the league in runs scored (72)... Spent the entire season with the Greensboro Grasshoppers under Manager Miguel Perez... Ranked second among all Pirates minor leaguers in RBI (79) and fifth in batting average (.280)... Emerged from a chilly month of April, in which he batted .132 in 18 games, to become one of

the more reliable hitters in the Grasshoppers lineup in May when he batted .347 with seven doubles and four home runs, also drove in 22 runs... Had seven mult-hit games in an eight-game hit streak from May 20 to May 28... Hit seven of his eight home runs in the first two months of the season, hit just one homer in his final 81 games, but drove in 52 runs and stole 14 bases...

**2018:** Split the season between short-season West Virginia and single-A West Virginia in the Pirates organization... Season debut was delayed to allow for contract and visa approval from Major League Baseball... Made his stateside debut on June 21 against State College with short-season West Virginia... Played two games with the Black Bears before a promotion to single-A West Virginia where he played in 40 games and batted .222 with six doubles, two triples and one home runs, also drove in 19 runs... Finished the season with short-season West Virginia and totaled 19 games for the Black Bears going 25-for-77 (.325) at the plate across his two stints in Morgantown...

2017: Spent season with Saraperos de Saltillo in the Mexican League... As one of the league's youngest players at age 19, batted .318 and stole 18 bases in 73 games played... Was more than ten years younger than the average player in the league... 18 stolen bases was tied for tenth-most in the Mexican League... Was teammates with several former major leaguers including RHP Alfredo Aceves, RHP Luis Ayala and OF Melky Mesa...

**2016:** Made his professional debut playing in nine games with Saraperos de Saltillo in the Mexican League... Went 3-for-10 with two runs batted in and two runs scored...



	CAREER STATISTICS														
YR	CLUB	AVG	G	AB	R	Н	2B	3B	HR	RBI	BB	S0	SB	OBP	SLG
18	West Virginia (A-)	.325	19	77	9	25	4	2	0	5	6	12	2	.373	.429
	West Virginia (A)	.222	40	126	22	28	6	2	1	19	14	42	5	.315	.325
	2018 Totals (A-/A)	.261	59	203	31	53	10	4	1	24	20	54	7	.336	.365
19	Greensboro (A)	.280	122	472	72	132	25	3	8	79	28	90	18	.330	.396
21	Greensboro (A+)	.316	44	171	27	54	9	2	6	38	10	41	5	.364	.497
	Indianapolis (AAA)	.245	38	102	13	25	2	0	2	9	4	27	2	.300	.324
	2021 Totals (A+/AAA)	.289	82	273	40	79	11	2	8	47	14	68	7	.340	.432
Mile	3 Totals (3 seasons)	.285	511	1131	184	322	51	12	17	165	72	244	50	.337	.396

# TUCUPITA MARCANO • INFIELDER



HEIGHT/WEIGHT: 6-0/180 BIRTHPLACE: Tucupita, Venezuela BORN: September 16, 1999 ACQUIRED: Trade - SD (2021)

HITS: 4, 3x, last - 8/30/19 (FW vs. SB)

HOME RUNS: 2 - 6/19/21 (ELP vs. SUG)

RUNS: 4 - 8/6/18 (SD2 @ ATH)

# PERSONAL

BATS/THROWS: Left/Right RESIDES: AGE: 22 (Turns 23 on September 16) SCHOOL: N/A

# CAREER HIGHS

RBI: 5 - 6/19/21 (ELP vs. SUG) STOLEN BASES: 2, 6x, last - 8/11/19 (FW @ SB) HITTING STREAK: 10 gms, 2x, last - 7/30-8/11/21

# AWARDS & HONORS

2018 AZL Post-Season All-Star Midwest League Player of the Week (5/5/19) PROSPECT RANKINGS 2022 Baseball America No. 27/MLB.com No. 25 Pirates prospect

# CAREER HIGHLIGHTS

**CAREER TRANSACTIONS:** Signed by the San Diego Padres as an international free-agent on July 2, 2016... Traded by the San Diego Padres to the Pittsburgh Pirates on July 26, 2021 along with RHP Michell Miliano and OF Jack Suwinski for INF Adam Frazier and cash...

CURVE CUTS: Tucupita Jose Marcano... Signed by the Padres for \$320,000 as an International Free Agent ... Named for the city of Tucupita where he grew up, which has a population of approximately 86,000, city is the capital of the Venezuelan state of Delta Amacuro... Tucupita lies on the delta of the Cano Manamo river in the northeastern section of the country and the cities main source of income is eco-tourism; attractions include birds, mammals and reptiles of the delta... Father, Raul Marcano, played professional baseball in the Mexican League in 1994 and 1998 and later played two seasons in the independent Western League with Sonoma County and Feather River in 1999 and 2000, he wrapped up his professional career in the United States after playing 45 games with the Lancaster Barnstormers in the independent Atlantic League in 2005, he hit .235 with three home runs and drove in 19...

**2021:** Entered the season ranked as the No. 9 prospect in the Padres organization according to *Baseball America* and their No. 3 infield prospect behind C.J. Abrams and Ha-Seong Kim... Also ranked by MLB Pipeline as the Padres No. 1 International prospect... Began the season at the Padres Alternate Training Site and shuttled back and forth between the Major League Roster and Triple-A El Paso in the first nine weeks of the season... Made his major league debut on April 1 as a pinch hitter for Keone Kela and drew a walk in his first plate appearance against Stefan Crichton of the Arizona Diamondbacks... Collected his first major league hit on April 6 off Giants reliever Wandy Peralta... Totaled 25 appearances with the Padres going 8-for-44 with three RBI's and drew six walks... Played mostly at second base... Played 45 games with

triple-A El Paso and batted .273 with a .366 on-base percentage, hit six home runs and drove in 27, was also 4-of-8 stealing bases... Batted .149 in the month of May, but bounced back in a big way in the month of June when he hit .417 with four homers and 18 RBIs, also drew 14 walks - good for a .506 on-base percentage... Hit a career-best seven homers over the course of the season, six of them came with El Paso... Traded by the San Diego Padres to the Pittsburgh Pirates on July 26, 2021 along with RHP Michell Miliano and OF Jack Suwinski for INF Adam Frazier and cash... Was assigned to Triple-A Indianapolis followgin the trade... Recorded a 10-game hit streak that began in his third game with the Indians... Picked up a hit in 14-of-16 games stretching from August 28 to September 19...

**2020:** Spent the season at the Padres' alternate training site in the 60-man player pool... Had his contract selected and was added to the 40-man roster on November 20, 2020...

**2019:** Spent the season with High-A Fort Wayne in the Padres organization, batted .270 with a .323 on-base percentage, also recorded a career-high 19 doubles while playing in a career-high 111 games for the Tin Caps... Was also 15-of-31 stealing bases... Batted .341 in 21 games during the month of May, picked up a hit in 18-of-21 games... Was ranked by *Baseball America* as the No. 18 prospect in the Padres system after the season...

**2018:** Came stateside for the first time appearing with th rookie-level Arizona League Padres and short-season Tri-City... Totaled a .366 average and a .450 onbase percentage, also stole 15 bases in 22 attempts...

YR	CLUB	AVG	G	AB	R	н	2B	3B	HR	RBI	BB	S0	SB	OBP	SLG
17	DSL Padres (Rk.)	.206	49	170	17	35	4	2	0	15	34	15	10	.337	.253
18	AZL Padres (Rk.)	.395	35	124	33	49	4	1	0	17	26	10	10	.497	.444
	Tri-City (A-)	.314	17	70	12	22	1	2	1	9	4	6	5	.355	.429
	2018 Totals (Rk./A-)	.366	52	194	45	71	5	3	1	26	30	16	15	.450	.438
19	Fort Wayne (A)	.270	111	460	55	124	19	3	2	45	35	45	15	.323	.337
21	El Paso (AAA)	.273	45	172	31	47	7	2	6	27	27	26	4	.366	.442
	Indianapolis (AAA)	.230	48	183	29	42	4	1	1	12	26	33	8	.325	.279
	2021 Totals (AAA/AAA)	.251	93	355	60	89	11	3	7	39	53	59	12	.345	.358
MiLB	Totals (4 seasons)	.271	305	1179	177	319	39	11	10	125	152	135	52	.354	.348



# WILL MATTHIESSEN • OUTFIELDER



HEIGHT/WEIGHT: 6-7/220 BIRTHPLACE: Tualitin, Oregon BORN: January 9, 1998 ACQUIRED: 6th Round (2019)

# PERSONAL

BATS/THROWS: Right/Right RESIDES: Vancouver, Washington AGE: 24 SCHOOL: Stanford

### **CAREER HIGHS**

HITS: 3, 9x, last - 9/7/21 (GBO @ JS) RUNS: 3, 3x, last - 9/8/21 (GBO @ JS) HOME RUNS: 2 - 7/2/19 (WV @ AUB) RBI: 6, 2x, last - 8/15/21 (GB0 @ WS) STOLEN BASES: 1, 3x, last - 8/8/21 (GB0 vs. HIC) HITTING STREAK: 9 games, 8/8 - 8/18/21

AWARDS & HONORS

High-A East Offensive Player of the Week (8/15/21)

# CAREER HIGHLIGHTS

**CAREER TRANSACTIONS:** Drafted by the Pittsburgh Pirates in the sixth round (184th overall) of the 2019 First-Year Player Draft out of Stanford...Signed on June 17th, 2019


CURVE CUTS: William Joseph Matthiessen... last name pronounced "ma-THIGH-issen"... Would be just the third position player in franchise history to stand at 6'6" or taller, would match Oneil Cruz as the tallest position player in franchise history at 6'7"... A two-way player at Stanford University, has made just one appearance on the mound as a professional.... Graduated with a degree in Management Science & Engineering... Signed for \$261,200... Attended West Linn High School in West Linn, Oregon... Was ranked the No. 1 3B recruit in the state of Oregon and No. 5 overall by Perfect Game as a high school senior... Was also a three-time state champion and twotime all-league selection in basketball at West Linn... Has an older sister, Hannah, and a younger sister, Claire... Two uncles rowed at Cal... Grandmother, Dorothy Hughes Matthiessen, was the No. 1 ranked tennis player in the world for her age group (75+) in 2010... Grandfather, John, played soccer and rugby at Yale ...

2021: Began the season with low-A Bradenton before aiding high-A Greensboro to an apperance in the High-A East Championship Series... Smashed a career-best 15 home runs, was one of 15 Pirates minor leaguers to hit at least 15 home runs on the season... Finished the season third among Pirates minor leaguers with 76 RBIs ... Recorded the first 6-RBI game in Marauders history on May 20 when he went 3-for-4 with two doubles and a home run... Was promoted to Greensboro the next day after he batted .256 in 12 games for Bradenton to start the year... Spent the majority of the season starting at first base for Greensboro, but also made 11 apperances in right field... Got off to a slow start with the Grasshoppers batting .188 in his first 39 games before finishing the year with a .299 average over his final 39 games in the regular season... Hit eight home runs and batted .279 with 32 RBIs in 23 games in the month of August, his 32 RBIs led all of Minor League Baseball... Pitched one inning on August 6 vs. Hickory, allowed 6 runs (5 earned) on four hits, 1 HR, 1 BB, but still picked up the victory after hitting a walk-off grand slam in the bottom of the 12th inning to aid the Grasshoppers to a 15-14 win over the Crawdads... Batted .391 with three home runs and drove in 15 to earn High-A East Player of the week honors for the week ending August 15... Went 4-for-19 (.211) with two home runs and three walks in the High-A East Championship Series against Bowling Green ...

**2020:** Did not play as a result of COVID-19 pandemic

**2019:** Made his professional debut with short-season West Virginia... Batted .220 with ten extra base hits in 45 games... Picked up his first career multi-homer game in just his sixth game with West Virginia, knocked two homers on July 2 at Auburn...

**COLLEGE:** Hit .322 (67-for-208) with 12 doubles, 12 home runs and 52 RBI in 57 games in 2019... Also went 6-2 with one save and a 3.71 ERA (53.1ip/22er) and 55 strikeouts in 15 appearances (eight starts) as a junior in 2019 with Stanford... Was named to the 2019 Pac-12 all-conference team as a pitcher/ infielder... Was also named a Third Team All-American by the American Baseball Coaches Association (ABCA)... Became the seventh player to be selected by the Pirates out of Stanford... Was a 2019 finalist for the John Olerud Award, which is annually awarded to the best two-way player in college baseball... Helped lead the Cardinals to a 45-14 record and an appearance in the NCAA Super Regionals where they fell to host Mississippi State in the opening round...



	CAREER STATISTICS														
YR	CLUB	AVG	G	AB	R	н	2B	3B	HR	RBI	BB	S0	SB	OBP	SLG
19	West Virginia (A-)	.220	45	159	21	35	5	1	4	19	18	46	2	.303	.340
21	Bradenton (A)	.256	12	39	6	10	3	1	2	11	12	21	0	.431	.538
	Greensboro (A+)	.245	77	277	51	68	14	0	13	65	30	107	1	.319	.437
	2021 Totals (A/A+)	.247	89	316	57	78	17	1	15	76	42	128	1	.335	.449
MiLE	8 Totals (2 seasons)	.238	134	475	78	113	22	2	19	95	60	174	3	.325	.413

# TREY McGOUGH • PITCHER



HEIGHT/WEIGHT: 6-3/195 BIRTHPLACE: Johnstown, Pennsylvania BORN: March 29, 1998 ACQUIRED: 24th Round (2019)

# PERSONAL

BATS/THROWS: Left/Left RESIDES: Johnstown, Pennsylvania AGE: 23 (Turns 24 on March 29) SCHOOL: Mount St. Mary's

### CAREER HIGHS

IP (START): 7.0, 3x, last - 9/12/21 (ALT vs. ERI) IP (RELIEF): 4.0 - 8/27/19 (WV @ SC) RUNS ALLOWED: 5, 3x, last - 8/31/21 (ALT@AKR) **STRIKEOUTS:** 9, 7/2/21 (ALT @ HFD) **WALKS:** 3, 2x, last, 6/12/21 (ALT vs. AKR) **MOST HITS:** 8 - 8/31/21 (ALT @ AKR)

# **AWARDS & HONORS**

2021 Altoona Curve Pitcher of the Year

# **CAREER HIGHLIGHTS**

**CAREER TRANSACTIONS:** Drafted by the Pittsburgh Pirates in the 24th round (724th overall) of the 2019 First-Year Player Draft out of Mount St. Mary's...Signed on June 12, 2019

**CURVE CUTS:** Trey Scott McGough... Last name pronounced "muh-GO"... Native of Johnstown, PA, graduate of Ferndale H.S where he was one of 58 students in his graduating class... Also played hockey growing up at Galactic Ice (located on the other side of Lakemont Park) in Altoona... Lived at home in Johnstown when he was sent home from Pirates Spring Training in the spring of 2020 then spent two months of the winter training in April 2021... Was the first player from Mount St. Mary's to be drafted since Ivor Hodgson and Mike Gioioso in 2007... Close friends with RHP Braxton Roxby who was signed by the Cincinnati Reds out of the University of Pittsburgh at Johnstown in the summer of 2020. He began the 2021 season at High-A Dayton and recorded a 1.30 ERA in 21 relief appearances before being called up to Double-A Chattanooga on July 24, 2021...

2021: Named the Altoona Curve Pitcher of the Year... Finished the season third among Pirates minor league players with a 3.19 ERA (minimum 90.0 innings pitched)... Ranked eighth in AA-Northeast League in IP (95.0)... Was one of four Pirates minor leaguers to throw 100+ IP during the regular season with 113.0 IP - joining former Curve pitchers James Marvel (117.2), Beau Sulser (116.0) and Osvaldo Bido (101.1)... Began the season with High-A Greensboro and recorded a 0-0 record with a 2.00 ERA in 6 appearances, 1 start... Allowed a solo home run in his season debut against Hickory on 5/4... Allowed three runs in 3.0 innings on 5/11 vs Rome... Unscored upon in 4-of-6 outings... Made his first start of the season on 5/23 at Hickory and fired 5.0 scoreless innings allowing 3 hits, 0 walks and 1 strikeout on 54 pitches/34 strikes... Made his Double-A debut on 6/4 at Richmond, struck out 2 and retired the side in order in the first and third innings, had a season-high six strikeouts in 3.2 innings pitched... Surrendered three runs on three hits in the second inning and a solo home run in the third inning of his start on 6/12 against Akron, retired 9-of-10 batters following the home run and completed five innings despite suffering the defeat... Threw 34 of his first 39 pitches for strikes on 6/18 at Erie, lasted a season-long 5.2 innings in a 4-2 defeat in which Spencer Torkelson hit a go-ahead two-run homer off Oddy Nunez in the eighth inning. Retired eight straight batters after allowing a sacrifice fly in the third inning before allowing back-to-back hits and a sac fly to Dillon Dingler to end his outing... Delivered a career-high 6.0 innings and did not walk a batter in his second straight start on 6/23 vs. Harrisburg... Struck out a career-high 9 batters in a rain-short-

ened victory on 7/2 at Hartford... Retired the final six batters he faced in his start on 7/9 against Akron in the first game of the doubleheader... Fired a career-high 7.0 innings on 7/15 vs Binghamton, needed 10 pitches or less to retire the side in the 1st, 2nd, 4th and 5th and induced two double play balls. Curve lost 4-3 when Binghamton scored 3 times in the 8th off John O'Reilly... Overcame 3 runs across the first two innings to complete 5.0 innings and earn the win on 7/22 at Somerset... Picked up a second straight win on 7/27 vs Hara 3-0 record with a 2.89 ERA (9 ER / 28.0 IP) in the month of July, had the best ERA among Double-A Northeast League Pitchers that made 5 starts in July... Failed to complete 5.0 innings for the first time in 11 starts on 8/13 at Erie, a start cut short by a :36 minute rain delay in the top of the fifth inning... Matched his career-high with 7.0 scoreless innings on 8/19 against Somerset, allowed just one man into scoring position during the outing. Combined with Cam Alldred for Altoona's third shutout win of the season ... Retired 10 straight batters between an RBI 2B in the 3rd and a walk in the 6th inning on 8/25 against Richmond, finished his outing allowing a base hit and ground-ruled double... Surrendered a career-high 8 hits in the shortest start of his professional career (2.0 innings) on 8/31 at Akron... Matched his career-high with 7.0 scoreless innings in the final game at PNG Field on 9/12 vs. Erie... Finished his season with his team-best seventh quality start of the season...Had a 15.2 consecutive scoreless inning streak broken in the fifth inning, second-longest streak by a Curve Pitcher... Picked up eight strikeouts marking the fifth straight game that Altoona had a 7-strikeout performance in the series against Bowie...

2020: Did not play as a result of the COVID-19 pandemic

**2019:** Made 18 relief appearances between Rookie-level Bristol and Short-Season West Virginia, going 3-1 with a 3.86 ERA and recording one save... Threw scoreless outings in 6-of-7 appearances to begin his professional career... Struck out five batters across three innings in his final outing for Bristol... Was promoted to West Virginia on 7/29 and allowed 2 runs in 1.0 innings in his debut on 7/30 at Staten Island... Allowed five runs in two outings (8/4 at Hudson Valley and 9/1 at Mahoning Valley), allowed 3 runs total in other 13.1 innings pitched for WV...

**COLLEGE:** Went 3-4 with a 4.74 ERA (68.1ip/36er) and 60 strikeouts in 12 appearances as a junior in 2019 at Mount St. Mary's... Led the team in innings pitched (76.1ip), strikeouts (62) and complete games (four) in 2018... Was named to the All-Northeast Conference first-team in 2018 and All-NEC Second Team in 2019... Majored in Mathematics...

				CA	REEF	R ST/	ATIST	<b>ICS</b>							
YR															
19	Bristol (Rk.)         2-0         1.04         9         0         0         1         17.1         13         3         2         0         5         26           Wort Viewing (A.)         1         1         70.4         9         0         0         1         17.1         13         3         2         0         5         26           Mort Viewing (A.)         1         1         70.4         9         0         0         1         17.1         13         3         2         0         5         26           Identification         1         1         70.4         9         0         0         1         17.1         13         3         2         0         5         26           Mort Viewing (A.)         1         7         0         0         0         0         1         17.1         13         3         2         0         5         26           Mort Viewing (A.)         1         7         0         0         0         0         1         1         1         2         2         4         15														
	West Virginia (A-)	1-1	7.04	9	0	0	0	0	15.1	18	13	12	2	4	15
	2019 Totals (Rk./A-)	3-1	3.86	18	0	0	0	1	32.2	31	16	14	2	9	41
21	Greensboro (A+)	0-0	2.00	6	1	0	0	0	18.0	12	4	4	1	4	13
	Altoona (AA)	6-5	3.41	18	18	1	0	0	95.0	89	39	36	7	21	77
	2021 Totals (A/AA)	6-5	3.19	24	19	1	0	0	113.0	101	43	40	8	25	90
MiLB	Totals (2 seasons)	9-6	3.34	42	19	1	0	1	145.2	132	59	54	10	34	131



# ENMANUEL **MEJIA • PITCHER**



HEIGHT/WEIGHT: 5-11/185 BIRTHPLACE: Bonao, Dominican Republic BORN: December 22, 1998 ACQUIRED: International Free-Agent (2019)

# PERSONAL

BATS/THROWS: Right/Right RESIDES: AGE: 23 (Turns 24 on December 22) SCHOOL: N/A

# **CAREER HIGHS**

IP (START): N/A

IP (RELIEF): 2.1, 2x, last - 6/18/21 (BRD @ TAM) RUNS ALLOWED: 5 - 8/19/19 (WV vs. WIL) STRIKEOUTS: 6 - 8/8/19 (WV @ WIL) WALKS: 2, 4x, last - 8/14/19 (WV @ BAT) MOST HITS: 8 - 8/19/19 (WV vs. WIL)

# **AWARDS & HONORS**

MiLB.com 2021 Pittsburgh Organizational All-Star

# CAREER HIGHLIGHTS

**CAREER TRANSACTIONS:** Signed by the Pittsburgh Pirates as an international free-agent on February 20, 2019

CURVE CUTS: Enmanuel Mejia... Signed at age 20...

2021: Split the season between low-A Bradenton and high-A Greensboro working out of the backend of the bullpen... Finished the season tied for 12th among Pirates relievers in strikeouts with 53... Opened the season in dominating fashion with low-A Bradenton allowing four unearned runs in 26.1 innings pitched... Assigned to Bradenton on May 21 after opening the year in Extended Sping Training... Allowed an unearned run in his season debut and then ripped off 17 straight scoreless appearances allowing just eight hits (.119 batting average against), 14 walks and struck out 25 batters in 20.0 innings... Was promoted to high-A Greensboro on August 10... At the time of his promotion ranked first in the low-A Southeast in saves with eight... Allowed his first earned runs of the season in his 27th appearance of the season on August 31 at Hudson Valley when he allowed two solo home runs in relief... August 31 also marked his fourth straight appearance without issuing a walk, the longest stretch of his season without a walk (5.1 innings pitched)... Struck out 12 in 7.0 innings in the month of September and allowed three unearned runs on five hits and six walks... Made three appearances in the High-A East Championship Series against Bowling Green, went 0-1 with a 1.80 ERA (1 ER / 5.0 IP)... Suffered the loss in Game One after allowing three runs, one earned, in the ninth inning of a 10-8 defeat for the Grasshoppers... Fired two scoreless innings and picked up a hold with five strikeouts and just one hit allowed in Greensboro's Game Three Win... Also delivered two scoreless innings in relief in the decisive Game Five defeat with three strikeouts... After the season made nine appearances with Gigantes del Cibao of the Dominican Winter League where he went 1-0 with a

4.15 ERA (4 ER / 8.2 IP) allowed 12 hits and walked three, struck out five...

**2020:** Did not play as a result of COVID-19 pandemic

**2019:** Made his Pirates debut in the Dominican Summer League... Led the DSL with seven saves... Struck out 37 batters in 20.2 IP (16.1 K/9), allowed just ten hits and seven walks, good for a 0.823 WHIP... Did not allow an extra base hit all season...



				CA	REEF	R STA	TIST	ICS							
YR															
19	DSL Pirates (Rk.)	2-1	1.74	18	0	0	0	7	20.2	10	6	4	0	7	37
21	Bradenton (A)	4-1	0.00	21	0	0	0	8	26.1	15	4	0	0	17	35
	Greensboro (A+)	1-1	1.10	11	0	0	0	1	16.1	11	7	2	2	10	18
	2021 Totals (A/A+)	5-2	0.42	32	0	0	0	9	42.2	26	11	2	2	27	53
MiLE	3 Totals (2 seasons)	7-3	0.85	50	0	0	0	16	63.1	36	17	6	2	34	90

# CRISTOFER MELENDEZ • PITCHER





HEIGHT/WEIGHT: 6-3/226 BIRTHPLACE: Azua, Dominican Republic BORN: September 16, 1997 ACQUIRED: Trade - SD (2018)

# PERSONAL

BATS/THROWS: Right/Right RESIDES: Azua, Dominican Republic AGE: 24 (Turns 25 on September 16) SCHOOL: N/A

# **CAREER HIGHS**

IP (START): 7.0 - 7/24/18 (DSL CWS @ DSL BAL) IP (RELIEF): 5.0 - 7/18/18 (DSL CWS @ DSL CIN) RUNS ALLOWED: 8-6/27/17 (DSL HOU @ DSL CHC) STRIKEOUTS: 11, 8/4/18 (DSL CWS @ DSL BAL) WALKS: 5, 7/7/17 (DSL HOU @ DSL CLE/MIL) MOST HITS: 6, 2x, last 7/5/18 (DSL CWS @ DSL CIN)

CAREER HIGHLIGHTS

**CAREER TRANSACTIONS:** Signed by the Houston Astros to a minor league contract as an International Free Agent on July 7, 2014... Released by the Houston Astros on August 25, 2017... Signed by the Chicago White Sox to a minor league contract on April 3, 2018... Claimed by the San Diego Padres off waivers on December 13, 2018... Traded from the San Diego Padres to the Pittsburgh Pirates for cash on December 13, 2018... Re-signed with the Pirates on a minor league contract on

**CURVE CUTS:** Cristofer Melendez... Resides in Azua, a city of approximately 128,000 residents on the southern shore of the Dominican Republic... Azua is one of the oldest European settlements in the Americas, first settled by Diego Velazquez de Cueller in 1504... Maikel Franco and Yennsy Diaz both hail from Azua...

**2021:** Finished the season tied for seventh in the AA-Northeast League in Saves (7)... Began the season with High-A Greensboro, went 0-0 with a 2.00 ERA in 6 games before promotion on 6/1 when Yerry De Los Sandebut on 5/6 vs. Hickory in a 2.0 innings, struck out 5... Retired all six batters he faced on 5/26 vs. Wilmington in his final outing with the Grasshoppers... Made his Double-A debut on 6/5 at Richmond, retired 4 in a row after the first man reached on an error... Has showcased a fastball at 100 mph in several appearances with the Curve... Struck out a season-high 4 batters in a 2-inning save on

7/6 vs Akron... Turned in a 7.0 inning scoreless streak from July 10 to July 29... Curve were 18-10 in games he pitched in... Struck out 35 batters over his last 25.1 IP (21 G)... After the season, made one appearance with Tigres del Licey of the Dominican Winter League and allowed two runs...

2020: Did not play as a result of COVID-19 pandemic

**2019:** Spent the entire campaign with Single-A Greensboro and went 2-3 with a 5.13 ERA in 28 games... Began the season in Extended Spring Training and joined the Grasshoppers in mid-May... Struck out 76 batters in 47.1 IP... Recorded a 1.69 ERA in 6 appearances in June and struck out 19 batters in 10.2 IP... Struck out 33 batters in 18.0 innings in August...

**2018:** In his lone season in the Chicago White Sox system, pitched in the Dominican Summer League for the fourth straight year... Ranked first in the Dominican Summer League in strikeouts, sixth in ERA and second in batting average against (.158); also ranked first among starters in batting average against (.137) and second among starters in strikeouts per 9.0 innings (11.53)....



### CAREER STATISTICS YR CLUB W-L ERA G GS CG SH0 SV IP Н R ER HR BB **SO** 19 35 32 93 76 13 DSL Astros (Rk.) DSL Astros (Rk.) 2-4 2.78 3.86 22.2 35.0 20 34 10 17 14 18 15 0 0 0 2 7 í5 14 17 16 1 37 39 17 0-3 7.68 3 õ 0 0 3 36.1 DSL Astros (Rk.) 39 31 2 27 22 29 2 18 DSL White Sox (Rk.) 4-4 1.54 15 11 0 0 70.1 12 1 28 19 Greensboro (A) 2-3 0-0 5.13 2.00 28 Ω 0 0 47.1 35 27 2 26 2 1 4 Greensboro (A+) n 9 N 6 21 21 6 1 3-3 4.41 28 ŏ ŏ ŏ 7 32.2 21 16 ż 18 39 Altoona (AA) 2021 Totals (A+/AA) 3-3 3.89 34 0 0 41.2 18 20 52 307 MiLB Totals (6 seasons) 15-19 3.91 125 14 Ω 15 253.1 192 140 110 12 133 n



# MITCHELL MILLER • PITCHER



HEIGHT/WEIGHT: 6-6/185 BIRTHPLACE: Loganville, Georgia BORN: June 13, 1997 ACQUIRED: MiLB Free Agent (2021)

# PERSONAL

BATS/THROWS: Left/Left RESIDES: AGE: 24 (Turns 25 on June 13) SCHOOL: West Texas A&M

# **CAREER HIGHS**

IP (START): 7.0 - 7/24/18 (DSL CWS @ DSL BAL) IP (RELIEF): 5.0 - 7/18/18 (DSL CWS @ DSL CIN) RUNS ALLOWED: 8-6/27/17 (DSL HOU @ DSL CHC) STRIKEOUTS: 11, 8/4/18 (DSL CWS @ DSL BAL) WALKS: 5, 7/7/17 (DSL HOU @ DSL CLE/MIL) MOST HITS: 6, 2x, last 7/5/18 (DSL CWS @ DSL CIN)

CAREER HIGHLIGHTS

**CAREER TRANSACTIONS:** Drafted by the Los Angeles Angels in the 31st round (931st overall) of the 2018 First-Year Player draft and did not sign... Signed by the Pirates as a minor league free agent on December 17, 2021...

**CURVE CUTS:** Jonathan Mitchell Miller... Spent his final two collegiate seasons at Division-II West Texas A&M after making ten appearances in two seasons at Clemson University... Attended Loganville High School in Georgia... A multi-time all-state selection and Under Armour All-American as a senior in high school, Miller ranked as the 273rd ranked draft prospect in the 2016 draft according to Baseball America... Chose to transfer to have more opportunity to play and because his family moved to Texas... Was originally committed to pitch at Mississippi State before being granted a release from his National Letter of Intent and committing to pitch at Clemson...

**2021:** Spent the season with the Ogden Raptors of the MLB-partnered Pioneer League... Made 23 appareances, 13 starts, and went 5-4 with a 5.71 ERA... Struck out 86 batters in 69.1 innings pitched, also issued 38 walks... Finished the season ranked eighth in the league in strikeouts...

**COLLEGE:** Spent two seasons at Clemson where he made ten appearances in two seasons... Went 3-0 with a 4.91 ERA in 15 appearances and two starts, picked up one save, in 22.0 innings pitched, struck out 39 batters in 2019 at West Texas A&M... Had his 2020 season end after 10 appearances for the Buffs due to the COVID-19 Pandemic, went 1-1 with a 1.86 ERA (3 ER / 9.2 IP), struck out 13 and walked 11... Spent two summers in the Cape League with the Falmouth Commodores.... During his first season in the Cape with the Commodores in 2017, Miller went 1-1 with two saves in 10 appearances with one start... The talented lefty had a 2.57 ERA with an opponent batting average of .173, striking out 29 batters with just seven walks in 21.0 innings of work as he was selected to the Cape Cod League All-Star Game

				CA	AREEF	R STA	TIST	ICS							
YR	CLUB	W-L	ERA	G	GS	CG	SHO	sv	IP	н	R	ER	HR	BB	S0
21	Ogden (Ind.)	5-4	5.71	23	13	0	0	0	69.1	76	57	44	8	38	86
MiLB	Totals (1 seasons)	5-4	5.71	23	13	0	0	0	69.1	76	57	44	8	38	86

# **100-STRIKEOUT SEASONS**

1999	Brian O'Connor (106) Bronson Arroyo (100)
2000 2002	John Grabow (109) Aaron Burnside (122)
2004	Justin Reid (108) Ian Snell (142) Mike Connolly (103)
	Bryan Bullington (100)
2010	

2011	Jeff Locke (114)
2013	
	Jameson Taillon (106)
2015	Chad Kuhl (101)
2016	
	Clay Holmes (101)
2017	Austin Coley (114)
	J.T. Brubaker (109)
2018	

# CARMEN MLODZINSKI • PITCHER



HEIGHT/WEIGHT: 6-2/232 BIRTHPLACE: Hilton Head Island, South Carolina BORN: February 19, 1999

ACQUIRED: Competitive Balance A Round (2020)

PERSONAL

BATS/THROWS: Right/Right RESIDES: Hilton Head, South Carolina AGE: 23 SCHOOL: South Carolina

# **CAREER HIGHS**

IP (START): 6.0, 2x, last - 7/3/21 (GBO @ BG) IP (RELIEF): 2.0 - 10/3/21 (IND vs. NAS) RUNS ALLOWED: 5-7/3/21 (GBO @ BG) STRIKEOUTS: 9, 6/26/21 (GB0 vs. GVL) WALKS: 4, 2x, last - 7/10/21 (GB0 @ ASH) MOST HITS: 6, 2x, last - 6/19/21 (GB0 @ WS)

# **PROSPECT RANKINGS**

2021 Baseball America No. 10 / MLB.com No. 10 Pirates Prospect 2022 Baseball America No. 10 / MLB.com No. 14 Pirates Prospect

# CAREER HIGHLIGHTS

**CAREER TRANSACTIONS:** Drafted by the Pittsburgh Pirates in the first competitive balance round (431st overall) of the 2020 First-Year Player Draft out of South Carolina...Signed on July 2, 2020

CURVE CUTS: Carmen Alexander Mlodzinski... Last name pronounced "ma-JINSK-ee"... Parents are Holly and Tim... After using a powerful sinking fastball at South Carolina, has adopted a more traditional four-seam fastball as a pro... Change has helped his fastball play better off of his cutter, slider and changeup... Was rated by MLB.com as the No. 21 prospect in the 2020 draft... Signed with the Pirates for \$2,050,000 ... Was ranked as the top prep player in the state of South Carolina in 2017 by Perfect Game ... Grew up playing shortstop before beginning to pitch during his junior year at Hilton Head (SC) High School... Was the South Carolina 4A Player-of-the-Year in 2017 despite having his season cut short by a torn fingernail ... Was a Baseball America Top 500 prospect for the 2017 MLB Draft... Plays the guitar and piano... Does not have any social media accounts and didn't have a cell phone until age 16... Brother, JJ, was named the 2020 Rookie of the Year for South Carolina's Club Baseball Team after going 2-0 with a 1.50 ERA in three starts during the pandemic-shortened season... With nearby baseball fields closed during the height of the COVID-19 Pandemic in the summer of 2020, Mlodzinski told WSAV-TV in Hilton Head S.C. that he would get his throwing in at dusk on local golf courses with his brother JJ...

**2022:** Was a non-roster invitee to Pirates Spring Training...

**2021:** Made his professional debut with high-A Greensboro... Allowed one earned run or fewer in six of his first seven appearances... Struck out at least six batters in six straight outings from May 16 to June 26... Struck out a career-high nine batters on June 26 vs. Greenville, allowed one run on two hits and no walks in 6.0 innings pitched... Was placed on the IL on July 12 with a sore shoulder... Returned on August 14 and was held to shorter outings... Pitched 2.1 innings or fewer in each of his final five regular season appearances for Greensboro to finish their regular season... Started Game Four of the High-A East Championship series and allowed four runs in 2.2 innings pitched in a series tying 7-5 win for Bowling Green over Greensboro... Made one appearance for Triple-A Indianapolis on October 3 in the Indians' fi

nal game of the season, pitched 2.0 innings and allowed two runs, one earned, on three hits and two walks and struck out two. Was charged with the loss... Finished the season with a significant home/road split while pitching for Greensboro; holding opponents to a 2.05 ERA in home games and a 6.86 ERA in road games... After the season made seven appearances with the Peoria Javelinas of the Arizona Fall League where he went 1-0 with a 4.91 ERA (6 ER / 11.0 IP) and picked up one save...

**2020:** Did not play as a result of COVID-19 pandemic... Was rated by MLB.com as having the "Best Changeup" in the Pirates Minor League system after the year...

**COLLEGE:** Went 2-1 with a 2.84 ERA (25.1ip/8er) and 22 strikeouts in four starts as a redshirt sophomore in 2020 at the University of South Carolina...Was one of 55 players named to the 2020 pre-season Golden Spikes Award (nation's top amateur player) watch list...Became the highest member of the Gamecocks selected in the draft since Clarke Schmidt went 16th overall to the Yankees in 2017...Made three starts in 2019 as South Carolina's No. 1 starter before suffering a broken left foot that ended his season on March 1...Was tabbed as the top pitching prospect in the Cape Cod League in 2019 by Baseball America...Went 2-0 with a 2.15 ERA (29.1ip/7er) and 40 strikeouts in six starts while pitching for the Falmouth Commodores in the Cape Cod League in 2019...Was a Rawlings-Perfect Game honorable mention All-American and Atlantic All-Region first-team in 2017...



				C/	AREEF	R STA	TIST	ICS							
YR															
21	Greensboro (A+)	2-3	3.93	14	14	0	0	0	50.1	45	26	22	7	20	64
	Indianapolis (AAA)	0-1	4.50	1	0	0	0	0	2.0	3	2	1	0	2	2
	2021 Totals (A+/AAA)	2-4	3.96	15	14	0	0	0	52.1	48	28	23	7	22	66
MiLB	Totals (1 season)	2-4	3.96	15	14	0	0	0	52.1	48	28	23	7	22	66



# KYLE NICOLAS • PITCHER



HEIGHT/WEIGHT: 6-4/223 BIRTHPLACE: Massillon, Ohio BORN: February 22, 1999 ACQUIRED: Trade - MIA (2021)

# PERSONAL

BATS/THROWS: Right/Right RESIDES: Massillon, Ohio AGE: 23 SCHOOL: Ball State

### **CAREER HIGHS**

IP (START): 6.2 - 8/24/21 (PNS @ MIS) IP (RELIEF): 4.2 - 7/13/21 (BEL vs. QC) RUNS ALLOWED: 6, 2x, last - 7/13/21 (BEL vs. QC) STRIKEOUTS: 11 - 5/28/21 (BEL vs. PEO) WALKS: 5 - 9/14/21 (PNS @ RCT) MOST HITS: 9 - 7/7/21 (BEL @ SB)

# AWARDS & HONORS

Double-A South Pitcher of the Week (8/29/21)

PROSPECT RANKINGS 2021 Baseball America No. 17/MLB.com No. 19 Marlins prospect 2022 Baseball America No. 29/MLB.com No. 19 Pirates prospect

# CAREER HIGHLIGHTS

**CAREER TRANSACTIONS:** Selected by the Miami Marlins in the second round (61st overall) in the 2020 First Year Player Draft out of Ball State, signed on July 21, 2020...Traded by the Miami Marlins to the Pittsburgh Pirates on November 29, 2021 along with RHP Zach Thompson and OF Connor Scott in exchange for C Jacob Stallings...

CURVE CUTS: Kyle Todd Nicolas... Attended Jackson High School in Ohio where he led the Polar Bears to a 30-2 record and state Championship as a senior... Was named Prep Baseball Report's Ohio Player of the Year in 2017... First team all-state and Federal League Co-Player of the Year as a senior... Went 8-0 with a 0.50 ERA and 78 strikeouts in 56 innings pitched in 2017. Threw 7.0 innings, struck out seven batters and held Lakota West to one run in the 5-1 state semifinal victory... Also played basketball for three years... Earned his degree from Ball State in Business Administration in three years... Signed with the Marlins for a bonus of \$1,129,700... His father played baseball at Youngstown State... His uncle, Todd Blackledge, played football at Penn State and guided the Nittany Lions to a 31-5 record as a starter including the 1982 National Championship and is currently a College Football Analyst for ESPN...

**2022:** Was a non-roster invitee to Pirates Spring Training...

**2021:** Made his professional debut splitting the season between High-A Beloit and Double-A Pensacola in the Marlins system... Combined to go 6-4 with a 4.18 ERA in 21 appearances, 20 starts... Led all Marlins minor leaguers with 136 strikeouts, ranked second in walks with 49, and sixth in the organization with 99.0 innings pitched... Began the season with High-A Beloit and went 2-0 with a 2.79 ERA in four starts in the month of May, struck out 28 batters in 19.1 innings pitched... Struck out a start on May 28 against Peoria, also allowed five

hits and walked two in 4.1 innings... Lasted 3.1 innings or shorter in each of his first three starts in the month of June before picked up his third win of the season on June 19 at Peoria, allowing one run on two hits and one walk in 5.0 innings with five strikeouts... Went a career-high 6.0 innings on July 1 vs Wisconsin and struck out seven, allowed two runs on four hits... Came out of the bullpen on July 13 against Quad Cities following a rehab start by Marlins RHP John Curtiss, picked up nine strikeouts in 4.2 innings... Struck out 10 and allowed just one run in 6.0 innings at Cedar Rapids on July 20 in his final start with the Snappers... Made his Double-A debut with Pensacola on July 27 and fired 5.0 no-hit innings against Mississippi with eight strikeouts... Turned in a dominant month of August with Pensacola allowing just six runs in 25.2 innings pitched, good for a 2.10 ERA... Turned in three straight scoreless starts totaling 16.2 innings between August 10-24... Went a career-high 6.2 innings on August 24 at Mississippi on just 79 pitches... Struck out at least seven batters in nine of his 21 appearances on the season ... Held Double-A opponents to a .167 batting average against...

**COLLEGE:** As a junior at Ball State in 2020, made four starts, totaling 37 strikeouts over 23 innings... Graduated in three years, earning degree in Business Administration... As a Sophomore in 2019, served as both a weekend starter and closer. Went 2-2 with six saves in 24 appearances (six starts)... Ranked 6th in the MAC with 82 strikeouts, fanning 13.34 per 9 innings, team went 18-6 in games in which he pitched... Held opponents to a .200 average, allowing just 38 hits over 55.1 innings... As a freshman in 2018, pitched in 15 games with 10 starts on the mound. Ranked third on the team in innings pitched (57.0) and starts...

				CA	REEF	R STA	TIST	ICS							
YR															
21	Beloit (A+)	3-2	5.28	13	12	0	0	0	59.2	57	36	35	13	24	86
	Pensacola (AA)	3-2	2.52	8	8	0	0	0	39.1	23	11	11	3	25	50
	2021 Totals (A+/AA)	6-4	4.18	21	20	0	0	0	99.0	80	47	46	16	49	136
Mile	B Totals (1 season)	6-4	4.18	21	20	0	0	0	99.0	80	47	46	16	49	136

# LUIS ORTIZ • PITCHER



# PERSONAL



HEIGHT/WEIGHT: 6-2/163 BIRTHPLACE: San Pedro de Macoris, D.R. BORN: January 27, 1999 ACQUIRED: International Free Agent (2018) BATS/THROWS: Right/Right RESIDES: San Pedro de Macoris, D.R. AGE: 23 SCHOOL: N/A

# CAREER HIGHS

IP (START): 6.1 - 8/11/21 (BRD vs. FTM) IP (RELIEF): 4.0 - 8/5/21 (BRD @ CLR) RUNS ALLOWED: 7 - 7/14/19 (BRS @ PUL) STRIKEOUTS: 11 - 8/11/21 (BRD vs. FTM) WALKS: 5 - 8/27/19 (BRS vs. DAN) MOST HITS: 7 - 8/15/19 (BRS @ PRN)

# **CAREER HIGHLIGHTS**

**CAREER TRANSACTIONS:** Signed by the Pittsburgh Pirates as an international free-agent on October 2, 2018..

**CURVE CUTS:** Luis Leandro Ortiz... Signed with the Pirates for a bonus of \$25,000. at age 19... Hometown, San Pedro de Macoris, is a city of nearly 200,000 in the south-east region of the Dominican... City is often called "The Cradle of Shortstops," producing Tony Fernandez, Fernando Tatis (Sr. & Jr.)... Also Robinson Cano, Johnny Cueto, Miguel Sano, Sammy Sosa, and others...

2021: Spent the entire season in the rotation for Low-A Bradenton and helped lead them to the High-A East Championship... Went 5-3 with a 3.09 ERA in 22 appearances, 19 starts... Finished the season ranked second in the Low-A Southeast and among Pirates minor leaguers with 113 strikeouts... Bradenton's pitchers set their franchise record 1,288 strikeouts, the ninth-most in all of minor league baseball ... Started on Opening Day for the Marauders and struck out five in 3.0 innings allowing just one run... Struck out seven batters in 4.0 innings in his second start of the season on May 11 at Dunedin... Finished the month of May with a 1.42 ERA (2 ER / 12.2 IP) and struck out 16 batters... Completed 5.0 innings for the first time on June 22 against Jupiter and picked up the win allowing just one run on five hits and two walks, struck out four... Turned in a brilliant month of July completing at least 5.0 innings in each of his four starts... Struck out a season-high nine batters in 5.0 innings on July 28 against Dunedin... Turned in a career-best outing on August 11 going a career-long 6.1 innings and struck out a career-high 11 batters against Fort Myers... Finished the season on a high note with a 1-0 record and a 2.63 ERA in three September starts... Struck out at least six batters in eight of his final ten starts... Started Game Two of the High-A East Championship Series against Tampa and picked up the win, struck out nine batters in 6.0 innings and allowed just one run on four hits and two walks... For the season, held right-handed batters to a .599 OPS (on-base plus sluggling percentage)...

**2020:** Did not play as a result of COVID-19 pandemic...

**2019:** Made his professional debut with the rookie-level Bristol Pirates... Went 2-2 with a 4.09 ERA in 11 starts... Limited opponents to a .246 batting average against... Fired 5.0 scoreless innings in his first start with the Bristol Pirates, allowed two hits, one walk, hit two batters and struck out four against Burlington... Picked up a win in back-toback starts to finish the month of July, allowing just one run in 11.0 innings pitched with 11 strikeouts... Completed 6.0 innings for the second time on August 8 against Kingsport, allowing three runs on five hits and three walks with three strikeouts... Finished the year with a 5.56 ERA (14 ER / 22.2 IP) in five starts in the month of August...



				C/	AREEF	R ST/	ATIST	ICS							
YR	CLUB	W-L	ERA	G	GS	CG	SH0	sv	IP	Н	R	ER	HR	BB	<b>SO</b>
19	Bristol (Rk.)	2-2	4.09	11	11	0	0	0	50.2	48	31	23	4	24	37
21	Bradenton (A)	5-3	3.09	22	19	0	0	0	87.1	82	46	30	5	28	113
Mile	3 Totals (2 seasons)	7-5	3.46	33	30	0	0	0	138.0	130	77	53	9	52	150



# LIOVER PEGUERO • INFIELDER



HEIGHT/WEIGHT: 6-0/200 BIRTHPLACE: Higuey, D.R. BORN: December 31, 2000 ACQUIRED: Trade - ARI (2020)

# PERSONAL

BATS/THROWS: Right/Right RESIDES: Higuey, D.R. AGE: 21 (Turns 22 on December 31) SCHOOL: N/A

# **CAREER HIGHS**

HITS: 3, 17x, last - 9/16/21 (GBO @ HV) RUNS: 4 - 7/31/21 (GBO vs. WS) HOME RUNS: 2, 2x, last - 8/1/21 (GBO @ WS) RBI: 4, 2x, last - 8/1/21 (GB0 vs. WS) STOLEN BASES: 2, 8x, last - 9/18/21 (GB0 @ HV) HITTING STREAK: 11 games, 6/19 - 7/2/19

# AWARDS & HONORS

High-A East Player of the Week (8/1/21) Northwest League Player of the Week (8/11/19) 2019 Pioneer League Mid-Season All-Star 2019 Pioneer League Post-Season All-Star

## PROSPECT RANKINGS

2021 Baseball America No. 5/MLB.com No. 5 Pirates prospect 2022 Baseball America No. 5/MLB.com No. 6 Pirates prospect

### **CAREER HIGHLIGHTS**

CAREER TRANSACTIONS: Signed by the Arizona Diamondbacks as an international free agent to a minor league contract on July 2, 2017... Traded by the Arizona Diamondbacks to the Pittsburgh Pirates on January 27, 2020 along with RHP Brennan Malone and 2019-20 International Bonus Pool money in exchange for CF Starling Marte and cash considerations... Had his contract selected to the Pirates 40-man roster on November 19, 2021...

**CURVE CUTS:** Liover Peguero (pronounced "lee-over puh-GAIR-oh")... Learned how to spell and speak English by writing down lyrics from American music around the age of 10... Signed with the Diamondbacks for a bonus of \$475,000... Enters the 2022 season having made 141 appearances at shortstop and ten as the designated hitter in his career...

2021: Was a non-roster invitee to Pirates Spring Training, picked up four hits, including two doubles and one stolen base, in nine spring training games... Ranked second among Pirates minor leaguers with 28 stolen bases, two shy of matching teammate Lolo Sanchez for the most in the organization... Hit a career-high 14 home runs during the season, third-most among players 20-years-old or younger in the High-A East... Spent the entire season with High-A Greensboro and helped lead the Grasshoppers to an appearance in the High-A East Championship Series... Started on Opening Day for the Grasshoppers at shortstop and knocked a three-run home run... Picked up a hit in seven of eight games played in the month of May... Was placed on the Injured List on May 15 and activated on May 28... Matched his career-highs in stolen bases (11) and home runs (5) after just 31 games... Homered in four straight games from July 29-August 1 with five round-trippers against Winston-Salem ... Was named the High-A East's Player of the Week after he hit .423 with five home runs, one double, and drove in 12 runs. Also stole two bases in three attempts... Played in all five games in the High-A East Championship series and batted .286 with two runs batted in and stole three bases in three attempts... Had at least one hit in each game... Was ranked in the top-100 of prospects by several outlets after the season including No. 38 by Baseball Prospectus, No. 78

prospect by Baseball America, No. 79 by MLB Pipeline...

**2020:** Was ranked by FanGraphs as Arizona's fifth-best prospect (No. 7 by Baseball America) at the time he was acquired by the Pirates... Was a member of Pittsburgh's alternate training site in Altoona...Was listed by MLB Pipeline as the "Best Athlete" among Pirates minor leaguers at the end of the season...

**2019:** Hit a combined .326 (74-for-227) in 60 games between rookie-level Missoula and short-season Hillsboro during the 2019 season...Was named to the 2019 Pioneer League mid- and post-season All-Star teams...Was named the Northwest League Player-of-the-Week for the week of 8/5-11 in 2019 after hitting .471 (8-for-17) with four doubles, one triple, two RBI and two runs scored... After the season was named by *Baseball America* as the Pioneer League's best prospect and eighth-best prospect in the Northwest League...

**2018:** Began his professional career with the Dominican Summer League Diamondbacks after signing with Arizona as a non-drafted free agent in 2017... Batted .309 with seven extra base hits in 22 games before earning a promotion to the rookie-level Arizona League Diamondbacks... Finished the season with a .197 average in 19 games in the AZL...



				CA	REEF	R ST/	ATIS <sup>-</sup>	<b>FICS</b>							
YR	CLUB	AVG	G	AB	R	н	2B	3B	HR	RBI	BB	S0	SB	OBP	SLG
18	DSL Diamondbacks (Rk.)	.309	22	81	14	25	3	3	1	16	6	12	4	.356	.457
	AZL Diamondbacks (Rk.)	.197	19	66	8	13	0	0	0	5	5	17	3	.254	.197
	2018 Totals (Rk.)	.259	41	147	22	38	3	3	1	21	11	29	7	.311	.340
19	Missoula (Rk.)	.364	38	143	34	52	7	3	5	27	12	34	8	.410	.559
	Hillsboro (A-)	.262	22	84	13	22	4	2	0	11	8	17	3	.333	.357
	2019 Totals (Rk./A-)	.326	60	227	47	74	11	5	5	38	20	51	11	.382	.485
21	Greensboro (A+)	.270	90	374	67	101	19	2	14	45	33	105	28	.332	.444
MiLB	Totals (3 seasons)	.285	191	748	136	213	33	10	20	104	64	185	46	.343	.436

# QUINN PRIESTER • PITCHER



HEIGHT/WEIGHT: 6-3/210 BIRTHPLACE: Glendale Heights, Illinois BORN: September 16, 2000 ACQUIRED: 1st Round (2019)

# PERSONAL

BATS/THROWS: Right/Right RESIDES: Cary, Illinois AGE: 21 (Turns 22 on September 16) SCHOOL: Cary-Grove High School

# CAREER HIGHS

IP (START): 7.0, 2x, last - 8/13/21 (GB0 @ WS) IP (RELIEF): 4.2 - 8/6/19 (GCL PIR vs. GCL MIN) RUNS ALLOWED: 6 - 5/4/21 (GB0 vs. HIC) STRIKEOUTS: 13, 8/27/21 (GBO @ ASH) WALKS: 5 - 9/15/21 (GBO @ HV) MOST HITS: 8 - 6/1/21 (GBO vs. WS)

# AWARDS & HONORS

High-A East Pitcher of the Week (8/29/21) 2021 High-A East Pitcher-of-the-Year 2021 Sirius/XM Futures Game Selection

# PROSPECT RANKINGS

2021 Baseball America No. 4/MLB.com No. 2 Pirates prospect 2022 Baseball America No. 6/MLB.com No. 4 Pirates prospect

# CAREER HIGHLIGHTS

CAREER TRANSACTIONS: Drafted by the Pittsburgh Pirates in the first round (18th overall) of the 2019 First-Year Player Draft out of Cary-Grove High School in Cary, Illinois...Signed on June 10, 2019

CURVE CUTS: Charles Quinn Priester... Was committed to play collegiately at Texas Christian University before his selection in the 2019 draft... Signed for a bonus of \$3,400,000 by Pirates scout Anthony Wycklendt... Is a 2019 graduate of Cary-Grove (IL) High School, where he posted an 8-2 record and 1.00 ERA as a senior... Was named the 2018-19 Gatorade Illinois Player-of-the-Year... Was a two-sport athlete in high school; also played wide receiver and defensive back on the high school's football team that went 14-0 and won a Class 6A state championship in 2018 where he caught a 3-yard touchdown pass in the championship game against Crete-Monee HS... Played quarterback as an underclassmen before moving to receiver during his senior year of high school ... Turned down an offer of a dual scholorship from Northwestern University to play football and baseball for the Wildcats... Was named a 2019 Rawlings Perfect Game pre-season All-American... Was also ranked as the 19th-best prospect by MLB Pipeline in the 2019 draft... Became the first high school player from the state of Illinois to be selected in the first round since Houston's Mike Foltynewicz in 2010... Was listed by Baseball America as the No. 1 draft prospect in the state of Illinois... Was a Fox Valley All-Conference selection during his senior year of baseball... Grew up a Chicago Cubs fan...

2022: Was a non-roster invitee to Pirates Spring Training... Ranked by Baseball America as the No. 22 right-handed pitching prospect in all of minor league baseball entering the season...

**2021:** Entered the season ranked by *Baseball America* and MLB Pipeline as the fourth-best prospect in the Pirates system...Was also ranked by *Baseball America* as the No. 58 prospect in all of baseball and the No. 17 right-handed pitching prospect... Was listed as having the "Best Curveball" in the Pirates minor league system by *Baseball America* entering the 2021 campaign... Was a non-roster invitee to Pirates Spring Training where he made two appearances and allowed one earned run in 1.1 innings pitched... Spent the entire season in Greensboro's rotation, went 7-4 with a 3.04 ERA in 20 starts... His 3.04 ERA was the second-best mark among Pirates minor leaguers (minimum 90.0 IP) behind Bradenton's Adrian Florencio (2.46)... Picked up his first two wins of the season in back-to-back starts on May 18 and May 25 by throwing 5.0 scoreless innings... Completed 5.0 innings in each of his four starts in the month of July, going 1-0 with a 2.63 ERA (7 ER / 24.0 IP)... Was selected to appear in the

Sirius/XM Futures Game at Coors Field, worked 0.2 of an inning and struck out one batter... Finished a career-best 7.0 innings for the second time on August 13 against Winston-Salem, struck out a career-high 10 and did not allow a run... Was named the High-A East Pitcher of the Week for the week ending August 29 after he delivered 6.0 scoreless innings on August 27 and allowed just one hit and no walks, struck out a career-best 13 - began the game with nine consecutive strikeouts and 11-of the first 12 batters he faced, combined with Colin Selby on a one-hitter ... Finished the regular season as the High-A East's Pitcher-of-the-Year and was named a Post-Season All-Star after finishing as the league leader in ERA (3.04), batting average against (.225), home runs al-lowed per nine innings (0.74), WHIP (1.24) and Winning Percentage (.636)... Also was second in games started (20), third in innings pitched (97.2) and tied for eighth in wins (7)... Also had the lowest batting average on balls in play (.285), ranked third in K/9 (9.03), strikeout percentage (24.1) and Fielding Indpendent Pitching (4.08)... Started Game Two of the High-A East Championship Series and picked up the win, went 5.0 innings and allowed just one run on three hits and two walks, also struck out seven to even the series at one game apiece ...

**2020:** Entered season ranked by *Baseball America* as Pittsburgh's sixth-best prospect... Was a member of the alternate training site roster in Altoona... Was rated by MLB Pipeline as having the "Best Curveball" in the Pirates minor league system at the conclusion of the season...

**2019:** Allowed two earned runs or fewer in six of his seven starts in with the GCL Pirates... Made his professional debut as a starter on 7/2/19 (2.1ip/3h/1r/1bb/2so) against the Gulf Coast League Braves... Picked up his first professional win on 7/29/19 against the GCL Braves after allowing two runs in 5.0 innings of work... Was promoted to the West Virginia Black Bears of the New York-Penn League on 8/22... Allowed three runs, two earned, in 4.0 innings in his only start with West Virginia on 8/27/19 at State College...



				C/	AREEF	R STA	TIST	ICS							
YR															
19	GCL Pirates (Rk.)	1-1	3.03	8	7	0	0	0	32.2	29	15	11	1	10	37
	West Virginia (A-)	0-0	4.50	1	1	0	0	0	4.0	3	3	2	0	4	4
	2019 Totals (Rk./A-)	1-1	3.19	9	8	0	0	0	36.2	32	18	13	1	14	41
21	Greensboro (A+)	7-4	3.04	20	20	0	0	0	97.2	82	40	33	8	39	98
MiLB	Totals (2 seasons)	8-5	3.08	29	28	0	0	0	134.1	114	58	46	9	53	139

# AUSTIN ROBERTS • PITCHER



HEIGHT/WEIGHT: 6-0/219 BIRTHPLACE: West Sacramento, California BORN: July 27, 1998 ACQUIRED: 8th Round (2019)

PERSONAL

BATS/THROWS: Right/Right RESIDES: Sacramento, California AGE: 23 (Turns 24 on July 27) SCHOOL: Sacramento State

### **CAREER HIGHS**

IP (START): 6.0 - 8/30/19 (WV vs. BAT) IP (RELIEF): 3.0, 4x, last - 9/8/21 (GBO @ JS) RUNS ALLOWED: 6 - 8/29/21 (GBO @ ASH) STRIKEOUTS: 7 - 8/16/19 (WV @ BAT) WALKS: 4 - 5/7/21 (GB0 vs. HIC) MOST HITS: 7 - 8/23/19 (WV @ AUB)

# **CAREER HIGHLIGHTS**

**CAREER TRANSACTIONS:** Drafted by the Pittsburgh Pirates in the eighth round (244th overall) of the 2019 First-Year Player Draft out of Sacramento State University...Signed on June 11, 2019

**CURVE CUTS:** Austin Tyler Roberts... Signed with the Pirates for \$166,000 by scout Mike Sansoe... Was rated by *Baseball* America as the 269th prospect in the 2019 draft and 19th in Northern California... Majored in Kinesiology at Sacramento State... Was the 13th player in Sacramento State program history to be picked in the top 10 rounds ... Noteable Sacramento State baseball alums include Scott Burcham (Colorado), Rhys Hoskins (Philadelphia), Buck Martinez (17-year MLB Catcher and Manager for Toronto and Team USA in the inaugural WBC in 2006, is now a broadcaster for TBS and the Toronoto Blue Jays), and Alyssa Nakken (San Francisco Giants Assistant Coach who became the first woman to work full-time on an MLB coaching staff)... Played baseball and basketball at River City High School... Had a 5-3 record with a 2.28 ERA as a senior and had a 2.11 ERA as a sophomore... Totaled 65 strikeouts and only 17 walks in 46 innings pitched during senior season... Had seven complete games over this junior and senior seasons... Also played first base and third base and hit .415 with 25 RBIs as a junior and .410 with 19 RBIs as a senior... Parents are Robert Roberts and Amber Erickson... Is a big fan of Dragon Ball Z... Was born in Los Angeles as one of four children and moved to Sacramento at age seven... Sacramento State was the only collegiate program to offer him a scholorship out of high school ...



2021: Spent the entire season working out of the Greensboro bullpen under Manager Kieran Mattison... Finished the season leading all High-A East relievers with 99 strikeouts in 65.1 innings of work... Finished the season sixth among relivers in all of minor league baseball with 103 strikeouts after making one appearance for Triple-A Indinapolis after the Grasshoppers' season wrapped up in the High-A East Championship Series... Was the only Pirates minor league reliever to strike out 100 batters... Led the High-A East with 40 appearances... Finished the season tied for first in the Pirates organization with nine saves and ranked second in appearances with 40... Held opponents to a 3.56 ERA in road games and a 5.40 mark at notoriously hitter-friendly First National Bank Field in Greensboro where he allowed 11 of his 15 home runs on the season... Went 2.0 innings or more in 20 of his 40 appearances... Turned in his best month of the season in July when he went 2-1 with a 2.63 ERA in ten apperances with three saves, struck out 19 batters in 13.2 innings pitched... Made a pair of appearances in the High-A East Championship Series allowing one run on three hits and two walks with four strikeouts in 3.0 innings pitched... Picked up the save in Greensboro's Game Two victory... Made his final appearance of the season with Triple-A Indianapolis on October 3 and struck out all four batters he faced in 1.1 innings pitched ...

2020: Did not play as a result of COVID-19 pandemic

**2019:** Made his professional debut with short-season West Virginia where he began by making nine appearances out of the bullpen and finished the season by making five of his final six apperances in a starting role... Was unscored upon across his first eight outings of the season... Completed 5.0 innings for the first time in his professional career on August 16, picked up the win at Batavia by allowing one run on two hits and no walks, also struck out seven... Finished the season by going 2-0 with a 1.13 ERA in three starts, allowed just two runs (both solo home runs) in 16.0 inings picked and struck out 15...

**COLLEGE:** Finished his career 9th in program history with 70 career apperances... Also ranked in the top-10 in strikeouts and recoded the third-lowest ERA in a single-season with a 1.83 mark in 2018... Went 5-4 with six saves and a 3.18 ERA (73.2ip/26er) and 84 strikeouts in 22 appearances (nine starts) as a junior in 2019 with Sacramento State University... Earned All-WAC First-Team honors in 2018 as a sophomore after going 4-2 with two saves and a team-best 1.83 ERA... Had a pair of 15-strikeout games as a sophomore...

				CA	REEF	R STA	ATIST	ICS							
YR															
19	West Virginia (A Short)	2-1	2.70	15	5	0	0	1	40.0	31	13	12	3	11	38
21	Greensboro (A+)	4-3	4.55	39	0	0	0	9	65.1	64	39	33	15	25	99
	Indianapolis (AAA)	0-0	0.00	1	0	0	0	0	1.1	0	0	0	0	0	4
	2021 Totals (A+/AAA)	4-3	4.46	40	0	0	0	9	66.2	64	39	33	15	25	103
MiLB	Totals (2 seasons)	6-4	3.80	55	5	0	0	10	106.2	95	52	45	18	36	141



HEIGHT/WEIGHT: 6-4/215 BIRTHPLACE: Aliso Viejo, California BORN: January 7, 1998 ACQUIRED: 7th Round (2019)

# PERSONAL

BATS/THROWS: Left/Right RESIDES: Aliso Viejo, California AGE: 24 SCHOOL: University of Southern California

# **CAREER HIGHS**

HITS: 3, 9x, last - 9/7/21 (GBO @ JS) RUNS: 3 - 9/7/21 (GBO @ JS) HOME RUNS: 2 - 9/4/21 (GBO vs. HV) RBI: 4, 3x, last - 9/8/21 (GB0 @ JS) STOLEN BASES: 1, 11x, last - 9/16/21 (GB0 @ HV) HITTING STREAK: 8 gms, 2x, last - 7/16 - 7/25/21

**AWARDS & HONORS** 

2019 New York-Penn League Mid-Season All-Star

# **CAREER HIGHLIGHTS**

**CAREER TRANSACTIONS:** Drafted by the Cleveland Guardians in the 33rd round (992nd overall) of the 2016 First-Year Player Draft... Drafted by the Pittsburgh Pirates in the seventh round (214th overall) of the 2019 First-Year Player Draft out of the University of Southern California... Signed on June 11th, 2019

**CURVE CUTS:** Blake Sabol... Signed an over-slot deal for \$250,000 with Pittsburgh... Brother, Stefan, played baseball at Oregon and in the New York Mets minor league system... Father, Rob, played baseball at Long Beach State... Second cousin of USC and Pittsburgh Steelers football great Troy Polamalu... Close friends with NFL WR JuJu Smith-Schuster... Attended Aliso Niguel High School in California... Was ranked 23rd in the nation in his senior year by MaxPreps... Selected to play in the Perfect Game All-American Game in 2016... Member of Team USA National Team U15 National Team in 2013, won gold at the Pan Am Games... While in college, listed his favorite TV show as Fresh Prince of Bel Air and his favorite movies as Start Wars and Rush Hour...

2021: Began the season the season in Extended Spring Training and joined Bradenton in late May... Played in 14 games, recording 17 hits, two home runs, and 12 RBI... Split time between catcher and outfield for the first time since college... Caught 2-of-3 runners stealing... Placed on the 7-day Injured List on June 2nd and returned on June 15th... Recorded three hits and two RBI on June 26... Had a hit in 12 of his final 13 games with the Marauders, going 19-for-47 (.404) with four doubles and five homers... Promoted to Greensboro on July 6 and played under manager Kieran Mattison... Hit .296 in 52 games, recording 59 hits, 11 home runs, and 33 RBIs... Stole six bases with Greensboro... Started 25 games behind the plate for the Grasshoppers, throwing out 24% of base stealers (5/21)... Started nine games in left field, recording one error... Stared 17 games as a DH... Had a 1.041 OPS against right-handed pitching, but only a .622 OPS against left-handed pitching... Struck out a career-high 84 times and drew a career-high 39 walks

**2020:** Did not play as a result of COVID-19 pandemic

**2019:** Made his professional debut with the West Virginia Black Bears on June 19... Played in 57 games, hitting .245 with 51 hits, two home runs, 22 RBI and five stolen bases... Drew 31 walks but struck out 61 times... Hit .312/.382/.455 in the month of July... Made starts at all three outfield spots as well as DH... Named to the New York-Penn League All-Star game... Ranked sixth in the New York-Penn League in walks

**COLLEGE:** Drafted following his junior season, played as both an outfielder and a catcher for the University of Southern California... Three-year starter who started every game in his sophomore and junior seasons either as an outfielder, catcher, or designated hitter... Named All-Pac 12 Honorable Mention in 2018... As a sophomore, led the team with eight stolen bases and a .996 fielding percentage... As a junior, led the team with 82 hits, 29 walks, 20 multi-hit games, and 37 runs scored... Led the team and finished fifth in the Pac-12 with 13 stolen bases in 16 attempts as a junior... Finished his collegiate career with a .265 average, nine home runs, 62 RBI, and a .375 slugging percentage...

YR	CLUB	AVG	G	AB	R	н	2B	3B	HR	RBI	BB	SO	SB	OBP	SLG
19	West Virginia (A-)	.245	57	208	26	51	8	4	2	22	34	61	5	.350	.351
21	Bradenton (A)	.370	14	46	11	17	2	0	2	12	12	12	0	.508	.543
	Greensboro (A+)	.296	52	199	39	59	12	3	11	33	27	72	6	.380	.553
	2021 Totals (A/A+)	.310	66	245	50	76	14	3	13	45	39	84	6	.406	.551
Mile	3 Totals (2 seasons)	.280	123	453	76	127	22	7	15	67	73	145	11	.380	.459



# LOLO SANCHEZ • OUTFIELDER



# AWARDS & HONORS

2019 South Atlantic League Mid-Season All-Star 2021 MiLB.com Pittsburgh Organizational All-Star

# PROSPECT RANKINGS

2017 Baseball America No. 2 Gulf Coast League prospect 2018 Baseball America No. 10/MLB.com No. 10 Pirates prospect 2019 Baseball America No. 12/MLB.com No. 17 Pirates prospect 2020 Baseball America No. 26/MLB.com No. 20 Pirates prospect 2022 Baseball America No. 40 Pirates prospect

## CAREER HIGHLIGHTS

**CAREER TRANSACTIONS:** Signed by the Pittsburgh Pirates as an international free agent on July 2, 2015

**CURVE CUTS:** Kevin Bryan Sanchez...Was the Pirates' top international signee in 2015 for \$450,000...Began his professional career at age 18...Signed by Pirates scouts Rene Gayo, Juan Mercado and Victor Santana...Pulled off a straight steal of home for the Pirates during a Major League Spring Training game against the Phillies at LECOM Park on March 26, 2018....His 111 career stolen bases from 2016-2021 rank the most among Pirates minor leaguers...



2021: Spent the season with High-A Greensboro... Spent the season with High-A Greensboro under manager Kieran Mattison... Hit a career-high 17 home runs... Was one of 23 Pirates Minor Leaguers to hit at least ten homers... Hit more home runs in 2021(17) than in his first four professional seasons combined (13), leading to a career-high 453 slugging percentage... Stole 30 bases in 39 attempts, the most stolen bases in the High-A East and the Pirates system in 2021... Drew a career-high 55 walks, tied for the second-most in the High-A East... Had a career-high 372 on-base percentage, third best in the High-A East... Scored 79 runs, a career-high and most in the High-A East... Had two six-game hitting streaks, including his final six games of the season... Scored a career-high five runs on July 4th against Bowling Green... Hit two home runs with six RBI on August 11th against Win-tonsens... Was named an Organizational All-Star by MLB.com... Earned the Omar Moreno Baserunner-of-the-Year Award, given annually to the Pirates' top minor league baserunner...

### 2020: Did not play as a result of COVID-19 pandemic

2019: Split the season between Single-A Greensboro and A-Adv. Bradenton...33 stolen bases ranked third in the Pirates system and 59 strikeouts were second-fewest among full-season players, resulting in a 12.9% strikeout percentage for the fifth-lowest rate in the organization...Opened the season with Single-A Greensboro...Set a career-high with a 10-game hitting streak from 4/11-4/22 and batted .421 (16/38)...Hit safety in 17 of 18 games from 4/11-5/2 at a .361 (26/72) rate...Batted .337 through the month of April, seventh-best in the South Atlantic League...Went a perfect 4-for-4 at the plate on 5/5 vs. WVP with a double, triple and two RBIs...Played in South Atlantic League All-Star Game on 6/18 in Charleston, W.V. and went 1-for-5 with a double from the leadoff spot for the North All-Stars' 6-2 win...Promoted to A-Adv. Bradenton on 6/20...At the time of his promotion, led the South Atlantic League in triples with six, ranked ninth with a .301 batting average, tied for third in runs scored (43), tied for second in stolen bases (20), second in hit by pitch (12) and 10th in on-base percentage (.377)...Made debut for Bradenton on 6/20 vs. TAM and went 0-for-4... Had back-to-back two-hit games on 6/22 and 6/23 vs. TAM...Scuffled to a .172 average over first 43 games with Bradenton but surged with four two-hit games over last nine games of the season, batting .310 (9/29)... Finished tied for fourth in the South Atlantic League in triples... Ranked third among Pirates minor leaguers in stolen bases. After the season, ranked as Pittsburgh's No. 28 prospect by Baseball America and No. 17 in the system by MLB.com

2018: Spent entire season with Single-A West Virginia Power...30 stolen bases ranked third in the Pirates system...First full season... Launched first homer on 4/10 vs. LWD...Doubled twice on 4/16 @ CSC and drove in two runs...Suffered 0-for-19 stretch over seven games between 4/19-4/26...Hit walk-off sacrifice fly on 5/7 vs. HIC in the inith inning to push the Power to a 4-3 win...Hit ..275 (53/193) with 19 RBIs and 33 runs in 60 games after the All-Star Break after hitting .211 through the First Half...Stole 30 bases which ranked fourth in the South Atlantic League and Pirates organization...Played in one game for Aguilas Cibaenas in the 2018 Dominican Winter League...Ranked by MLB.com as the Pirates' No. 10 prospect and No. 12 in the organization by Baseball America at the close of the season

2017: Spent entire season with GCL Pirates...Tripled in U.S. debut on 6/26 vs. GCL Tigers...Hit first pro homer, a solo shot, on 6/30 vs. GCL Tigers West...Recorded a career-best four hits (4-for-5) with a double and three runs on 7/12 @ GCL Tigers...Recorded second four-hit game on 7/24 vs. GCL Yankees West...Hit .329 (28/85) with 12 RBIs and 19 runs in 21 games in July...Hit walk-off sacrifice fly on 8/5 vs. GCL Blue Jays in the 12th inning to lift GCL Pirates to 10-9 win...Reached base safely in 26 straight games from 7/29 until end of season, which was the second-longest streak in the league, and owned a .339 on-base percentage during that stretch...Led GCL with 42 runs and was tied for third in total bases...Led team in hits (58) and stolen bases [14)... Led all GCL outfielders with 1.000 fielding percentage and tied for the most total chances (132)...Ranked eighth in Pirates organization with .284 batting average...Ranked by *Baseball America* as the Gulf Coast League's No. 2 prospect...Also ranked as Pittsburgh's No. 10 prospect by Baseball America

2016: Spent entire season with DSL Pirates...Recorded first professional hit in third game on 6/11 @ DSL Mets...Hit .348 through first 13 games with three doubles

				CA	REE	R ST/	ATIS	TICS							
YR	CLUB	AVG	G	AB	R	н	2B	3B	HR	RBI	BB	S0	SB	OBP	SLG
16	DSL Pirates (F-Rk.)	.235	45	153	19	36	4	1	0	10	24	18	4	.359	.275
17	7 GCL Pirates (Rk.)														
18	West Virginia (A)	.243	114	378	57	92	18	1	4	34	41	72	30	.322	.328
19	Greensboro (A)	.301	61	226	43	68	10	6	4	26	17	28	20	.377	.451
	Bradenton (A+)	.196	52	163	21	32	3	3	1	9	18	31	13	.300	.270
	2019 Totals (A/A+)	.257	113	389	64	100	13	9	5	35	35	59	33	.345	.375
21	Greensboro (A)	.264	104	364	79	96	18	0	17	58	55	72	30	.372	.453
MiLB	Totals (5 seasons)	.257	427	1488	261	382	64	13	30	157	176	240	111	.349	.378



HEIGHT/WEIGHT: 6-3/187 BIRTHPLACE: Tampa, Florida BORN: October 8, 1999 ACQUIRED: Trade - MIA (2021)

# PERSONAL

BATS/THROWS: Left/Left RESIDES: Tampa, Florida AGE: 22 (Turns 23 on October 8) SCHOOL: Plant High School

### CAREER HIGHS

HITS: 3, 19x, last - 9/17/21 (BEL @ LC) RUNS: 4 - 6/19/21 (BEL @ PEO) HOME RUNS: 2 - 8/20/21 (BEL vs. PEO) RBI: 4, 2x, last - 9/5/21 (BEL @ WIS) STOLEN BASES: 3 - 6/9/19 (CLI @ BUR) HITTING STREAK: 16 games - 7/7-7/26/19

# PROSPECT RANKINGS

2019 Baseball America No. 6 /MLB.com No. 6 Marlins prospect 2020 Baseball America No. 10/MLB.com No. 15 Marlins prospect 2021 Baseball America No. 14 Marlins prospect 2022 Baseball America No. 26 Pirates prospect

# **CAREER HIGHLIGHTS**

**CAREER TRANSACTIONS:** Drafted by the Miami Marlins in the first round (13th overall) of the 2018 First-Year Player Draft out of Plant High School in Tampa, Florida... Signed on June 13, 2018... Traded by the Miami Marlins to the Pittsburgh Pirates on November 29, 2021 along with RHP Zach Thompson and RHP Kyle Nicolas for C Jacob Stallings

**CURVE CUTS:** Connor Scott... Attended Plant (Fla.) High School... Noteable baseball alumni from Plant High School include: Pete Alonso (Mets), Mychal Givens (Reds), Kyle Tucker (Houston) Jake Woodford (Cardinals) and Wade Boggs... Was ranked the No. 15 overall prospect (No. 5 Fla.) and the No. 2 outfield prospect (No. 1 Fla.) nationally by Perfect Game in 2018... Played in the 2017 Perfect Game All-American Game... Was also regarded as a left-handed pitcher prospect... Only played in 20 games during his senior season due to a hamstring injury... Hit .526 with five home runs and pitched to a 3-0 record with a 2.13 ERA in 23 innings... Was initially committed to University of Florida before signing with the Miami Marlins... Signed for a \$4,038,200 signing bonus

**2021:** Spent the entire season at High-A Beloit...Played in 96 games, hitting .276 with 25 doubles, six triples, 10 home runs, and 46 RBI...set career-highs in triples, home runs, RBI, runs scored (80), and batting average...Stole 14 bases all season...Scored a career-high four runs on June 19...Had his first multi-home run game on August 20th, hitting two home runs...Played in all three outfield positions with the most time coming in right field...Finished the season on a strong note, hitting .314/.353/.547 in August and September...

### 2020: Did not play due to the COVID-19 Pandemic

**2019:** Began the season with Class A Clinton... Played in 95 games, hitting .251 (95/378) with 24 doubles, four triples, four home runs, and 36 RBI... Stole 21 bases and had a .679 on-base percentage... Promoted to High-A Jupiter on July 30... Had a career-high 16 game hitting streak from July 7 - July 26... Hit .311 in July with 10 doubles, a triple and a home run.. Played in 27 games at High-A, hitting .235 with four doubles, one triple, one home run,

and five RBI... Continued to play exclusively center field... Struggled against left-handed pitching, managing a .582 OPS against them... Struck out a career-high 117 times all season... Ranked 10th in the Marlins system after the season by Baseball America

**2018:** Made his professional debut on July 3 with the GCL Martins... Played in 27 games, hitting .223 with one double, four triples, and eight RBI... Stole eight bases at the rookie level... Recorded three hits on July 19... Was promoted to Class-A Greensboro on August 7... Played 23 games with the Grasshoppers, hitting .211 with two doubles, one home run, and five RBI... First professional home run came on August 20th @ Kannapolis... Played strictly center field in his first season... Ranked sixth in the Marlins system by Baseball America after the season



				CA	REEF	R ST/	ATIS	TICS							
YR	CLUB	AVG	G	AB	R	н	2B	3B	HR	RBI	BB	S0	SB	OBP	SLG
18	GCL Marlins (Rk.)	.223	27	103	15	23	1	4	0	8	14	29	8	.319	.311
	Greensboro (A)	.211	23	76	4	16	2	0	1	5	10	27	1	.295	.276
	2018 Totals (Rk./A)	.218	50	179	19	39	3	4	1	13	24	56	9	.309	.296
19	Clinton (A)	.251	94	378	56	95	24	4	4	36	31	91	21	.311	.368
	Jupiter (A+)	.235	27	98	12	23	4	1	1	5	11	26	2	.306	.327
	2019 Totals (A/A+)	.248	122	476	68	118	28	5	5	41	42	117	23	.310	.359
21	Beloit (A+)	.276	96	395	80	109	25	6	10	46	31	92	14	.333	.446
MiLB	Totals (3 seasons)	.253	268	1050	167	266	56	15	16	100	97	265	46	.319	.381



# COLIN SELBY • PITCHER

# PERSONAL



HEIGHT/WEIGHT: 6-1/221 BIRTHPLACE: Chesapeake, Va. BORN: October 24, 1997 ACQUIRED: 16th Round (2018) BATS/THROWS: Right/Right RESIDES: Chesapeake, Va. AGE: 24 (Turns 25 on October 24) SCHOOL: Randolph-Macon (Va.) College

# **CAREER HIGHS**

IP (START): 6.1, 6/1/19 (GB0 vs. LWD) IP (RELIEF): 3.0, 7x, last - 8/27/21 (GB0 @ ASH) RUNS ALLOWED: 7, 7/14/19 (GB0 vs. WVP) STRIKEOUTS: 10, 6/1/19 (GBO vs. LWD) WALKS: 4, 5x, last - 7/10/21 (GBO vs. ASH) MOST HITS: 7, 3x, last - 8/12/19 (GBO @ KAN)

# 

CAREER TRANSACTIONS: Drafted by the Pittsburgh Pirates in the 16th round (474th overall) of the 2018 First-Year Player Draft out of Randolph-Macon College...Signed on June 13, 2018

**CURVE CUTS:** Colin Andrew Selby... Attended Western Branch (Va.) High School... Named Conference Co-Player of the Year, First Team All-Region, Second Team All-State, First Team All-Conference pitcher and Second Team All-Conference outfielder as a senior in 2015... Helped lead Western Branch to Conference 2 regular season championship and 6A South Regional Championship in 2015... Won 6A State Championship in 2014 as a junior... Member of Distributive Education Clubs of America and Future Business Leaders of America in high school... Uncle, Chuck Nightingale, played football at Notre Dame in the 1970s... Same high school as LHP Jimmy Anderson, who pitched a complete game in his Ione appearance for Curve in 2000... Signed with Pirates for \$125,000... Highest Pirates draft pick from a Division III school since Tony Womack in 1991 from Guilford College (seventh round)... Third Division III player drafted in 2018, teammate Nick Roth was drafted by Baltimore in the 26th round and split the 2021 season between Single-A Delmarva and High-A Aberdeen... Would be just the third Randolph-Macon alum to reach the majors (Paul Gilliford, 1967 and Frank Walker, 1917-25)...

2021: Spent the season with High-A Greensboro... Transitioned from starter to reliever in return from Tommy John Surgery... Appeared in a career-high 31 games, all as a reliever... Finished with a 3-1 record and a 4.37 ERA in 59.2 IP... Earned six saves in seven attempts, the first saves of his career...walked a career-high 35 batters with 67 strike-

# CAREER HIGHLIGHTS

outs... Held right-handers to a .503 OPS, while left-handers earned an .803 OPS... Struggled early in the season with an 8.53 ERA in the first two months, walking 9.0 per nine innings... Settled in later in the season, walking 3.5 batters per nine innings and recorded a 2.43 ERA from July 1 through the end of the regular season... Earned first career save on July 7... Struck out a season-high six batters on August 27... Made two appearances in the High-A East Championship Series against Bowling Green and threw 3.0 scoreless innings, allowing one hit and three walks, also struck out eight...

2020: Did not play as a result of COVID-19 pandemic

2019: Spent the entire season with Single-A Greensboro...Among pitchers that threw at least 75 innings, ranked fourth in the Pirates organization with a 2.97 ERA, second with a 1.11 WHIP and third with a 8.80 K/9 IP ratio...Started the season in Extended Spring Training... Assigned to Greensboro on 5/15 and made season debut on 5/15 vs. DEL, pitching four one-run innings...Earned first win of season after throwing five innings and allowing two runs on 5/21 @ WVP...Struck out career-high 10 in 6.1 innings on 6/1 vs. LWD...Allowed just one run in six innings in win on 6/16 @ KAN...Yielded one earned run in three consecutive starts across 16 innings from 6/28-7/9 (1.69 ERA)...Allowed career-high seven runs, two earned on 7/14 vs. WVP...Allowed one total earned run and won three consecutive starts from 7/26-8/6, posting a 0.56 ERA (1 ER/16 IP) in those three starts...Allowed four runs on seven hits in four innings on 8/12 @ KAN...Allowed two earned runs or less in 13 of 17 starts on the year...Did not yield more than four earned runs in a single outing ... Held opponents to a .215 batting average on the season...Posted 2.66 ERA (22 ER/74.1 IP) over final 14 starts of the season between 6/1-8/12 after posting a 4.61 ERA (7 ER/13.2 IP) in first three starts in May...Placed on the injured list on 8/17, retroactive 8/16 and missed the remainder of the season

**2018**: Spent the entire debut season with Rookie-level Bristol...Made professional debut on  $\delta/23$  vs. EL2 and retired all nine batters he faced...Tossed 3.1 scoreless frames with six strikeouts on  $\delta/29$  @ PRN..Began professional career with nine-inning scoreless streak across three starts from  $\delta/23$ -7/4...Allowed five runs in four innings on 7/15 @ GRN as ERA jumped from 2.61 to 5.02...Allowed two earned runs or less in four straight starts from 7/21-8/9 and held a 2.25 ERA (5 ER/20 IP)...Struck out eight over six innings and earned first professional win in final start of season on 8/28 vs. DAN...Had a 2.36 ERA (7 ER/26.2 IP) in six starts at home compared to 6.43 ERA (15 ER/21 IP) in five road starts...Held left-handed hitters to a .182 batting average for

**COLLEGE:** Played three years at Division III Randolph-Macon (Va.) College...Went 18-5 with a 2.95 ERA in 30 appearances including 28 starts in his career...Struck out 192 batters in 171 innings over his three years at Randolph-Macon...Went 11-3 with a 2.60 ERA and 126 strikeouts in 97 innings as a junior in 2018...Named ABCA/Rawlings NCAA DIII First Team All-American and Old Dominon Athletic Conference Pitcher of the Year...Led the nation in strikeouts...Set program records for wins and starts (14)...Helped lead Randolph-Macon to 2018 Division III College World Series...Made five appearances as a sophomore in 2017...Went 3-1 with a 3.05 ERA in 20.2 innings...Sixth player drafted and second-highest in Randolph-Macon history

	CAREER STATISTICS														
YR	CLUB	W-L	ERA	G	GS	CG	SHO	sv	IP	н	R	ER	HR	BB	S0
18	Bristol (Rk.)	1-3	4.15	11	11	0	0	0	47.2	43	27	22	4	16	41
19	Greensboro (A)	6-3	2.97	17	17	0	0	0	88.0	71	39	29	8	27	86
21	Greensboro (A)	3-1	4.37	31	0	0	0	6	59.2	39	29	29	7	35	67
Mile	B Totals (3 seasons)	10-7	3.69	59	28	0	0	6	195.1	153	95	80	19	78	194

# AARON SHACKELFORD • INFIELDER



HEIGHT/WEIGHT: 5-10/205 BIRTHPLACE: Murrieta, California BORN: September 16, 1996 ACQUIRED: 14th Round (2019)

# PERSONAL

BATS/THROWS: Left/Right RESIDES: Murrieta, California AGE: 25 (Turns 26 on September 16) SCHOOL: The Masters University (CA)

# CAREER HIGHS

HITS: 4, 9/7/21 (GB0 @ JS) RUNS: 3, 3x, last - 9/7/21 (GB0 @ JS) HOME RUNS: 1, several times RBI: 7 - 9/7/21 (GB0 @ JS) STOLEN BASES: 1,4x, last - 6/27/21 (GB0 vs. GVL) HITTING STREAK: 7 games - 5/4-5/13/21

# CAREER HIGHLIGHTS

**CAREER TRANSACTIONS:** Drafted by the Pittsburgh Pirates in the 14th round (424th overall) of the 2019 First-Year Player Draft out of The Masters University in California... Signed on June 12, 2019

**CURVE CUTS:** Aaron Winston Shackelford... Attended Murrieta Valley HS in Murietta, California... Was a three-year varsity starter between second and third base... Hit .400 with two home runs and 15 RBI in his senior season, earning All-Southwestern League honors... Played four years for The Masters University Mustangs, a private non-denominational Christian University in California... Same college as Jerry Owens, former White Sox outfielder, and Connor Menez, current Giants pitcher... Signed with the Pirates for \$10,000

2021: Spent the entire 2021 season with High-A Greensboro under manager Kieran Mattison... Played in 97 games, hitting .210 with 15 doubles, two triples, a career-high 22 home runs and career-high 69 RBI... Ranked fourth in the High-A East in home runs and tied for sixth in RBI... Was one of 23 Pirates Minor Leaguers to hit at least 10 home runs, hit third most in the system behind Mason Martin (25) and Matt Frazier (23)... Finished with the 5th most RBI in the Pirates System... Recorded a career-high four hits and seven RBI against Jersey Shore on September 7... Had a career-high seven game hitting streak from May 4 - May 13... Earned Greensboro's Many Sanguillen Teammateof-the-Year Award, given to the player who best exemplifies Sanguillen's passion for the game and building friendships among teammates...

**2020:** Did not play due to the COVID-19 pandemic

**2019:** Made his professional debut with Bristol on June 19th... Played in 53 games, hitting .274 with 18 doubles, two triples, eight home runs and 36 RBI... Finished tied for third in the Appalachian League in doubles (18), fourth in total bases (104), tied for second in extra-base hits (28), seventh in slugging (.491) and 10th in OPS (.830)...

**COLLEGE:** Hit .415 (78-188) with 14 doubles, three triples, 36 home runs and 99 RBIs in 52 games as a senior in 2019...Was named the NAIA Player-of-the-Year, Perfect Game NAIA Most Outstanding Player and a NAIA First-Team All-American in 2019...Led the NAIA in home runs, RBI, slugging (1.096) and total bases (206) in 2019...Was an All-Golden State Athletic Conference (GSAC) selection in 2018 and 2019 and was the GSAC 2019 Player-of-the-Year... Went 15-28 at the plate with 11 home runs, 29 RBIs and 15 walks during his final nine games as a Mustang...slashed .536/.674/1.750 during that span... Drafted after his senior season in 2019



	CAREER STATISTICS														
YR	CLUB	AVG	G	AB	R	н	2B	3B	HR	RBI	BB	S0	SB	OBP	SLG
19	Bristol (Rk.)	.274	53	212	32	58	18	2	8	36	20	54	1	.339	.491
21	Greensboro (A+)	.210	97	372	51	78	15	2	22	69	36	133	3	.290	.438
MiLB	Totals (2 seasons)	.233	150	584	83	136	33	4	30	105	56	187	4	.307	.457

61



# AARON SHORTRIDGE • PITCHER



HEIGHT/WEIGHT: 6-2/207 BIRTHPLACE: Santa Rosa, Calif. BORN: May 29, 1997 ACQUIRED: 4th Round (2018)

# PERSONAL

BATS/THROWS: Right/Right RESIDES: Napa, Calif. AGE: 24 (Turns 25 on May 29) SCHOOL: University of California-Berkeley

## CAREER HIGHS

IP (START): 8.0, 8/8/19 (BRD vs. DUN) IP (RELIEF): N/A

RUNS ALLOWED: 7, 6/19/19 (BRD vs. CLR)

STRIKEOUTS: 9, 7/16/18 (WVBB @ SI) WALKS: 3, 7/22/19 (BRD @ CLR) MOST HITS: 11, 6/25/19 (BRD @ JUP)

## AWARDS & HONORS Florida State League Pitcher of the Week (6/16/2019)

PROSPECT RANKINGS 2020 MLB.com No. 27 Pirates prospect

# CAREER HIGHLIGHTS



CAREER TRANSACTIONS: Drafted by the Pittsburgh Pirates in the fourth round (114th overall) of the 2018 First-Year Player Draft out of the University of California... Signed on June 11, 2018

CURVE CUTS: Aaron Douglas Shortridge... Graduated from Vintage (Calif.) High School in 2015... Pitcher of the Year finalist in 2015 and Player of the Year finalist in 2014... All-League in 2014 and 2015... Had a career 1.80 ERA in high school and struck out a program record 215 batters... Fellow Vintage High School graduate Jason Brandow was also drafted by the Pirates in 2018 but did not sign... College teammate Jonah Davis was Pirates 15th round pick in 2018... Signed with Pirates for \$475,000

2021: Did not play, recovering from "Tommy John" surgery, spent season on Altoona's 60-Day IL

2020: Spent entire season at the Pirates alternate training site in Altoona... Underwent "Tommy John" surgery on 1/13/21 (Dr. Ken Akizuki)

2019: Spent the entire season with A-Adv. Bradenton... Led the Florida State League in innings pitched with 135.2... Also ranked in the top ten in the league in ERA (fifth, 3.25), wins (T-fifth, nine), batting average against (eighth, .252) and WHIP (fifth, 1.14)... Finished sixth in the Pirates' organization in ERA, tied for seventh in innings, third in BB/9 (1.66), fourth in K/BB (4.16) and seventh in WHIP...Opened the year by allowing just one run over his first three starts (4/5-4/15)... Pitched first of 12 quality starts on 4/10 vs. CHA and did not earn a decision... Posted a 3-0 record with a 1.93 ERA in five April outings... Named the Florida State League Pitcher of the Week for the period from 6/10-6/16 after pitching seven scoreless innings with eight strikeouts on 6/10 @ CHA... Landed on the 7-day injured list on 6/28, retroactive to 6/27and was activated on 7/9... Went 4-1 with a 1.76 ERA in five starts in August... Pitched a career-high eight scoreless innings on 8/8 vs. DUN... Won four straight starts between 8/3-8/20 where he allowed just two earned runs in 25.2 innings (0.70 ERA)... Posted a season-high 18.2-inning scoreless streak between 7/27-8/14...Went 6-0 with a 1.48 ERA (7 ER/42.2 IP) over sevens starts from 7/16-8/20... Had six starts of at least five innings with no runs allowed on the season...Allowed two earned runs or less in 15 of his 24 starts

**2018:** Made professional debut on 6/17 for the West Virginia Black Bears of the New York-Penn League and pitched three innings with one run allowed... Pitched five innings in three of his eight starts... Struck out a career-high nine batters on 7/16 vs. Sl... Picked up first pro win with five scoreless innings and seven strikeouts on 7/22 @ WIL... Posted a 0.73 ERA over his final three starts that totaled 12.1 innings from 7/16-7/28... Shut down for the remainder of the season due to unspecified soreness

**COLLEGE:** Pitched three seasons at the University of California-Berkeley... Posted a 7-4 career record with a 2.95 ERA in 128.7 innings... Starting career in the Bears bullpen before moving into the rotation for 2018 following a strong sophomore season... All-Pac 12 Honorable Mention in 2018... Went 5-3 with a 2.77 ERA in 91 innings in 2018... Pitched three complete games and struck out 74 hitters... Pitched a complete game shutout at Arizona State in his final collegiate appearance on 5/26/18... Posted a team-best 1.99 ERA in 14 appearances is 2017... Appeared in 12 games as a freshman in 2016

				CA	REEF	R ST/	TIST	ICS							
YR	CLUB	W-L	ERA	G	GS	CG	SHO	SV	IP	н	R	ER	HR	BB	S0
18	West Virginia (A-)	1-1	2.67	8	8	0	0	0	30.1	27	10	9	1	7	38
19	Bradenton (A+)	9-5	3.25	24	24	1	0	0	135.2	129	50	49	13	25	104
21				DID	NOT PL	AY - IN	JURE	D							
Mile	3 Totals (2 seasons)	10-6	3.14	32	32	1	0	0	166.0	156	60	58	14	32	142

# JACK SUWINSKI • OUTFIELDER



HEIGHT/WEIGHT: 6-2/215 BIRTHPLACE: Chicago, Illinois BORN: July 29, 1998 ACQUIRED: Trade - SD (2021)

# PERSONAL

BATS/THROWS: Left/Left RESIDES: AGE: 23 (Turns 24 on July 29) SCHOOL: Taft High School

# CAREER HIGHS

HITS: 4, 2x, last - 8/4/21 (ALT @ AKR) RUNS: 4 - 8/27/18 (FW @ SB) HOME RUNS: 2, 3x, last - 8/20/21 (ALT vs. SOM) RBI: 4, 2x, last - 4/8/19 (LE @ LAN) STOLEN BASES: 2-8/6/21 (ALT @ AKR) HITTING STREAK: 10 games - 7/31-8/10/18

## AWARDS & HONORS Double-A Central Offensive Player of the Week 5/30/2021

PROSPECT RANKINGS 2022 Baseball America No. 24/MLB.com No. 30 Pirates Prospect

caar....

# CAREER HIGHLIGHTS

**CAREER TRANSACTIONS:** Drafted by the San Diego Padres in the 15th round (444th overall) of the 2016 First-Year Player Draft out of Taft High School in Chicago, Illinois... Signed on July 12, 2016... Traded by the San Diego Padres to the Pittsburgh Pirates on July 26, 2021 along with SS Tucupita Marcano and RHP Michell Miliano in exchange for 2B Adam Frazier and cash...

**CURVE CUTS:** Jack William Suwinski... Attended Taft High School in Chicago... 2016 Chicago Public League Player of the Year... Ranked No. 9 prospect from Illinois in the 2016 class by Prep Baseball Report... Was also considered as a left-handed pitching prospect... Played travel ball in the Chicago-land area with Cleveland INF Owen Miller... One of his favorite baseball memories is playing at Wrigley Field as a high school sophomore in the City Championship Series... Also swam the 100m Free and 100m Butterfly in his youth and briefly in high school... Originally commited to Indiana before signing with the Padres... Signed with the Padres for \$550,000

**2021:** Began the 2021 season with Double-A San Antonio...Hit.269 in 66 games with eight doubles, four triples, 15 home runs, and 37 RBL... Named the Double-A Central League Player of the Week on May 30 after batting .450 (9-for-20) with 3 2B, 1 3B, 2 HR, 6 RBI, 3 BB, 1 SB.... Homered in three straight games (6/12-15) totaling 4 home runs... Batted .265/.392/.623 with three doubles, two triples, eight homers and 16 RBI in June... Traded from the Padres to the Pirates on July 26, assigned to Double-A Central Use and the Curve, hitting .252 with nine doubles, four home runs, and 21 RBI... Smashed a go-ahead solo home run in his team debut on July 28 against Harrisburg... Matched a career-high with four hits, including the go-ahead double in the 9th inning, on August 4 at Akron... Hit two home runs on August 20 vs Somerset, his third multi-home run game...Broke up a combined no-hit bid by Bowie on Setptember 17 with a single to lead off the eighth inning... Finished the season with 19 home runs and 58 total RBI, which were both new (areer-highs... Stole a career-nigh 11 bases... Finished the season with a solid month of September, batting .327/.435/.481 with 5 2B, 1 HR, 9 RBI in 16 G... Spent most of the time in the corner outfield... Had his contracted selected to the Pirates 40-man roster after the season...

2020: Did not play in 2020 due to the COVID-19 Pandemic


**2019:** Spent the season with High-A Lake Elsinore... Played in 116 games, hitting .208 with 16 doubles, three triples, a new career-high 12 home runs, and 51 RBI...

Picked up four RBI on April 8 for the second time in his career... Drew 51 walks, slightly down from the prior year...

**2018:** Spent a second full season with Single-A Fort Wayne... Played in 111 games, hitting a career-high. 255 with 16 doubles, seven triples, 10 home runs, and 57 RBI... Set new career-highs in triples, home runs, RBI, stolen bases (7), and slugging (.408)... Significantly improved his strikeout numbers, dropping to 89 times...

**2017:** Spent the season with Single-A Fort Wayne...Played in 125 games, hitting .227 with 105 hits, a career-high 21 doubles, four triples, nine home runs, and 41 RBI... Hit his first career home run on April 21... Drew 55 walks and struck out a career-high 139 times... Split time between center field and right field...

**2016:** Made his professional debut with the Arizona League Padres on July 13... Played in 30 games, hitting .241 with five doubles and 10 RBI... Recorded seven multihit games, includign three hits on August 8... Stole three bases in three attempts



YR	CLUB	AVG	G	AB	R	н	2B	3B	HR	RBI	BB	S0	SB	OBP	SLG
16	AZL Padres (Rk.)	.241	30	108	12	26	5	0	0	10	12	19	3	.325	.287
17	Fort Wayne (A)	.227	125	462	64	105	21	4	9	41	55	139	6	.319	.348
18	Fort Wayne (A)	.255	111	392	57	100	16	7	10	57	37	89	7	.324	.408
19	Lake Elsinore (A+)	.208	116	408	56	85	16	3	12	51	56	141	2	.303	.350
21	San Antonio (AA)	.269	66	216	47	58	8	4	15	37	45	74	7	.398	.551
	Altoona (AA)	.252	45	151	21	38	9	0	4	21	25	51	4	.359	.391
	2021 Totals (AA/AA)	.262	111	367	68	96	17	4	19	58	70	125	11	.383	.485
MiLB	Totals (5 seasons)	.237	493	1737	257	412	75	18	50	217	230	513	29	.331	.387



# TRAVIS SWAGGERTY • OUTFIELDER



HEIGHT/WEIGHT: 5-10/200 BIRTHPLACE: Covington, La. BORN: August 19, 1997 ACQUIRED: 1st Round (2018) PERSONAL

BATS/THROWS: Left/Left RESIDES: Karnack, Texas AGE: 24 (Turns 25 on August 19) SCHOOL: University of South Alabama

### CAREER HIGHS

HITS: 4, 7/5/19 (BRD vs. FLO) RUNS: 3, 4x, last - 8/2/19 (BRD @ DUN) HOME RUNS: 2, 8/17/19 (BRD @ LAK) RBI: 3, 2x, last - 5/16/21 (IND vs. TOL) STOLEN BASES: 2, 5x, last - 5/5/21 (IND @ IOW) HITTING STREAK: 12 games, 2x, last - 8/11-8/22/19

# AWARDS & HONORS

2018 New York-Penn League Mid-Season All-Star 2019 Florida State League All-Star Florida State League Player of the Week (7/7 & 8/18/2019) 2019 MiLB.com Pittsburgh Organization All-Star

# PROSPECT RANKINGS

2018 Baseball America No. 2 New York-Penn League prospect 2019 Baseball America No. 4/MLB.com No. 3 Pirates prospect 2019 MLB.com No. 87 overall prospect

2020 Baseball America No. 9/MLB.com No. 6 Pirates prospect 2021 Baseball America No. 11/MLB.com No. 9 Pirates prospect 2022 Baseball America No. 15/MLB.com No. 13 Pirates prospect

# CAREER HIGHLIGHTS

CAREER TRANSACTIONS: Drafted by the Pittsburgh Pirates in the first round (10th overall) of the 2018 First-Year Player Draft out of the University of South Alabama...Signed on June 15, 2018

**CURVE CUTS:** Travis Wade Swaggerty...Attended Denham Springs (La.) High School...Named 5A All-State by the Louisiana Sports Writers Association as a utility player in high school...Also named all-Baton Rouge Large Schools Player of the Year and First Team All-Baton Rouge Area by NOLA.com/The Times-Picayune in 2015...Was invited to and attended 2018 First-Year Player Draft at MLB Network...Became the Pirates' first Top-10 draft pick since Austin Meadows (No. 9 overall) in 2013...Second-highest drafted player out of South Alabama's baseball program (Glenn Borgmann, 9th overall by Twins in 1971) and first Jaguar taken in the first round since 1990 (Mike Zimmerman, 27th overall by Pirates)...Enjoys hunting and boiled crawfish...New Orleans Saints are his favorite NFL team...Received \$4.4 million signing bous... Named "Best Defensive Outfielder" and "Best Outfield Arm" in the Pirates system by Baseball America before the 2022 season

**2021:** Began the season at Triple-A Indianapolis... Played in 12 games, recording nine hits and three home runs... Underwent season-ending shoulder surgery in May

**2020:** Spent season at the Pirates alternate training site in Altoona

2019: Spent the entire season with A-Adv. Bradenton...Led the Florida State League with 79 runs scored, ranked fifth with 57 walks, sixth with 121 hits, 23 stolen bases ranked tied for sixth and ranked ninth with a .347 on-base percentage...Among Pirates minor leaguers, 57 walks ranked second, 79 runs were third, tied for fourth with 121 hits and sixth with 23 stolen bases...Batted .206 through 4/23 and his first 17 games before four straight multi-hit games from 4/24-4/30 and a seven-game hitting streak from 4/24-5/4 boosted his average to .272 thanks to a .414 (12/29) stretch at the plate...Delivered first career walk-off hit on 5/15 vs. FTM with a 10th inning, bases-loaded infield single that lifted Bradenton to a 7-6 victory...Batting average dipped to .213 on 6/22 with a .148 (16/108) slide over 28 games from 5/19-6/22 that included two multi-hit games...Launched homers in two of three games from 5/31-6/2...Started in center field as the eighth hitter of the Florida State League All-Star Game on 6/15 in Jupiter and hit a solo homer in the second inning for the final run scored of a 2-0 win for the South Division All-Stars...Surged to hit .324 (69/213) over his final 57 games and ranked second in the Florida State League over that period with the second-best hit total (69) and on-base percentage (.389)...Compiled a 12-game hitting streak from 6/29-7/10 and hit .447 (21/47)...Went 4-for-4 on 7/5 vs. FLO...Hammered a pair of solo home runs on 8/17 @ LAK for

first career multi-homer game...Tied a career-high 12-game hitting streak from 8/11(2)-8/22 and batted .422 (19/45) with six multi-hit games and six doubles...Reached base in 29 of the final 30 games of the season from 7/26-8/29 with a .330 (36/109) batting average and .408 on-base percentage, the third-highest rate in the FSL over that period...Led FSL outfielders with 312 putouts and 322 total chances...Rated "Best Outfield Arm" in Pittsburgh system after the season by *Baseball America* 

**2018:** Made professional debut with short-season West Virginia Black Bears on  $\delta/21$  vs. SC and went 0-for-3 with a walk...Recorded first professional hit in next game on  $\delta/23$  vs. SC, going 3-for-4 with a double, RBI and scored a season-high three runs...Hit first career homer and tripled on 7/7 vs. AUB...Had two separate five-game hitting streaks in 12-day span from 7/20-8/5, batting .282 (12/46) during that stretch...Hit a lead-off homer on 7/25 vs. ABD...Selected as New York-Penn League Mid-Season All-Star. Started in center field and went 1-for-2 with two RBIs in NYPL All-Star Game in State College...Hit .288 with four homers, 15 RBIs and 22 runs in 36 games with the Black Bears...Promoted to Single-A West Virginia Power on 8/15...Went 1-for-4 with a triple in full-season deb....Rated at the end of the season as Pittsburgh's No. 4 prospect by Baseball America and No. 3 prospect by MLB.com...Ranked by Baseball America sthe New York-Penn League: No. 2 prospect

COLLEGE: Played three seasons at South Alabama and batted .318 with 28 homers, 125 RBIs, 34 doubles, two triples and 48 stolen bases over 174 career games...Entered University of South Alabama as a two-way player but gave up pitching early to protect his left arm and focus on hitting ... Named a Louisville Slugger Freshman All-America by Collegiate Baseball in 2016 after hitting .303 to lead the Jaguars...Also named to the NCAA Tallahassee (Fla.) Regional All-Tournament team after hitting .412 in four games as a freshman in 2016...Hit .356 as a sophomore with 11 homers in 2017, was named Second-Team All-America by the American Baseball Coaches Association/Rawlings...Also earned first-team All-South Central Region by the ABCA and First Team All-Sun Belt Conference honors...Played in 19 games for the USA Baseball Collegiate National Team during summer 2017 and ranked second in hits (21) and OBP (.449), and third in stolen bases (6) and batting average (.328)...Started the summer of 2017 with the Brewster Whitecaps of the Cape Cod League...Prior to his junior season, voted the Sun Belt Conference Preseason Player of the Year...Hit .296 with 13 homers, 38 RBIs, and 57 runs during his iunior season at South Alabama in 2018 and earned First Team All-Sun Belt Conference for the second consecutive year

				CA	REE	R ST/	ATIS	TICS							
YR	CLUB	AVG	G	AB	R	н	2B	3B	HR	RBI	BB	S0	SB	OBP	SLG
18	West Virginia (A-)	.288	36	139	22	40	9	1	4	15	15	40	9	.365	.453
	West Virginia (A)	.129	16	62	6	8	1	1	1	5	7	18	0	.225	.226
	2018 Totals (A-/A)	.239	52	201	28	48	10	2	5	20	22	58	9	.322	.383
19	Bradenton (A+)	.265	121	457	79	121	20	3	9	40	57	116	23	.347	.381
21	Indianapolis (AAA)	.220	12	41	6	9	0	0	3	7	6	8	3	.333	.439
MiLB	Totals (3 seasons)	.255	185	699	113	178	30	5	17	67	85	182	35	.339	.385

64

# TAHNAJ THOMAS • PITCHER



HEIGHT/WEIGHT: 6-4/190 BIRTHPLACE: Freeport, Bahamas BORN: June 16, 1999 ACQUIRED: Trade - CLE (2018)

# PERSONAL

BATS/THROWS: Right/Right RESIDES: Freeport, Bahamas AGE: 22 (Turns 23 on June 16) SCHOOL: N/A

### CAREER HIGHS

IP (START): 6.0 - 8/22/19 (BRS vs. PUL) IP (RELIEF): 3.2 - 8/19/17 (AZL IND vs. AZL CUB) RUNS ALLOWED: 7 - 9/5/21 (GBO vs. HV) STRIKEOUTS: 9 - 8/3/19 (BRS @ ELZ) WALKS: 7 - 6/24/21 (GBO vs. GVL) MOST HITS: 9 - 9/5/21 (GBO vs. HV)

### PROSPECT RANKINGS

2019 Baseball America No. 15 / MLB.com No. 19 Pirates prospect 2020 Baseball America No. 6/MLB.com No. 18 Pirates prospect 2021 Baseball America No. 8/ MLB.com No. 13 Pirates prospect 2022 Baseball America No. 18 / MLB.com No. 29 Pirates prospect

## CAREER HIGHLIGHTS

**CAREER TRANSACTIONS:** Signed by the Cleveland Indians as an international free-agent on December 5, 2016...Traded by the Cleveland Indians to the Pittsburgh Pirates on November 14, 2018 along with 2B Erik Gonzalez and RHP Dante Mendoza in exchange for RF Jordan Luplow and SS Max Moroff...

**CURVE CUTS:** Tahnaj A'kheel Thomas... Signed as an International Free Agent by Cleveland for \$200,000 at 17 years old... Acquired by the Pirates at just 19 years old... Was ranked as Cleveland's No. 30 prospect by MLBPipeline.com at the time of his trade to Pittsburgh... Rated best fastball in the Pirates system in 2020 by Baseball America... Would be just the ninth player born in the Bahamas to reach major league baseball, would join Marlins infielder Jazz Chisholm as an active MLB player, would be the first time since 1973 that two players from the Bahamas are in the majors at the same time...

**2021:** Spent the season with High-A Greensboro under manager Kieran Mattison... Matched his career-high with 16 appearances, all of them starts... Finished the season 3-3 with a 5.19 ERA in 60.2 innings pitched... Began the season with a 2.25 ERA in his first three starts (3 ER / 12.0 IP) and struck out 20 batters... Completed 5.0 innings just four times in 16 starts... Walked a career-high seven batters on June 24... Allowed a career-high seven runs and nine hits on September 5... Was placed on the injured list on September 9 and missed the rest of the season...

**2020:** Did not play due to the COVID-19 Pandemic **2019:** Spent the season with the Bristol Pirates...

Started 12 games, finishing with a 2-3 record and a

career-best 3.17 ERA in 48.1 innings... Allowed five home runs, walked 14 batters and struck out a career-best 59 batters... Struggled in first two starts, recording just five outs... Went 0-1 with a 2.38 ERA (3 ER / 22.2 IP) in the month of July, struck out 32 batters and issued just one walk... Struck out a career-best nine on August 3... Earned first career win on August 22 in a career-long six innings allowing one run... Finished 5.0 innings in four of his five starts in August... Finished tied for seventh in the Appalachian league in strikeouts...

**2018:** Spent the season with the Arizona League Indians... Made six starts in eight appearances with a 4.58 ERA... Allowed 12 runs in 19.2 innings... Walked 10 batters and struck out 27...Made improvements to his game despite a small work load... Traded by the Cleveland Indians to the Pittsburgh Pirates on November 14, 2018 along with 2B Erik Gonzalez and RHP Dante Mendoza in exchange for RF Jordan Luplow and SS Max Moroff...

**2017:** Made his professional debut with the Dominican League Indians on June 5 at 17 years old... Made three starts, allowing four runs in 5.1 innings...Walked eight batters and struck out five... Assigned to the Arizona League Indians on June 24...Appeared in 13 games, making 10 starts...Allowed 26 runs in 33 innings, with four home runs allowed...Walked 25 batters and struck out 29...Finished the season with an 0-5 record and a 5.63 ERA in 38.1 innings pitched

				CA	REEF	R STA	ATIST	ICS							
YR	CLUB	W-L	ERA	G	GS	CG	SHO	SV	IP	Н	R	ER	HR	BB	S0
17	DSL Indians (Rk.)	0-2	3.38	3	3	0	0	0	5.1	3	4	2	0	8	5
	AZL Indians (Rk.) 0-3 6.00 13 10 0 0 0 33.0 35 26 22 4 25 29														
	2017 Totals (Rk.) 0-5 5.63 16 13 0 0 0 38.1 38 30 24 4 33 34														
18	AZL Indians 1 (Rk.)	0-0	4.58	8	6	0	0	0	19.2	13	12	10	2	10	27
19	Bristol (Rk.)	2-3	3.17	12	12	0	0	0	48.1	40	22	17	5	14	59
21	Greensboro (A+)	3-3	5.19	16	16	0	0	0	60.2	61	40	35	13	35	62
Mile	3 Totals (4 seasons)	10-6	3.14	32	32	0	0	0	166.0	156	60	58	14	32	142



# NOE TORIBIO • PITCHER



HEIGHT/WEIGHT: 6-2/194 BIRTHPLACE: Santiago, D.R. BORN: August 25, 1999 ACQUIRED: International Free Agent (2016)

# PERSONAL

BATS/THROWS: Right/Right RESIDES: Santiago, D.R. AGE: 22 (Turns 23 on August 25) SCHOOL: N/A

# CAREER HIGHS

IP (START): 7.0, 8/30/19 (GB0 @ WV) IP (RELIEF): 4.0, 9/17/21 (ALT @ BOW) RUNS ALLOWED: 7,2x,last-6/18/18(GCLPIRvs.GCLBLU) STRIKEOUTS: 8 - 7/12/18 (GCL PIR vs. GCL NYY) WALKS: 5 - 6/30/17 (DSL PIR vs. DSL COOP) MOST HITS: 8, 2x, last 8/20/19 (GBO @ DEL)

# CAREER HIGHLIGHTS

**CAREER TRANSACTIONS:** Signed by the Pittsburgh Pirates as an international free-agent on July 2, 2016 to a minor league contract

**CURVE CUTS:** Noe Enmanuel Toribio...Signed by the Pirates at 16 years old for a \$100,000 signing bonus... 44 of 53 career appearances have been starts...

2021: Started the season in the Double-A Altoona rotation... Made eight starts in a career-high matching 14 appearances... Finished the season 2-2 with a 4.32 ERA in 50.0 innings pitched... Recorded the first hit and RBI of the season by an Altoona pitcher with a flare single into right field against Binghamton on 5/13... Struck out a season-high six batters on 5/27 vs. Erie over 5.0 innings and picked up his first AA win... Threw 93 pitches in 5.0 innings on 6/3 at Richmond, the most by a Curve starter and came in the 26th game of the season for the team ... Was placed on the injured list with a right forearm injury on July 2 and returned on August 18... Worked out of the bullpen after his return from the injured list ... Tossed four hitless innings in relief of Jeff Passantino on September 17 at Bowie, allowed three baserunners, two reached on errors (Curve committed a season-high five errors)... Finished the season piggy-backing out of the bullpen and recorded a 1.84 ERA in (3 ER / 14.2 IP) and 16 strikeouts...

2020: Did not play due to the COVID-19 Pandemic

**2019:** Split the campaign between Short-Season West Virginia and Single-A Greensboro where he went 5-3 with a 3.18 ERA in 14 appearances, 11 starts... Made four starts in seven appearances, starting four of his last five games before promotion... Earned a 2-1 record with a 2.40 ERA in 30 in nings pitched... Promoted to Single-A Greensboro on July 26... Made seven starts with the Grasshoppers, finishing 3-2 with a 3.79 ERA in 38 innings pitched... Pitched at least 5.0 innings in nine starts

including a career-high 7.0 innings in his final start... Finished the season with a 3.18 ERA in a career-high 68 innings pitched... Threw six no-hit innings on August 10 against Ashville... Threw five one-hit innings on two occations... Between both levels, held right-handed hitters to a .493 OPS, but allowed an .819 OPS to left-handed hitters

**2018:** Spent the season with the GCL Pirates... Made 12 starts, earning a 3-2 record with a 5.68 ERA in 50.2 innings pitched...Walked 22 batters and struck out 43...Threw reasonably well in June and July, but had a 6.35 ERA in August with opponents hitting .319 against him...Allowed a career-high even runs on June 18...Struck out a career high eight batters on July 12...

**2017:** Made his professional debut with the Dominican League Pirates on June 3...Made 13 starts, earning a 2-2 record with a 4.13 ERA in 56.2 innings pitched...Earned his first career win on June 9, going five innings and allowing one run to the DSL Indians...Struck out a season-best seven batters on August 5 against DSL Astros...Gave up seven home runs, walked 26 and struck out 49 batters on the season...Walked a career-most five batters on June 30...



				CA	REEF	R STA	TIST	ICS							
YR	CLUB	W-L	ERA	G	GS	CG	SHO	sv	IP	Н	R	ER	HR	BB	<b>SO</b>
17	DSL Pirates (Rk.)	2-2	4.13	13	13	1	0	0	56.2	63	39	26	7	26	49
18	GCL Pirates (Rk.)	3-2	5.68	12	12	0	0	0	50.2	55	38	32	3	22	43
19	West Virginia (A-)	2-1	2.40	7	4	0	0	1	30.0	20	10	8	2	8	31
	Greensboro (A)	3-2	3.79	7	7	0	0	0	38.0	31	16	16	3	12	35
	2019 Totals (A-/A)	5-3	3.18	14	11	0	0	1	68.0	51	26	24	5	20	66
21	Altoona (AA)	2-2	4.32	14	8	0	0	0	50.0	46	29	24	5	13	40
MiLE	B Totals (4 seasons)	12-9	4.23	53	44	1	0	1	225.1	215	132	106	20	81	198

# JARED TRIOLO • INFIELDER



HEIGHT/WEIGHT: 6-3/212 BIRTHPLACE: Nashua, New Hampshire BORN: February 8, 1998

ACQUIRED: Competitive Balance Round B (2019)

PERSONAL

BATS/THROWS: Right/Right RESIDES: Austin, Texas AGE: 24 SCHOOL: Houston

# **CAREER HIGHS**

HITS: 5 - 8/14/19 (WV @ BAT) RUNS: 3, 7x, last - 9/8/21 (GB0 @ JS) HOME RUNS: 1, 17x, last 9/18/21 (GB0 vs. HIC) RBI: 4, 2x, last - 7/27/21 (GB0 vs. WS) STOLEN BASES: 2, 2x, last - 7/17/21 (GB0 @ ROM) HITTING STREAK: 20 games - 7/24-8/18/21

# AWARDS & HONORS

2021 MiLB Gold Glove - Greensboro Grasshoppers 2021 MiLB.com Pittsburgh Organizational All-Star 2021 High-A East Post-season All-Star Selection 2021 Bill Mazeroski Defender-of-the-Year PROSPECT RANKINGS 2022 Baseball America No. 38/MLB.com No. 30 Pirates prospect

# CAREER HIGHLIGHTS

**CAREER TRANSACTIONS:** Drafted by the Pittsburgh Pirates in the Competitive Balance Round B (84th overall) of the 2019 First-Year Player Draft out of Houston... Signed on June 11, 2019...

**CURVE CUTS:** Jared Robert Triolo... Was born in Nashua, New Hampshire and moved to Texas before high school... Earned four varsity letters at Lake Travis High School in Austin, Texas... Mets prospect Brett Baty (1st Round, 2019) also graduated from Lake Travis High School... Also played basketball during his freshman year... Was a twotime defensive-MVP and team MVP... Led team to the best record in school history (34-4) in 2015... Was honored as the Texas High School All-Star Game MVP...Drafted after his junior year at Houston... Signed for the slotted amount of \$870,700... Greensboro teammates created and wore t-shirts on Thursday's in his honor during the 2021 season that said "Tree Hugger Thursdays"...

**2022:** Was a non-roster invitee to Pirates Spring Training...

2021: Spent the season at High-A Greensboro under manager Kieran Mattison ... Played as one of the best twoway players in the High-A East... Set career-highs in nearly every hitting category, including games played (108), average (.304), hits (128), runs scored (74), doubles (29), home runs (15), RBI (78), stolen bases (25), OBP (.369), and slugging (.480)... Led the High-A East in hits, doubles, and total bases... Finished third in the Pirates system in stolen bases and batting average while finishing in second in RBI behind Mason Martin (81) ... Finished with a .961 defensive fielding percentage, the best mark among all third basemen in Minor League Baseball... Named the Pirates Bill Mazeroski Defender-of-the-Year and earned a MiLB Gold Glove at third base ... Had a career-best 20game hitting streak from July 24 - August 18 ... Picked up three hits and four RBI on June 22... Had his second four-RBI game of the season on July 27... Picked up his play as the season went on, from July 1 through the end of the regular season batted .329 with 20 doubles, ten home runs and 47 runs batted in in 63 games, also was 18-of-22 stealing bases... Started all five games in the High-A East Championship Series and went 4-for-17 (.235) with one run batted in, three walks and 3-for-3 in stolen bases...

**2020:** Did not play due to the COVID-19 Pandemic

**2019:** Made his professional debut with the West Virginia Black Bears on June 19... Played in 60 games, hitting .239 with 19 doubles, five triples, two home runs, and 34 RBL... Recorded his first hit in a multi-hit game on June 20... Hit his first home run on June 23... Recorded five hits in a 5-for-6 game on August 14... Finished tied for second in doubles and in the top-20 in slugging in the New York-Penn League... Served as the team's primary third baseman but started 17 games at short... Had a .908 OPS against left-handed pitching, but just a .651 OPS mark against right-handers...

**COLLEGE:** Three-year starter for the University of Houston... Named to the American Athletic Conference's Second Team at third base in his junior year... No. 2 preseason draft prospect in the American conference and No. 69 in Perfect Game's Top 100 College Juniors in 2019... Posted a .332/.420/.512 stash as a junior with 18 doubles, seven home runs, 23 multi-hit games, and 44 RBI... Had more walks (31) than strikeouts (30) in his junior year... Went 13-for-15 in stolen bases in 2019... Led Houston at the plate and was third in the American with a .344 average in 2018... His 85 hits in 2018 were second-most in the AAC... Appeared in all 63 games as a freshman in 2017



	CAREER STATISTICS														
YR	CLUB	AVG	G	AB	R	н	2B	3B	HR	RBI	BB	S0	SB	OBP	SLG
19	West Virginia (A Short)	.239	60	234	30	56	19	5	2	34	27	49	3	.314	.389
21	Greensboro (A+)	.304	108	421	74	128	29	0	15	78	42	94	25	.369	.480
MiLB	Totals (2 seasons)	.281	168	655	104	184	48	5	17	112	69	143	28	.350	.447

67



# YEAR-BY-YEAR

		YEA	<b>\R-BY-Y</b>	EAR R	ECORDS		
YEAR	W-L (1st/2nd)	PCT	HOME	AWAY	PLACE	GB	MANAGER
1999	67-73	.479	33-36	34-37	6th	13.0	Marty Brown
2000	74-68	.521	39-32	35-36	4th	11.0	Marty Brown
2001	63-79	.444	38-34	25-45	5th	21.0	Dale Sveum
2002	72-69	.511	42-29	30-40	4th	21.0	Dale Sveum
2003	78-63	.553	38-31	40-32	2nd	10.0	Dale Sveum
2004	85-56	.603	46-23	39-33	1st	+5.5	Tony Beasley
2005	76-66	.535	40-32	36-34	2nd	8.0	Tony Beasley
2006	75-64	.540	43-27	32-37	2nd	10.5	Tim Leiper
2007	73-68	.518	39-33	34-35	3rd	8.5	Tim Leiper
2008	65-77	.458	33-38	32-39	5th	19.0	Tim Leiper
2009	62-80	.437	31-40	31-40	6th	27.0	Matt Walbeck
2010	82-60	.577	41-30	41-30	1st	+5.0	Matt Walbeck
2011	64-77	.454	34-38	30-39	6th	15.5	P.J. Forbes
2012	72-70	.507	44-27	28-43	3rd	10.5	P.J. Forbes
2013	63-79	.444	33-38	30-41	6th	14.0	Carlos Garcia
2014	61-81	.429	34-36	27-45	5th	18.0	Carlos Garcia
2015	74-68	.521	40-32	34-36	2nd	5.0	Tom Prince
2016	76-64	.543	43-25	33-39	2nd	0.5	Joey Cora
2017	74-66	.529	40-30	34-36	1st	+2.0	Michael Ryan
2018	78-60	.565	40-29	38-31	1st	+1.0	Michael Ryan
2019	69-71 (36-32/33-39)	.493	39-32	30-39	4th (2nd/4th)	9.0 (5.0/13.0)	Michael Ryan
2020			-No Seaso	n due to CO	VID-19 -		Dave Turgeon
2021	58-59	.496	28-30	38-29	5th	14.0	Miguel Perez
ALL-TIME	1561-1518	.506	838-702	731-816			

### Bold indicates years that Altoona made the E.L. Playoffs ALL-TIME REGULAR SEASON RECORD VS. OPPONENTS

-							-
TEAM	OVERALL	HOME	AWAY	TEAM	OVERALL	HOME	AWAY
Akron	216-247 (.466)	125-117 (.516)	91-130 (.411)	New Britain <sup>^</sup>	65-53 (.551)	34-22 (.607)	31-31 (.500)
Binghamton	110-92 (.544)	56-44 (.560)	54-48 (.529)	New Hampshire	e 52-48 (.520)	27-24 (.529)	25-24 (.510)
Bowie	170-182 (.482)	84-89 (.485)	86-93 (.480)	New Haven#	18-17 (.514)	10-8 (.556)	8-9 (.471)
Connecticut%	41-36 (.532)	17-17 (.500)	24-19 (.558)	Portland	66-66 (.500)	37-29 (.561)	29-37 (.439)
Erie	235-216 (.521)	111-107 (.509)	124-109 (.532)*	Reading	144-158 (.477)	81-72 (.529)	63-86 (.422)*
Harrisburg	212-188 (.530)	120-78 (.606)	92-110 (.455)	Richmond	117-94 (.554)	69-43 (.616)	48-51 (.484)
Hartford	16-15 (.516)	7-4 (.636)	9-11 (.450)^^	Somerset&	6-6 (.500)	3-3 (.500)	3-3 (.500)
				Trenton	93-100 (.482)	57-44 (.564)	36-56 (.391)

\* Includes 0-1 record at PNC Park in Pittsburgh, June 26, 2004 (considered Curve road game) and

0-1 record at Citizens Bank Park in Philadelphia, June 12, 2006

# The New Haven Ravens moved to Manchester, N.H. following the 2003 season

% The Connecticut Defenders moved to Richmond, Va. following the 2009 season

^ The New Britain Rock Cats moved to Hartford, Conn. following the 2015 season

^^ The Curve went 0-3 in three "road" games against Hartford in Altoona during the 2016 season

& The Somerset Patriots replaced Trenton as the New York Yankees affiliate prior to the 2021 season

# ALL-TIME MONTH-BY-MONTH RECORDS

Year	April	May	June	July	August	September	Final Record	
1999	9-11	15-16	18-11	14-14	9-18	2-3	67-73	
2000	8-14	14-15	18-11	15-14	18-11	1-3	74-68	
2001	10-15	11-17	10-17	17-11	13-17	2-2	63-79	
2002	12-12	18-12	13-13	15-15	12-17	2-0	72-69	
2003	12-12	15-14	19-9	14-14	18-13	0-1	78-63	
2004	11-10	17-12	20-9	14-11	19-11	4-3	85-56	
2005	10-9	16-13	17-13	14-14	15-16	4-1	76-66	
2006	15-8	18-12	13-12	15-12	14-17	0-3	75-64	
2007	9-11	14-16	17-11	16-12	15-16	2-2	73-68	
2008	10-15	11-17	14-14	16-15	13-16	1-0	65-77	
2009	6-14	9-20	12-17	15-14	18-10	2-5	62-80	
2010	14-6	19-12	17-10	10-19	20-9	2-4	82-60	
2011	10-11	17-13	7-20	12-17	17-12	1-4	64-77	
2012	8-14	16-14	14-13	16-13	15-16	3-0	72-70	
2013	11-14	10-20	15-12	15-11	11-21	1-1	63-79	
2014	10-12	10-23	9-18	18-13	13-15	1-0	61-81	
2015	12-6	16-14	14-15	15-15	14-14	3-4	74-68	
2016	9-13	19-9	16-12	14-15	16-12	2-3	76-64	
2017	13-9	15-13	12-15	15-14	16-14	3-1	74-66	
2018	11-10	14-14	16-11	15-13	20-11	2-1	78-60	
2019	12-12	12-16	19-9	11-16	15-16	0-2	69-71	
2020		-No Season Due to COVID-19-						
2021	0-0	14-9	14-11	13-13	11-15	6-11	58-59	
TOTALS	222-238	320-321	324-283	319-305	332-317	44-54	1561-1518	



HISTORY\RECORDS

# YEARLY BATTING LEADERS

## YEAR-BY-YEAR TEAM BATTING LEADERS BOLD - Single-season record: *ITAL/C* - Led Eastern League

	BOLD - Single-season record; <i>ITALIC</i> - Led Eastern League							
YEAR	AVG. (min. 300 TPA)	HITS	HOME RUNS	RBI				
1999	Adam Hyzdu (.316)	Tike Redman (143)	Adam Hyzdu (24)	Adam Hyzdu (78)				
2000	Rob Mackowiak (.297)	Rob Mackowiak (156)	Adam Hyzdu (31)	Adam Hyzdu (106)				
2001 2002	Rico Washington (.302) Tony Alvarez (.318)	Shaun Skrehot (125) Tony Alvarez (161)	Dan Meier (13) Carlos Rivera (22)	J.R. House (56) Carlos Rivera (84)				
2002	Kevin Nicholson (.294)	Chris Duffy (137)	Shawn Garrett (13)	Shawn Garrett (67)				
2003	Jeff Keppinger (.338)	Nate McLouth (166)	Ray Sadler (20)	Josh Bonifay (76)				
2005	Jose Bautista (.283)	Rajai Davis (140)	Josh Bonifay (25)	Jose Bautista (90)				
2006	Brett Roneberg (.303)	Javier Guzman (130)	Ray Sadler (15)	Simon Pond (78)				
2007	Steven Pearce (.334)	Neil Walker (124)	Adam Boeve (17)	Steven Pearce (72)				
2008	Jason Delaney (.292)	Brad Corley (131)	Jonel Pacheco (12)	Jonel Pacheco (52)				
2009	Jonel Pacheco (.275)	Jonel Pacheco (119)	Jonel Pacheco (14)	Jason Delaney (65)				
2010	Hector Gimenez (.305)	Josh Harrison (156)	Hector Gimenez (16)	Matt Hague (86)				
2011 2012	Starling Marte (.332) Brock Holt (.322)	<b>Starling Marte (178)</b> Brock Holt (123)	Quincy Latimore (15) Quincy Latimore (15)	Quincy Latimore (59) Matt Curry (76)				
2012	Alex Dickerson (.288)	Alex Dickerson (130)	Jarek Cunningham (19)	Alex Dickerson (68)				
2014	Elias Diaz (.328)	Alen Hanson (135)	Stetson Allie (21)	Willy Garcia (63)				
2015	Dan Gamache (.335)	Max Moroff (153)	Stetson Allie (17)	Josh Bell (60)				
2016	Harold Ramirez (.311)	Erich Weiss (126)	Stetson Allie/Eric Wood (16)	Erich Weiss (65)				
2017	Jerrick Suiter (.285)	Pablo Reyes (115)	Jordan Luplow (16)	Edwin Espinal (72)				
2018	Bryan Reynolds (.302)	Cole Tucker (134)	Will Craig (20)	Will Craig (102)				
2019	Jared Oliva (.277)	Jared Oliva (124)	Hunter Owen (15)	Logan Hill (69)				
2021	Cal Mitchell (.280)	Cal Mitchell (107)	Mason Martin (22)	Mason Martin (75)				
YEAR	RUNS SCORED	DOUBLES	TRIPLES	STOLEN BASES				
1999	Tike Redman (84)	A.Hernandez/K. Haverbusch (26)	Tike Redman (12)	Tike Redman (29)				
2000	Adam Hyzdu (96)	Adam Hyzdu (39)	Rico Washington (7)	Rob Mackowiak (18)				
2001	Shaun Skrehot (61)	S. Skrehot/C. Rivera (30)	Lee Evans (8)	Shaun Skrehot (24)				
2002	Tony Alvarez (79)	Tony Alvarez (37)	Shawn Garrett (8)	Tony Alvarez (29)				
2003 2004	Chris Duffy (84)	Kevin Nicholson (31)	3 Players Tied (6) Chris Duffy (6)	Chris Duffy (34) Chris Duffy (32)				
2004	<i>Nate McLouth (93)</i> Rajai Davis (82)	<i>Nate McLouth (40)</i> Jose Bautista (27)	Craig Stansberry (11)	Davis/Thompson (45)				
2006	Simon Pond (64)	Simon Pond (32)	Vic Buttler (14)	Buttler/Morgan (21)				
2007	Neil Walker (77)	Neil Walker (30)	J. Bowers/V. Buttler (4)	Vic Buttler (22)				
2008	Jonel Pacheco (64)	Brad Corley (25)	Shelby Ford (10)	Shelby Ford (19)				
2009	Jonel Pacheco (58)	Jason Delaney (25)	Jason Delaney (5)	Jonel Pacheco (15)				
2010	Chase d'Arnaud (91)	C. d'Arnaud/J. Harrison (33)	Chase d'Arnaud (9)	Chase d'Arnaud (33)				
2011	Starling Marte (91)	Starling Marte (38)	Brock Holt (9)	Starling Marte (24)				
2012 2013	Robbie Grossman (59) Adalberto Santos (62)	Matt Curry (34) Alex Dickerson (36)	Brock Holt (6) Mel Rojas, Jr. (9)	Adalberto Santos (17) Adalberto Santos (21)				
2013	Keon Broxton (67)	Willy Garcia (27)	Alen Hanson (12)	Drew Maggi (37)				
2015	Max Moroff (79)	Max Moroff (28)	Max Moroff/Josh Bell (6)	Max Moroff (17)				
2016	Eric Wood (63)	Barrett Barnes (28)	Erich Weiss (9)	Barrett Barnes (10)				
2017	Pablo Reyes (62)	Edwin Espinal (25)	Elvis Escobar/Cole Tucker (5)					
2018	Cole Tucker (77)	Ke'Bryan Hayes (31)	Cole Tucker/Ke'Bryan Hayes (7)					
2019	Jared Oliva (70)	Logan Hill (27)	Jared Oliva (6)	Jared Oliva (36)				
2021	Ji-Hwan Bae (63)	Mason Martin (29)	Ji-Hwan Bae/Oneil Cruz (5)	Ji-Hwan Bae (20)				
YEAR	GAMES PLAYED	AT-BATS	WALKS	STRIKEOUTS				
1999	Tike Redman (136)	Tike Redman (532)	Garrett Long (63)	Alex Hernandez (110)				
2000	Adam Hyzdu (142)	Rob Mackowiak (526)	Adam Hyzdu (94)	Adam Hyzdu (102)				
2001	Lee Evans (118)	Shaun Skrehot (468)	Richard Paz (52)	Lee Evans (116)				
2002	Shawn Garrett (131)	Tony Alvarez (507)	Rico Washington (60)	J.J. Davis (101)				
2003 2004	Chris Duffy (137) Nate McLouth (133)	Jose Castillo (498) Nate McLouth (515)	Chris Duffy (44) Nate McLouth (48)	Josh Bonifay (106) Josh Bonifay (96)				
2004	Rajai Davis (123)	Rajai Davis (499)	Tom Evans (51)	Craig Stansberry (114)				
2006	Javier Guzman (129)	Javier Guzman (485)	Simon Pond (59)	Simon Pond (121)				
2007	Andrew McCutchen (118)	Andrew McCutchen (446)	Neil Walker (53)	Adam Boeve (100)				
2008	Brad Corley (134)	Brad Corley (500)	Jason Delaney (68)	James Boone (107)				
2009	Jason Delaney (125)	Jason Delaney (435)	Jason Delaney (57)	Jason Delaney (90)				
2010	Miles Durham (136)	Chase d'Arnaud (530)	Matt Hague (61)	Miles Durham (139)				
2011	Brock Holt (132)	Starling Marte (536)	Brock Holt (50)	Quincy Latimore (140)				
2012 2013	Quincy Latimore (126) Jarek Cunningham (132)	Quincy Latimore (413) Jarek Cunningham (468)	Robbie Grossman (59) Adalberto Santos (59)	Jarek Cunningham (111) Jarek Cunningham (127)				
2013	Gift Ngoepe (131)	Alen Hanson (482)	Stetson Allie (71)	Willy Garcia (145)				
2015	Max Moroff (136)	Max Moroff (153)	Max Moroff (70)	Stetson Allie (135)				
2016	Erich Weiss (127)	Erich Weiss (256)	Eric Wood (52)	Stetson Allie (110)				
2017	Elvis Escobar (116)	Pablo Reyes (420)	Pablo Reyes (51)	Michael Suchy (95)				
2018	Cole Tucker (133)	Cole Tucker (517)	Ke'Bryan Hayes (57)	Logan Hill (132)				
2019	Bligh Madris (132)	Bligh Madris (457)	Mitchell Tolman (47)	Logan Hill (120)				
2021	Mason Martin (112)	Mason Martin (414)	Canaan Smith-Njigba (45)	Mason Martin (161)				



## YEAR-BY-YEAR TEAM PITCHING LEADERS

BOLD - Single-season record; ITALIC - Led Eastern Leagu

BOLD - Single-season record; ITALIC - Led Eastern League				
YEAR	ERA (min. 75 IP)	WINS	LOSSES	SAVES
1999	Paul Ah Yat (3.02)	Bronson Arroyo (15)	Brian O'Connor (11)	Matt Duff (12)
2000	Sam McConnell (1.61)	Brian O'Connor (12)	J. Grabow/S. Sparks (7)	Brian Smith (12)
2001	Justin Reid (2.54)	6 Players Tied (5)	C. Alvarado/C. Spurling (7)	Tony Pavlovich (12)
2002	Ben Shaffar (3.15)	Justin Reid (11)	John Grabow (13)	Chris Spurling (20)
2003	Landon Jacobsen (2.93)	Sean Burnett (14)	Landon Jacobsen (11)	Todd Ozias (21)
2004	Ian Snell (3.16)	Bryan Bullington (12)	3 Players Tied (7)	Jeff Miller (18)
2005	Brady Borner (2.08)	Matt Peterson (11)	Paul Stewart (10)	Justin Kaye (22)
2006	Shane Youman (1.51)	Landon Jacobsen (14)	Landon Jacobsen (9)	Brandon Knight (27)
2007	Dewon Brazelton (3.53)	Luis Munoz (12)	Josh Shortslef (13)	Matt Peterson (29)
2008	Yoslan Herrera (3.46)	Juan Mateo (7)	Derek Hankins/Josh Hill (11)	Ronald Belisario (9)
2009	Brad Lincoln (2.28)	Y.Herrera/D. Moskos (11)	Daniel Moskos (10)	Sean Smith (7)
2010	Michael Dubee (2.24)	J. Hughes/R. Owens (12)	J. Hughes/J. Wilson (8)	Daniel Moskos (21)
2011	Kyle McPherson (3.02)	Aaron Pribanic (10)	Mike Colla (11)	Noah Krol (24)
2012	Phil Irwin (2.93)	Brandon Cumpton (12)	Brandon Cumpton (11)	Vic Black (13)
2013	Casey Sadler (3.31)	Casey Sadler (11)	David Bromberg (12)	Luis Sanz (16)
2014	Adrian Sampson (2.55)	Adrian Sampson (10)	Joely Rodriguez (11)	Kenn Kasparek (13)
2015	Steven Brault (2.00)	Jason Creasy (12)	Zack Dodson (10)	Jhondaniel Medina (12)
2016	Cody Dickson (3.66)	Cody Dickson/Clay Holmes (10)	Tyler Eppler (10)	Montana DuRapau (22)
2017	Austin Coley (3.01)	Tanner Anderson/Alex McRae (10)	Tanner Anderson (8)	DuRapau/Scioneaux (14)
2018	Mitch Keller (2.72)	Mitch Keller/Cam Vieaux (9)	4 Players Tied (6)	Matt Eckelman (11)
2019	Cam Vieaux (2.23)	James Marvel (9)	Sean Brady (11)	Matt Eckelman (23)
2021	Trey McGough (3.41)	Trey McGough (6)	Travis MacGregor (9)	Melendez/Stratton (7)
YEAR	GAMES	INNINGS PITCHED	STRIKEOUTS	WALKS
<b>YEAR</b> 1999	GAMES David Daniels (55)	INNINGS PITCHED Brian O'Connor (153.1)	STRIKEOUTS Brian O'Connor (106)	WALKS Brian O'Connor (92)
1999	David Daniels (55)	Brian O'Connor (153.1)	Brian O'Connor (106)	Brian O'Connor (92)
1999 2000	<b>David Daniels (55)</b> Matt Duff (47)	Brian O'Connor (153.1) John Grabow (145.1)	Brian O'Connor (106) John Grabow (109) Carlos Alvarado (73) Adrian Burnside (122)	Brian O'Connor (92) John Grabow (65)
1999 2000 2001 2002 2003	<b>David Daniels (55)</b> Matt Duff (47) Clint Chrysler (51)	Brian O'Connor (153.1) John Grabow (145.1) Chris Spurling (121.2)	Brian O'Connor (106) John Grabow (109) Carlos Alvarado (73)	Brian O'Connor (92) John Grabow (65) John Grabow (39)
1999 2000 2001 2002	David Daniels (55) Matt Duff (47) Clint Chrysler (51) C. Chrysler/C. Spurling (51)	Brian O'Connor (153.1) John Grabow (145.1) Chris Spurling (121.2) Justin Reid (153.2)	Brian O'Connor (106) John Grabow (109) Carlos Alvarado (73) Adrian Burnside (122)	Brian O'Connor (92) John Grabow (65) John Grabow (39) Adrian Burnside (67)
1999 2000 2001 2002 2003 2004 2005	David Daniels (55) Matt Duff (47) Clint Chrysler (51) C. Chrysler/C. Spurling (51) Todd Ozias (51)	Brian O'Connor (153.1) John Grabow (145.1) Chris Spurling (121.2) Justin Reid (153.2) Landon Jacobsen (162.2)	Brian O'Connor (106) John Grabow (109) Carlos Alvarado (73) Adrian Burnside (122) Mike Connolly (90)	Brian O'Connor (92) John Grabow (65) John Grabow (39) Adrian Burnside (67) Landon Jacobsen (40) Bryan Bullington (47) Matt Peterson (74)
1999 2000 2001 2002 2003 2004 2005 2006	David Daniels (55) Matt Duff (47) Clint Chrysler (51) C. Chrysler/C. Spurling (51) Todd Ozias (51) Jeff Miller (52) Justin Kaye (53) Brandon Knight (51)	Brian O'Connor (153.1) John Grabow (145.1) Chris Spurling (121.2) Justin Reid (153.2) Landon Jacobsen (162.2) Ian Snell (151.0) Matt Peterson (143.2) Landon Jacobsen (154.0)	Brian O'Connor (106) John Grabow (109) Carlos Alvarado (73) Adrian Burnside (122) Mike Connolly (90) <b>Ian Snell (142)</b> Tom Gorzelanny (124) M. Connolly/J. Vasquez (87)	Brian O'Connor (92) John Grabow (65) John Grabow (39) Adrian Burnside (67) Landon Jacobsen (40) Bryan Bullington (47) Matt Peterson (74) Landon Jacobsen (55)
1999 2000 2001 2002 2003 2004 2005 2006 2007	David Daniels (55) Matt Duff (47) Clint Chrysler (51) C. Chrysler/C. Spurling (51) Todd Ozias (51) Jeff Miller (52) Justin Kaye (53) Brandon Knight (51) Matt Peterson (51)	Brian O'Connor (153.1) John Grabow (145.1) Chris Spurling (121.2) Justin Reid (153.2) Landon Jacobsen (162.2) Ian Snell (151.0) Matt Peterson (143.2) Landon Jacobsen (154.0) Josh Shortslef (149.1)	Brian O'Connor (106) John Grabow (109) Carlos Alvarado (73) Adrian Burnside (122) Mike Connolly (90) <b>Ian Snell (142)</b> Tom Gorzelanny (124) M. Connolly/J. Vasquez (87) Luis Munoz (89)	Brian O'Connor (92) John Grabow (65) John Grabow (39) Adrian Burnside (67) Landon Jacobsen (40) Bryan Bullington (47) Matt Peterson (74) Landon Jacobsen (55) Josh Shortslef (59)
1999 2000 2001 2002 2003 2004 2005 2006 2007 2008	David Daniels (55) Matt Duff (47) Clint Chrysler (51) C. Chrysler/C. Spurling (51) Todd Ozias (51) Jeff Miller (52) Justin Kaye (53) Brandon Knight (51) Matt Peterson (51) R. Belisario/P. Bresnehan (38)	Brian O'Connor (153.1) John Grabow (145.1) Chris Spurling (121.2) Justin Reid (153.2) Landon Jacobsen (162.2) Ian Snell (151.0) Matt Peterson (143.2) Landon Jacobsen (154.0) Josh Shortslef (149.1) Derek Hankins (119.0)	Brian O'Connor (106) John Grabow (109) Carlos Alvarado (73) Adrian Burnside (122) Mike Connolly (90) Ian Snell (142) Tom Gorzelanny (124) M. Connolly/J. Vasquez (87) Luis Munoz (89) Kyle Bloom (93)	Brian O'Connor (92) John Grabow (65) John Grabow (39) Adrian Burnside (67) Landon Jacobsen (40) Bryan Bullington (47) Matt Peterson (74) Landon Jacobsen (55) Josh Shortslef (59) Kyle Bloom (55)
1999 2000 2001 2002 2003 2004 2005 2006 2007 2008 2009	David Daniels (55) Matt Duff (47) Clint Chrysler (51) C. Chrysler/C. Spurling (51) Todd Ozias (51) Jeff Miller (52) Justin Kaye (53) Brandon Knight (51) Matt Peterson (51) R. Belisario/P. Bresnehan (38) Jeff Sues (40)	Brian O'Connor (153.1) John Grabow (145.1) Chris Spurling (121.2) Justin Reid (153.2) <b>Landon Jacobsen (162.2)</b> Ian Snell (151.0) Matt Peterson (143.2) Landon Jacobsen (154.0) Josh Shortslef (149.1) Derek Hankins (119.0) Daniel Moskos (149.0)	Brian O'Connor (106) John Grabow (109) Carlos Alvarado (73) Adrian Burnside (122) Mike Connolly (90) Ian Snell (142) Tom Gorzelanny (124) M. Connolly/J. Vasquez (87) Luis Munoz (89) Kyle Bloom (93) Mike Crotta (97)	Brian O'Connor (92) John Grabow (65) John Grabow (39) Adrian Burnside (67) Landon Jacobsen (40) Bryan Bullington (47) Matt Peterson (74) Landon Jacobsen (55) Josh Shortslef (59) Kyle Bloom (55) Daniel Moskos (58)
1999 2000 2001 2002 2003 2004 2005 2006 2007 2008 2009 2009 2010	David Daniels (55) Matt Duff (47) Clint Chrysler (51) C. Chrysler/C. Spurling (51) Todd Ozias (51) Jeff Miller (52) Justin Kaye (53) Brandon Knight (51) Matt Peterson (51) R. Belisario/P. Bresnehan (38) Jeff Sues (40) Michael Dubee (45)	Brian O'Connor (153.1) John Grabow (145.1) Chris Spurling (121.2) Justin Reid (153.2) <b>Landon Jacobsen (162.2)</b> Ian Snell (151.0) Matt Peterson (143.2) Landon Jacobsen (154.0) Josh Shortslef (149.1) Derek Hankins (119.0) Daniel Moskos (149.0) Jared Hughes (150.2)	Brian O'Connor (106) John Grabow (109) Carlos Alvarado (73) Adrian Burnside (122) Mike Connolly (90) <b>Ian Snell (142)</b> Tom Gorzelanny (124) M. Connolly/J. Vasquez (87) Luis Munoz (89) Kyle Bloom (93) Mike Crotta (97) Justin Wilson (134)	Brian O'Connor (92) John Grabow (65) John Grabow (39) Adrian Burnside (67) Landon Jacobsen (40) Bryan Bullington (47) Matt Peterson (74) Landon Jacobsen (55) Josh Shortslef (59) Kyle Bloom (55) Daniel Moskos (58) Justin Wilson (71)
1999 2000 2001 2002 2003 2004 2005 2006 2007 2008 2009 2010 2011	David Daniels (55) Matt Duff (47) Clint Chrysler (51) C. Chrysler/C. Spurling (51) Todd Ozias (51) Jeff Miller (52) Justin Kaye (53) Brandon Knight (51) Matt Peterson (51) R. Belisario/P. Bresnehan (38) Jeff Sues (40) Michael Dubee (45) Noah Krol (54)	Brian O'Connor (153.1) John Grabow (145.1) Chris Spurling (121.2) Justin Reid (153.2) Landon Jacobsen (162.2) Ian Snell (151.0) Matt Peterson (143.2) Landon Jacobsen (154.0) Josh Shortslef (149.1) Derek Hankins (119.0) Daniel Moskos (149.0) Jared Hughes (150.2) Aaron Pribanic (153.0)	Brian O'Connor (106) John Grabow (109) Carlos Alvarado (73) Adrian Burnside (122) Mike Connolly (90) <b>ian Snell (142)</b> Tom Gorzelanny (124) M. Connolly/J. Vasquez (87) Luis Munoz (89) Kyle Bloom (93) Mike Crotta (97) Justin Wilson (134) Jeff Locke (114)	Brian O'Connor (92) John Grabow (65) John Grabow (39) Adrian Burnside (67) Landon Jacobsen (40) Bryan Bullington (47) Matt Peterson (74) Landon Jacobsen (55) Josh Shortslef (59) Kyle Bloom (55) Daniel Moskos (58) Justin Wilson (71) Jeff Locke (46)
1999 2000 2001 2002 2003 2004 2005 2006 2007 2008 2007 2008 2009 2010 2011 2012	David Daniels (55) Matt Duff (47) Clint Chrysler (51) C. Chrysler/C. Spurling (51) Todd Ozias (51) Jeff Miller (52) Justin Kaye (53) Brandon Knight (51) Matt Peterson (51) R. Belisario/P. Bresnehan (38) Jeff Sues (40) Michael Dubee (45) Noah Krol (54) Vic Black (51)	Brian O'Connor (153.1) John Grabow (145.1) Chris Spurling (121.2) Justin Reid (153.2) Landon Jacobsen (162.2) Ian Snell (151.0) Matt Peterson (143.2) Landon Jacobsen (154.0) Josh Shortslef (149.1) Derek Hankins (119.0) Daniel Moskos (149.0) Jared Hughes (150.2) Aaron Pribanic (153.0) Brandon Cumpton (152.1)	Brian O'Connor (106) John Grabow (109) Carlos Alvarado (73) Adrian Burnside (122) Mike Connolly (90) <b>Ian Snell (142)</b> Tom Gorzelanny (124) M. Connolly/J. Vasquez (87) Luis Munoz (89) Kyle Bloom (93) Mike Crotta (97) Justin Wilson (134) Jeff Locke (114) Brandon Cumpton (88)	Brian O'Connor (92) John Grabow (65) John Grabow (39) Adrian Burnside (67) Landon Jacobsen (40) Bryan Bullington (47) Matt Peterson (74) Landon Jacobsen (55) Josh Shortslef (59) Kyle Bloom (55) Daniel Moskos (58) Justin Wilson (71) Jeff Locke (46) Nathan Baker (57)
1999 2000 2001 2002 2003 2004 2005 2006 2007 2008 2007 2008 2009 2010 2011 2011 2012 2013	David Daniels (55) Matt Duff (47) Clint Chrysler (51) C. Chrysler/C. Spurling (51) Todd Ozias (51) Jeff Miller (52) Justin Kaye (53) Brandon Knight (51) Matt Peterson (51) R. Belisario/P. Bresnehan (38) Jeff Sues (40) Michael Dubee (45) Noah Krol (54) <i>Vic Black</i> (51) Luis Sanz (47)	Brian O'Connor (153.1) John Grabow (145.1) Chris Spurling (121.2) Justin Reid (153.2) Landon Jacobsen (162.2) Ian Snell (151.0) Matt Peterson (143.2) Landon Jacobsen (154.0) Josh Shortslef (149.1) Derek Hankins (119.0) Daniel Moskos (149.0) Jared Hughes (150.2) Aaron Pribanic (153.0) Brandon Cumpton (152.1) David Bromberg (136.0)	Brian O'Connor (106) John Grabow (109) Carlos Alvarado (73) Adrian Burnside (122) Mike Connolly (90) <b>Ian Snell (142)</b> Tom Gorzelanny (124) M. Connolly/J. Vasquez (87) Luis Munoz (89) Kyle Bloom (93) Mike Crotta (97) Justin Wilson (134) Jeff Locke (114) Brandon Cumpton (88) David Bromberg (127)	Brian O'Connor (92) John Grabow (65) John Grabow (39) Adrian Burnside (67) Landon Jacobsen (40) Bryan Bullington (47) Matt Peterson (74) Landon Jacobsen (55) Josh Shortslef (59) Kyle Bloom (55) Daniel Moskos (58) Justin Wilson (71) Jeff Locke (46) Nathan Baker (57) David Bromberg (52)
1999 2000 2001 2002 2003 2004 2005 2006 2007 2008 2009 2010 2011 2012 2013 2014	David Daniels (55) Matt Duff (47) Clint Chrysler (51) C. Chrysler/C. Spurling (51) Todd Ozias (51) Jeff Miller (52) Justin Kaye (53) Brandon Knight (51) Matt Peterson (51) R. Belisario/P. Bresnehan (38) Jeff Sues (40) Michael Dubee (45) Noah Krol (54) <i>Vic Black (51)</i> Luis Sanz (47) Ryan Beckman (45)	Brian O'Connor (153.1) John Grabow (145.1) Chris Spurling (121.2) Justin Reid (153.2) <b>Landon Jacobsen (162.2)</b> Ian Snell (151.0) Matt Peterson (143.2) Landon Jacobsen (154.0) Josh Shortslef (149.1) Derek Hankins (119.0) Daniel Moskos (149.0) Jared Hughes (150.2) Aaron Pribanic (153.0) Brandon Cumpton (152.1) David Bromberg (136.0) Adrian Sampson (148.0)	Brian O'Connor (106) John Grabow (109) Carlos Alvarado (73) Adrian Burnside (122) Mike Connolly (90) Ian Snell (142) Tom Gorzelanny (124) M. Connolly/J. Vasquez (87) Luis Munoz (89) Kyle Bloom (93) Mike Crotta (97) Justin Wilson (134) Jeff Locke (114) Brandon Cumpton (88) David Bromberg (127) Adrian Sampson (99)	Brian O'Connor (92) John Grabow (65) John Grabow (39) Adrian Burnside (67) Landon Jacobsen (40) Bryan Bullington (47) Matt Peterson (74) Landon Jacobsen (55) Josh Shortslef (59) Kyle Bloom (55) Daniel Moskos (58) Justin Wilson (71) Jeff Locke (46) Nathan Baker (57) David Bromberg (52) Zack Dodson (46)
1999 2000 2001 2002 2003 2004 2005 2006 2007 2008 2009 2010 2011 2011 2011 2013 2014 2015	David Daniels (55) Matt Duff (47) Clint Chrysler (51) C. Chrysler/C. Spurling (51) Todd Ozias (51) Jeff Miller (52) Justin Kaye (53) Brandon Knight (51) Matt Peterson (51) R. Belisario/P. Bresnehan (38) Jeff Sues (40) Michael Dubee (45) Noah Krol (54) <i>Vic Black (51)</i> Luis Sanz (47) Ryan Beckman (45) Jhondaniel Medina (45)	Brian O'Connor (153.1) John Grabow (145.1) Chris Spurling (121.2) Justin Reid (153.2) Landon Jacobsen (162.2) Ian Snell (151.0) Matt Peterson (143.2) Landon Jacobsen (154.0) Josh Shortslef (149.1) Derek Hankins (119.0) Daniel Moskos (149.0) Jared Hughes (150.2) Aaron Pribanic (153.0) Brandon Cumpton (152.1) David Bromberg (136.0) Adrian Sampson (148.0) Zack Dodson (162.0)	Brian O'Connor (106) John Grabow (109) Carlos Alvarado (73) Adrian Burnside (122) Mike Connolly (90) Ian Snell (142) Tom Gorzelanny (124) M. Connolly/J. Vasquez (87) Luis Munoz (89) Kyle Bloom (93) Mike Crotta (97) Justin Wilson (134) Jeff Locke (114) Brandon Cumpton (88) David Bromberg (127) Adrian Sampson (99) Chad Kuhl (101)	Brian O'Connor (92) John Grabow (65) John Grabow (39) Adrian Burnside (67) Landon Jacobsen (40) Bryan Bullington (47) Matt Peterson (74) Landon Jacobsen (55) Josh Shortslef (59) Kyle Bloom (55) Daniel Moskos (58) Justin Wilson (71) Jeff Locke (46) Nathan Baker (57) David Bromberg (52) Zack Dodson (46) Jason Creasy (52)
1999 2000 2001 2002 2003 2004 2005 2006 2007 2008 2007 2008 2009 2010 2011 2012 2013 2014 2015 2016	David Daniels (55) Matt Duff (47) Clint Chrysler (51) C. Chrysler/C. Spurling (51) Todd Ozias (51) Jeff Miller (52) Justin Kaye (53) Brandon Knight (51) Matt Peterson (51) R. Belisario/P. Bresnehan (38) Jeff Sues (40) Michael Dubee (45) Noah Krol (54) <i>Vic Black (51)</i> Luis Sanz (47) Ryan Beckman (45) Jhondaniel Medina (45) Montana DuRapau (50)	Brian O'Connor (153.1) John Grabow (145.1) Chris Spurling (121.2) Justin Reid (153.2) Landon Jacobsen (162.2) Ian Snell (151.0) Matt Peterson (143.2) Landon Jacobsen (154.0) Josh Shortslef (149.1) Derek Hankins (119.0) Daniel Moskos (149.0) Jared Hughes (150.2) Aaron Pribanic (153.0) Brandon Cumpton (152.1) David Bromberg (136.0) Adrian Sampson (148.0) Zack Dodson (162.0) Tyler Eppler (162.1)	Brian O'Connor (106) John Grabow (109) Carlos Alvarado (73) Adrian Burnside (122) Mike Connolly (90) <b>Ian Snell (142)</b> Tom Gorzelanny (124) M. Connolly/J. Vasquez (87) Luis Munoz (89) Kyle Bloom (93) Mike Crotta (97) Justin Wilson (134) Jeff Locke (114) Brandon Cumpton (88) David Bromberg (127) Adrian Sampson (99) Chad Kuhl (101) Tyler Eppler (106)	Brian O'Connor (92) John Grabow (65) John Grabow (39) Adrian Burnside (67) Landon Jacobsen (40) Bryan Bullington (47) Matt Peterson (74) Landon Jacobsen (55) Josh Shortslef (59) Kyle Bloom (55) Daniel Moskos (58) Justin Wilson (71) Jeff Locke (46) Nathan Baker (57) David Bromberg (52) Zack Dodson (46) Jason Creasy (52) <b>Cody Dickson (93)</b>
1999 2000 2001 2002 2003 2004 2005 2006 2007 2008 2007 2010 2010 2011 2012 2013 2014 2015 2016 2017	David Daniels (55) Matt Duff (47) Clint Chrysler (51) C. Chrysler/C. Spurling (51) Todd Ozias (51) Jeff Miller (52) Justin Kaye (53) Brandon Knight (51) Matt Peterson (51) R. Belisario/P. Bresnehan (38) Jeff Sues (40) Michael Dubee (45) Noah Krol (54) <i>Vic Black (51)</i> Luis Sanz (47) Ryan Beckman (45) Jhondaniel Medina (45) Montana DuRapau (50) Tate Scioneaux (47)	Brian O'Connor (153.1) John Grabow (145.1) Chris Spurling (121.2) Justin Reid (153.2) Landon Jacobsen (162.2) Ian Snell (151.0) Matt Peterson (143.2) Landon Jacobsen (154.0) Josh Shortslef (149.1) Derek Hankins (119.0) Daniel Moskos (149.0) Jared Hughes (150.2) Aaron Pribanic (153.0) Brandon Cumpton (152.1) David Bromberg (136.0) Adrian Sampson (148.0) Zack Dodson (162.0) <i>Tyler Eppler (162.1)</i> Alex McRae (149.2)	Brian O'Connor (106) John Grabow (109) Carlos Alvarado (73) Adrian Burnside (122) Mike Connolly (90) <b>Ian Snell (142)</b> Tom Gorzelanny (124) M. Connolly/J. Vasquez (87) Luis Munoz (89) Kyle Bloom (93) Mike Crotta (97) Justin Wilson (134) Jeff Locke (114) Brandon Cumpton (88) David Bromberg (127) Adrian Sampson (99) Chad Kuhl (101) Tyler Eppler (106) Austin Coley (114)	Brian O'Connor (92) John Grabow (65) John Grabow (39) Adrian Burnside (67) Landon Jacobsen (40) Bryan Bullington (47) Matt Peterson (74) Landon Jacobsen (55) Josh Shortslef (59) Kyle Bloom (55) Daniel Moskos (58) Justin Wilson (71) Jeff Locke (46) Nathan Baker (57) David Bromberg (52) Zack Dodson (46) Jason Creasy (52) <b>Cody Dickson (93)</b> Yeudy Garcia (46)
1999 2000 2001 2002 2003 2004 2005 2006 2007 2008 2007 2010 2010 2011 2012 2013 2014 2015 2016 2017 2018	David Daniels (55) Matt Duff (47) Clint Chrysler (51) C. Chrysler/C. Spurling (51) Todd Ozias (51) Jeff Miller (52) Justin Kaye (53) Brandon Knight (51) Matt Peterson (51) R. Belisario/P. Bresnehan (38) Jeff Sues (40) Michael Dubee (45) Noah Krol (54) <i>Vic Black (51)</i> Luis Sanz (47) Ryan Beckman (45) Jhondaniel Medina (45) Montana DuRapau (50) <i>Tate Scioneaux (47)</i> Geoff Hartlieb (47)	Brian O'Connor (153.1) John Grabow (145.1) Chris Spurling (121.2) Justin Reid (153.2) Landon Jacobsen (162.2) Ian Snell (151.0) Matt Peterson (143.2) Landon Jacobsen (154.0) Josh Shortslef (149.1) Derek Hankins (119.0) Daniel Moskos (149.0) Jared Hughes (150.2) Aaron Pribanic (153.0) Brandon Cumpton (152.1) David Bromberg (136.0) Adrian Sampson (148.0) Zack Dodson (162.0) <i>Tyler Eppler (162.1)</i> Alex McRae (149.2) Taylor Hearn (104.0)	Brian O'Connor (106) John Grabow (109) Carlos Alvarado (73) Adrian Burnside (122) Mike Connolly (90) Ian Snell (142) Tom Gorzelanny (124) M. Connolly/J. Vasquez (87) Luis Munoz (89) Kyle Bloom (93) Mike Crotta (97) Justin Wilson (134) Jeff Locke (114) Brandon Cumpton (88) David Bromberg (127) Adrian Sampson (99) Chad Kuhl (101) Tyler Eppler (106) Austin Coley (114) Taylor Hearn (107)	Brian O'Connor (92) John Grabow (65) John Grabow (39) Adrian Burnside (67) Landon Jacobsen (40) Bryan Bullington (47) Matt Peterson (74) Landon Jacobsen (55) Josh Shortslef (59) Kyle Bloom (55) Daniel Moskos (58) Justin Wilson (71) Jeff Locke (46) Nathan Baker (57) David Bromberg (52) Zack Dodson (46) Jason Creasy (52) Cody Dickson (93) Yeudy Garcia (46) Sean Keselica (43)
1999 2000 2001 2002 2003 2004 2005 2006 2007 2008 2009 2010 2011 2012 2013 2014 2015 2014 2015 2016 2017 2018 2019	David Daniels (55) Matt Duff (47) Clint Chrysler (51) C. Chrysler/C. Spurling (51) Todd Ozias (51) Jeff Miller (52) Justin Kaye (53) Brandon Knight (51) Matt Peterson (51) R. Belisario/P. Bresnehan (38) Jeff Sues (40) Michael Dubee (45) Noah Krol (54) <i>Vic Black</i> (51) Luis Sanz (47) Ryan Beckman (45) Jhondaniel Medina (45) Montana DuRapau (50) <i>Tate Scioneaux (47)</i> Geoff Hartlieb (47) Matt Eckelman (45)	Brian O'Connor (153.1) John Grabow (145.1) Chris Spurling (121.2) Justin Reid (153.2) <b>Landon Jacobsen (162.2)</b> Ian Snell (151.0) Matt Peterson (143.2) Landon Jacobsen (154.0) Josh Shortslef (149.1) Derek Hankins (119.0) Daniel Moskos (149.0) Jared Hughes (150.2) Aaron Pribanic (153.0) Brandon Cumpton (152.1) David Bromberg (136.0) Adrian Sampson (148.0) Zack Dodson (162.0) <i>Tyler Eppler (162.1)</i> Alex McRae (149.2) Taylor Hearn (104.0) Sean Brady (138.0)	Brian O'Connor (106) John Grabow (109) Carlos Alvarado (73) Adrian Burnside (122) Mike Connolly (90) Ian Snell (142) Tom Gorzelanny (124) M. Connolly/J. Vasquez (87) Luis Munoz (89) Kyle Bloom (93) Mike Crotta (97) Justin Wilson (134) Jeff Locke (114) Brandon Cumpton (88) David Bromberg (127) Adrian Sampson (99) Chad Kuhl (101) Tyler Eppler (106) Austin Coley (114) Taylor Hearn (107) Pedro Vasquez (91)	Brian O'Connor (92) John Grabow (65) John Grabow (39) Adrian Burnside (67) Landon Jacobsen (40) Bryan Bullington (47) Matt Peterson (74) Landon Jacobsen (55) Josh Shortslef (59) Kyle Bloom (55) Daniel Moskos (58) Justin Wilson (71) Jeff Locke (46) Nathan Baker (57) David Bromberg (52) Zack Dodson (46) Jason Creasy (52) <b>Cody Dickson (93)</b> Yeudy Garcia (46) Sean Keselica (43) Sean Brady (36)
1999 2000 2001 2002 2003 2004 2005 2006 2007 2008 2007 2010 2010 2011 2012 2013 2014 2015 2016 2017 2018	David Daniels (55) Matt Duff (47) Clint Chrysler (51) C. Chrysler/C. Spurling (51) Todd Ozias (51) Jeff Miller (52) Justin Kaye (53) Brandon Knight (51) Matt Peterson (51) R. Belisario/P. Bresnehan (38) Jeff Sues (40) Michael Dubee (45) Noah Krol (54) <i>Vic Black (51)</i> Luis Sanz (47) Ryan Beckman (45) Jhondaniel Medina (45) Montana DuRapau (50) <i>Tate Scioneaux (47)</i> Geoff Hartlieb (47)	Brian O'Connor (153.1) John Grabow (145.1) Chris Spurling (121.2) Justin Reid (153.2) Landon Jacobsen (162.2) Ian Snell (151.0) Matt Peterson (143.2) Landon Jacobsen (154.0) Josh Shortslef (149.1) Derek Hankins (119.0) Daniel Moskos (149.0) Jared Hughes (150.2) Aaron Pribanic (153.0) Brandon Cumpton (152.1) David Bromberg (136.0) Adrian Sampson (148.0) Zack Dodson (162.0) <i>Tyler Eppler (162.1)</i> Alex McRae (149.2) Taylor Hearn (104.0)	Brian O'Connor (106) John Grabow (109) Carlos Alvarado (73) Adrian Burnside (122) Mike Connolly (90) Ian Snell (142) Tom Gorzelanny (124) M. Connolly/J. Vasquez (87) Luis Munoz (89) Kyle Bloom (93) Mike Crotta (97) Justin Wilson (134) Jeff Locke (114) Brandon Cumpton (88) David Bromberg (127) Adrian Sampson (99) Chad Kuhl (101) Tyler Eppler (106) Austin Coley (114) Taylor Hearn (107)	Brian O'Connor (92) John Grabow (65) John Grabow (39) Adrian Burnside (67) Landon Jacobsen (40) Bryan Bullington (47) Matt Peterson (74) Landon Jacobsen (55) Josh Shortslef (59) Kyle Bloom (55) Daniel Moskos (58) Justin Wilson (71) Jeff Locke (46) Nathan Baker (57) David Bromberg (52) Zack Dodson (46) Jason Creasy (52) Cody Dickson (93) Yeudy Garcia (46) Sean Keselica (43)

## **CURVE 10-GAME WINNERS**

1999	Bronson Arroyo (15)
2000	Brian O'Connor (12)
	Wilson Guzman (10)
2002	Justin Reid (11)
2003	Sean Burnett (14)
	Bryan Bullington (12)
	Ian Šnell (11)
2005	Matt Peterson (11)
2006	Landon Jacobsen (14)
2007	Luis Munoz (12)
2009	
	Yoslan Herrera (11)

2010	Jared Hughes (12)
	Rudy Owens (12)
	Justin Wilson (11)
2011	Aaron Pribanic (10)
2012	Brandon Cumpton (12)
2013	Casey Sadler (11)
2014	Adrian Sampson (10)
2015	Jason Creasy (12)
	Chad Kuhl (11)
2016	Cody Dickson (10)
	Clay Holmes (10)
	Alex McRae (10)



## SINGLE-SEASON TEAM GENERAL RECORDS

Most Usses       81 (201         Highest Winning Percentage       .603 (200         Lowest Winning Percentage       .429 (201         Most Home Wins       .46 (200         Most Home Wins       .429 (201         Most Home Wins       .429 (201         Most Home Wins       .429 (201         Most Home Usses       .40 (200         Most Road Wins       .41 (201         Most Extra-Inning Games       .41 (201         Most Extra-Inning Games       .9 (2008, 201         Most Extra-Inning Uins       .9 (2008, 201         Most Losses, Month       .20, 3x, last - (August 201         Most Losses, Month       .20, 3x, last - (August 201         Most Losses, Month       .23 (May 201         Most Losses vs. One Club, Season       .16, 2x, last - Richmond (201         Most Losses vs. One Club, Season       .17 vs. Akron (200         Most Pitchers Used       .60 (200         Fewest Players Used       .37 (200         Most Shutout Wins       .10 (202, 2003, 203         Most Shutout Wins       .18 (201         Most Consecutive Wins       .10 (July 24 - August 2, 200         Most Consecutive Wins       .10 (July 22 - August 2, 200         Home       .10 (July 22 - August 2, 200	Most Wins	85 (2	2007)
Highest Winning Percentage       .603 (200         Lowest Winning Percentage       .429 (201         Most Home Wins       .46 (200         Most Home Losses       .40 (200         Most Road Wins       .41 (201         Most Road Losses       .45, 2x, last - (201)         Most Extra-Inning Games       .18 (201)         Most Extra-Inning Losses       .10, 2x, last - (201)         Most Extra-Inning Losses       .10, 2x, last - (201)         Most Wins, Month       .20, 3x, last - (August 201)         Most Wins S, Month       .21 (May 201)         Most Usses w. One Club, Season       .16, 2x, last - Richmond (201)         Most Players Used       .37 (200)         Most Players Used       .37 (200)         Most Shutout Usses       .18 (201)         Most Shutout Losses       .10 (July 24 - August 2, 200)         Most Consecutive Wins       .10 (July 24 - August 2, 200)         Home       .10 (July 24 - August 2, 200)         Most Consecutive Losses       .11 (April 15-26, 200)			
Lowest Winning Percentage			· ·
Most Home Wins       46 (200,         Most Home Losses       40 (200)         Most Road Wins       41 (201)         Most Road Losses       45, 2x, last - (201,         Most Extra-Inning Games       18 (201)         Most Extra-Inning Games       9 (2008, 201)         Most Extra-Inning Uins       9 (2008, 201)         Most Extra-Inning Losses       10, 2x, last - (201,         Most Wins, Month       20, 3x, last - (August 201)         Most Losses, Month       23 (May 201,         Most Losses, Month       23 (May 201,         Most Uins vs. One Club, Season       16, 2x, last - Richmond (201)         Most Losses vs. One Club, Season       17 vs. Akron (200)         Most Players Used       60 (200)         Fewest Players Used       36 (200)         Fewest Pitchers Used       36 (200)         Fewest Pitchers Used       15 (201,         Most Shutout Losses       10 (July 24 - August 2, 200,         Most Consecutive Wins       10 (July 24 - August 2, 200,         Home       10 (July 22 - August 9, 201,         Road       9 (May 15-26, 201)         Most Consecutive Losses       11 (April 15-26, 200)			
Most Home Losses       40 (200'         Most Road Wins       41 (201)         Most Road Losses       45, 2x, last - (201)         Most Extra-Inning Games       18 (201)         Most Extra-Inning Losses       9 (2008, 201)         Most Extra-Inning Losses       10, 2x, last - (August 2013)         Most Wins, Month       20, 3x, last - (August 2013)         Most Losses, Month       23 (May 2014)         Most Losses, Nonth       23 (May 2014)         Most Losses vs. One Club, Season       16, 2x, last - Richmond (2011)         Most Losses vs. One Club, Season       17 vs. Akron (2007)         Most Players Used       60 (200)         Fewest Players Used       37 (2002, 2003, 202)         Most Shutout Usese       18 (2011)         Most Consecutive Wins       18 (2011)         Most Consecutive Wins       18 (2011)         Most Consecutive Wins       10 (July 24 - August 2, 2003)         Home       10 (July 24 - August 2, 2001)         Most Consecutive Losses       10 (July 22 - August 9, 2014)         Most Consecutive Losses       11 (April 15-26, 2001)			
Most Road Wins       41 (2010)         Most Road Losses			
Most Road Losses			
Most Extra-Inning Games       18 (201'         Most Extra-Inning Wins       9 (2008, 201'         Most Extra-Inning Losses       10, 2x, last - (201         Most Wins, Month       20, 3x, last - (August 201's)         Most Wins, Month       20, 3x, last - (August 201's)         Most Wins vs. One Club, Season       16, 2x, last - Richmond (201's)         Most Losses vs. One Club, Season       16, 2x, last - Richmond (201's)         Most Losses vs. One Club, Season       16, 2x, last - Richmond (201's)         Most Players Used       60 (200's)         Fewest Players Used       37 (200's)         Most Pitchers Used       36 (200's)         Fewest Pitchers Used       18 (201's)         Most Shutout Wins       18 (201's)         Most Consecutive Wins       10 (July 24 - August 2, 200's)         Home       10 (July 24 - August 2, 200's)         Most Consecutive Losses       11 (April 15-26, 200's)			
Most Extra-Inning Wins       9 (2008, 2011)         Most Extra-Inning Losses       10, 2x, last - (2014)         Most Wins, Month       20, 3x, last - (August 2014)         Most Losses, Month       23 (May 2014)         Most Wins vs. One Club, Season       16, 2x, last - Richmond (2014)         Most Losses vs. One Club, Season       17 vs. Akron (2007)         Most Players Used       60 (2000)         Fewest Players Used       37 (2003)         Most Pitchers Used       36 (2000)         Fewest Players Used       36 (2000)         Fewest Pitchers Used       36 (2000)         Fewest Pitchers Used       18 (2011)         Most Shutout Useses       15 (2013)         Most Consecutive Wins       10 (July 24 - August 2, 2007)         Home       10 (July 22 - August 9, 2014)         Road       9 (May 15-26, 2011)         Most Consecutive Losses       11 (April 15-26, 2001)			
Most Extra-Inning Losses       10, 2x, last - (2014)         Most Wins, Month       20, 3x, last - (August 2013)         Most Losses, Month       23 (May 2011)         Most Wins vs. One Club, Season       16, 2x, last - Richmond (2011)         Most Losses vs. One Club, Season       16, 2x, last - Richmond (2011)         Most Losses vs. One Club, Season       17 vs. Akron (2007)         Most Players Used       60 (2007)         Fewest Players Used       37 (2003)         Most Pitchers Used       37 (2003)         Most Shutout Wins       18 (2017)         Most Shutout Losses       15 (2012)         Most Consecutive Wins       10 (July 24 - August 2, 2002)         Home       10 (July 24 - August 2, 2001)         Most Consecutive Losses       11 (April 15-26, 2001)			
Most Wins, Month       20, 3x, last - (August 2011         Most Losses, Month       23 (May 2011         Most Wins vs. One Club, Season       16, 2x, last - Richmond (2011)         Most Losses vs. One Club, Season       17 vs. Akron (2001)         Most Players Used       60 (200)         Fewest Players Used       37 (2002)         Most Shutout Used       36 (200)         Fewest Pitchers Used       36 (200)         Fewest Pitchers Used       36 (200)         Most Shutout Uses       18 (2011)         Most Shutout Usese       15 (2012)         Most Consecutive Wins       10 (July 24 - August 2, 2002)         Home       0 (July 22 - August 9, 2014)         Road       9 (May 15-26, 2011)         Most Consecutive Losses       11 (April 15-26, 2001)			
Most Losses, Month         23 (May 201- Most Wins vs. One Club, Season           Most Wins vs. One Club, Season         16, 2x, last - Richmond (201)           Most Losses vs. One Club, Season         17 vs. Akron (200)           Most Players Used         60 (200)           Fewest Players Used         37 (200)           Most Shutout Sed         36 (200)           Fewest Pitchers Used         36 (200)           Fewest Pitchers Used         36 (200)           Fewest Pitchers Used         36 (200)           For Shutout Wins         18 (201- Most Shutout Losses           Most Consecutive Wins         15 (201- Most Consecutive Wins           Mode         10 (July 24 - August 2, 200)           Home         10 (July 22 - August 9, 201- Road           Most Consecutive Losses         11 (April 15-26, 200)			
Most Wins vs. One Club, Season       16, 2x, last - Richmond (2010         Most Losses vs. One Club, Season       17 vs. Akron (2000)         Most Players Used       60 (200)         Fewest Players Used       37 (2003)         Most Pitchers Used       36 (200)         Fewest Pitchers Used       18 (2010)         Most Shutout Wins       18 (2010)         Most Consecutive Wins       15 (2011)         Most Consecutive Wins       10 (July 24 - August 2, 2000)         Home       10 (July 22 - August 9, 2011)         Road       9 (May 15-26, 2011)         Most Consecutive Losses       11 (April 15-26, 2000)			
Most Losses vs. One Club, Season       17 vs. Akron (2007)         Most Players Used       60 (200)         Fewest Players Used       37 (2003)         Most Pitchers Used       36 (200)         Fewest Pitchers Used       36 (200)         Fewest Pitchers Used       10 (2002)         Most Shutout Wins       18 (2017)         Most Shutout Losses       15 (2017)         Most Consecutive Wins       10 (July 24 - August 2, 2007)         Home       10 (July 22 - August 9, 2011)         Road       9 (May 15-26, 2011)         Most Consecutive Losses       11 (April 15-26, 2000)			
Most Players Used       60 (200         Fewest Players Used       37 (200         Most Pitchers Used       36 (200         Fewest Pitchers Used       22 (2002, 2003, 202         Most Shutout Wins       18 (201         Most Shutout Losses       15 (201         Most Consecutive Wins       10 (July 24 - August 2, 200)         Home       10 (July 22 - August 9, 201)         Road       9 (May 15-26, 201)         Most Consecutive Losses       11 (April 15-26, 200)			
Fewest Players Used			
Most Pitchers Used         36 (200           Fewest Pitchers Used         22 (2002, 2003, 202           Most Shutout Wins         18 (201           Most Shutout Losses         15 (201           Most Consecutive Wins         10 (July 24 - August 2, 200           Home         10 (July 22 - August 9, 201           Road         9 (May 15-26, 201)           Most Consecutive Losses         11 (April 15-26, 200)			
Fewest Pitchers Used         22 (2002, 2003, 202           Most Shutout Wins         18 (201           Most Shutout Losses         15 (201           Most Consecutive Wins         10 (July 24 - August 2, 200)           Home         10 (July 22 - August 9, 201)           Road         9 (May 15-26, 201)           Most Consecutive Losses         11 (April 15-26, 200)			
Most Shutout Wins         18 (201           Most Shutout Losses         15 (201           Most Consecutive Wins         10 (July 24 - August 2, 200           Home         10 (July 22 - August 2, 201           Road         9 (May 15-26, 2011)           Most Consecutive Losses         11 (April 15-26, 2001)			
Most Shutout Losses         15 (2013)           Most Consecutive Wins         10 (July 24 - August 2, 2003)           Home         10 (July 22 - August 9, 2014)           Road         9 (May 15-26, 2014)           Most Consecutive Losses         11 (April 15-26, 2004)			
Most Consecutive Wins         10 (July 24 - August 2, 200           Home         10 (July 22 - August 9, 201           Road         9 (May 15-26, 201           Most Consecutive Losses         11 (April 15-26, 200			
Home			
Road			
Most Consecutive Losses			
nome			
Dead 12 ( July 2E August 10, 201)			
Road			
Most Consecutive Wins to Begin a Season			
Most Consecutive Losses to Begin a Season	MOST CONSECUTIVE LOSSES TO BEGIN a Season		1009)

## SINGLE-SEASON TEAM BATTING RECORDS

Highest Batting Average	
Lowest Batting Average	
Most Runs Scored	
Fewest Runs Scored	
Most Games, 10 or More Runs Scored	
Most Games, 10 or More Runs Allowed	
Most Hits	
Fewest Hits	
Most Doubles	
Fewest Doubles	
Most Triples	
Fewest Triples	
Most Home Runs	
Fewest Home Runs	
Most Home Runs, Home	
Most Home Runs, Road	
Fewest Home Runs, Home	
Fewest Home Runs, Road	
Most Grand Slams	
Most Players 10 or More HR	
Most Players 20 or More HR	
Most Extra-Base Hits	
Fewest Extra-Base Hits	
Most Stolen Bases	
Fewest Stolen Bases	
Most Times Caught Stealing	
Fewest Times Caught Stealing	
Most Strikeouts	
Fewest Strikeouts	
Most Base on Balls	
Fewest Base on Balls	



Lowest ERA	3 33 (2003)
Highest ERA	
Most Complete Games	
Fewest Complete Games	
Most Shutouts	
Fewest Shutouts	
Fewest Runs Allowed	
Most Runs Allowed	
Fewest Hits Allowed	
Most Hits Allowed	
Fewest Base on Balls Allowed	
Most Base on Balls Allowed	
Fewest Home Runs Allowed	
Most Home Runs Allowed	
Most Strikeouts	
Fewest Strikeouts	
Most Saves	
Fewest Saves	
Fewest Hit by Pitch	
Most Hit by Pitch	
Fewest Wild Pitches	
Most Wild Pitches	
Fewest Starting Pitchers Used	
Most Starting Pitchers Used	
Most Consecutive Shutout Innings	
Most 10-Game Winners	

## SINGLE-SEASON TEAM FIELDING RECORDS

Highest %	
Lowest %	
Most Errors	
Fewest Errors	
Most Passed Balls	
Fewest Passed Balls	
Most Double Plays Turned	

## SINGLE-SEASON INDIVIDUAL BATTING RECORDS

\*\*\*Note: Records for averages and percentages are based on a minimum of 300 plate appearances

Highest Average	
RH	
LH	
Switch-Hitter	
Lowest Average	
RH	
LH	
Switch-Hitter	
Most Home Runs	
RH	
LH	
Switch-Hitter	
Home	
Road	
Month	14, Brad Eldred (August, 2004)
Most Plate Appearances without a HR, Season	387, Brandon Chaves (2007)
Most Grand Slams	
Most Games Played	142, Adam Hyzdu (2000)
Most At-Bats	536, Starling Marte (2011)
Most Plate Appearances	
Longest Hitting Streak	
Longest On-Base Streak	
Most Consecutive Games with a HR	
Most Consecutive Games with an RBI	12, Jason Delaney (July 15-26, 2007)
Most Runs Scored	
Most Hits	
RH	, 5
LH	
Switch-Hitter	
Pitcher	



## SINGLE-SEASON INDIVIDUAL BATTING RECORDS (CONT.)

Most RBI Month	
Month	
Pitcher	6. Wardell Starling (2006)
Most Extra-Base Hits	72 Adam Hyzdu (2000)
Most Singles	
Most Doubles	
Most Doubles Most Base on Balls Most Stolen Bases. Most Stolen Bases. Most Times Caught Stealing. Most Sacrifice Hits	
Most Base on Balls	94, Adam Hyzdu (2000)
Most Stolen Bases	
Most Times Caught Stealing	
Most Sacrifice Hits	16, Luis Figueroa (1999)
Most Sacrifice Flies	
Most Intentional Walks	
Most Strikeouts	145, Willy Garcia (2014)
Fewest Strikeouts (min. 300 Plate Appearances)	
Most Hit by Pitch	
Highest On-Base%	405, Adam Hyzdu (2000)
Highest Slugging %	612, Adam Hyzdu (1999)
Most Hit by Pitch	

### SINGLE-SEASON INDIVIDUAL PITCHING RECORDS

\*\*\*Note: Records for ERA and percentages are based on a minimum of 75 Innings Pitched

Lowest ERA, RHP	Lowest ERA. LHP.	
Most Wins, LHP       14, Sean Burnett (2003)         Most Wins, RHP       15, Bronson Arroyo (1999)         Most Consecutive Wins       9, Yoslan Herrera (April 30 - August 15, 2009)         Most Losses, LHP       12, David Bromberg (2013)         Most Consecutive Losses       9, (Derek Hankins, June 15 - August 26, 2008)         Most Consecutive Losses       9, (Derek Hankins, June 15 - August 26, 2008)         Most Games Started       27, T. Eppler (2016), Z. Dodson (2015), B. Cumpton (2012), A. Pribanic (2011),         Most Games Started       27, T. Eppler (2016), Z. Dodson (2015), B. Cumpton (2012), A. Pribanic (2011),         Most Appearances       55, David Daniets (1999)         Most Strikeouts       162.2, Landon Jacobsen (2003)         Highest Strikeout-to-Walk Ratio       162.2, Landon Jacobsen (2003)         Highest Strikeout-to-Walk Ratio       162.2, Landon Jacobsen (2001)         Lowest Strikeout-to-Walk Ratio		
Most Wins, RHP.       15, Bronson Arroyo (1999)         Most Consecutive Wins       9, Yoslan Herrera (April 30 - August 15, 2009)         Most Consecutive Wins to Open Season       9, Yoslan Herrera (April 30 - August 15, 2009)         Most Losses, LHP       13, John Grabow (2002)         Most Consecutive Losses       12, David Bromberg (2013)         Most Consecutive Losses       9, (Derek Hankins, June 15 - August 26, 2008)         Most Consecutive Scoreless Innings Pitched       25.1, Jared Lakind (April 27-June 23, 2016)         Most Appearances		
Most Consecutive Wins.       9, Yoslan Herrera (April 30 - August 15, 2009)         Most Consecutive Wins to Open Season       9, Yoslan Herrera (April 30 - August 15, 2009)         Most Losses, LHP		
Most Losses, LHP       13, John Ğrabow (2002)         Most Losses, RHP       12, David Bromberg (2013)         Most Consecutive Losses       9, (Derek Hankins, June 15 - August 26, 2008)         Most Games Started       25, 1, Jared Lakind (April 27-June 23, 2016)         Most Games Started       27, T. Eppler (2016), Z. Dodson (2015), B. Cumpton (2012), A. Pribanic (2011),         Most Games Started       27, T. Eppler (2016), Z. Dodson (2015), B. Cumpton (2012), A. Pribanic (2011),         Most Appearances       55, David Daniels (1999)         Most Strikeouts       162.2, Landon Jacobsen (2003)         Most Strikeout-to-Walk Ratio       162.2, Landon Jacobsen (2003)         Lowest Strikeout-to-Walk Ratio       -142, Ian Snell (2004)         Highest Strikeout-to-Walk Ratio       -8, Jim Sak (2000)         Fewest Earned Runs Allowed       16, Shane Youman (2006)         Most Bases on Balls       -93, Cody Dickson (2012)         Fewest Bases on Balls (min. 75 IP)       10, Phil Irwin (2011)         Most Complete Games       27, Brandon Knight (2006)         Highest Winning % (min. 10 decisions)       -154, Derek Hankins, 2-11 record (2009)         Lowest Shutouts       2, Stephen Sparks (2000), Ian Snell (2004), Domingo Robles (2019)         Most Complete Games       21, Brian O'Connor (2000)         Most Complete Games       21, Stephen Sparks (2000), I		
Most Losses, LHP       13, John Ğrabow (2002)         Most Losses, RHP       12, David Bromberg (2013)         Most Consecutive Losses       9, (Derek Hankins, June 15 - August 26, 2008)         Most Games Started       25, 1, Jared Lakind (April 27-June 23, 2016)         Most Games Started       27, T. Eppler (2016), Z. Dodson (2015), B. Cumpton (2012), A. Pribanic (2011),         Most Games Started       27, T. Eppler (2016), Z. Dodson (2015), B. Cumpton (2012), A. Pribanic (2011),         Most Appearances       55, David Daniels (1999)         Most Strikeouts       162.2, Landon Jacobsen (2003)         Most Strikeout-to-Walk Ratio       162.2, Landon Jacobsen (2003)         Lowest Strikeout-to-Walk Ratio       -142, Ian Snell (2004)         Highest Strikeout-to-Walk Ratio       -8, Jim Sak (2000)         Fewest Earned Runs Allowed       16, Shane Youman (2006)         Most Bases on Balls       -93, Cody Dickson (2012)         Fewest Bases on Balls (min. 75 IP)       10, Phil Irwin (2011)         Most Complete Games       27, Brandon Knight (2006)         Highest Winning % (min. 10 decisions)       -154, Derek Hankins, 2-11 record (2009)         Lowest Shutouts       2, Stephen Sparks (2000), Ian Snell (2004), Domingo Robles (2019)         Most Complete Games       21, Brian O'Connor (2000)         Most Complete Games       21, Stephen Sparks (2000), I	Most Consecutive Wins to Open Season	
Most Consecutive Losses		
Most Consecutive Scoreless Innings Pitched		
Most Consecutive Scoreless Innings Pitched	Most Consecutive Losses	
M. Crotta (2009), S. Burnett (2003), L. Jacobsen (2003), J. Grabow (2002), Brian O'Connor (1999)Most Appearances55, David Daniels (1999)Most Innings Pitched162.2, Landon Jacobsen (2003)Most Strikeouts142, Ian Snell (2004)Highest Strikeout-to-Walk Ratio42, Ian Snell (2004)Lowest Strikeout-to-Walk Ratio		
Most Appearances       55, David Daniels (1999)         Most Innings Pitched       162.2, Landon Jacobsen (2003)         Most Strikeouts       142, Ian Snell (2004)         Highest Strikeout-to-Walk Ratio       +109, Rudy Owens (2010)         Lowest Strikeout-to-Walk Ratio       -8, Jim Sak (2000)         Fewest Earned Runs Allowed       16, Shane Youman (2006)         Most Bases on Balls       93, Cody Dickson (2012)         Most Saves       .7, Brandon Knight (2006)         Highest Winning % (min. 10 decisions)       .917, Yoslan Herrera, 11-1 record (2009)         Lowest Winning % (min. 10 decisions)       .154, Derek Hankins, 2-11 record (2008)         Most Shutouts       .2, Stephen Sparks (2000), Ian Snell (2004), Domingo Robles (2019)         Most Hit Batsmen       15, Adrian Burnside (2002), Phil Irwin/Brandon Cumpton (2012)         Most Hit Allowed       .21, Justin Reid (2002)         Fewest HR Allowed (min. 75 IP)       .2, Stephen Sparks (2000), Ian Snell (2004), Domingo Robles (2019)         Most Hit Batsmen       .15, Adrian Burnside (2002), Phil Irwin/Brandon Cumpton (2012)         Most Wild Pitches       .21, Justin Reid (2002)         Fewest HR Allowed (min. 75 IP)       .2, Sean Burnett (2003), Bryan Morris (2011)         Most Wild Pitches       .21, Justin Reid (2002)         Fewest HR Allowed (min. 75 IP)       .2, Sean Burnett (2003)	Most Games Started 27, T. Epple	r (2016), Z. Dodson (2015), B. Cumpton (2012), A. Pribanic (2011),
Most Innings Pitched       162.2, Landon Jacobsen (2003)         Most Strikeouts       142, Ian Snell (2004)         Highest Strikeout-to-Walk Ratio       +109, Rudy Owens (2010)         Lowest Strikeout-to-Walk Ratio       -8, Jim Sak (2000)         Fewest Earned Runs Allowed       16, Shane Youman (2006)         Most Bases on Balls       .93, Cody Dickson (2012)         Most Saves       .93, Cody Dickson (2016)         Highest Winning % (min. 10 decisions)       .917, Yoslan Herrera, 11-1 record (2009)         Lowest Winning % (min. 10 decisions)       .154, Derek Hankins, 2-11 record (2008)         Most Shutouts       .2, Stephen Sparks (2000), Ian Snell (2004), Domingo Robles (2019)         Most Hit Batsmen       15, Adrian Burnside (2002), Phil Irwin/Brandon Cumpton (2012)         Most Wild Pitches       .21, Justin Reid (2002)         Most Hr Allowed (min. 75 IP)       .2, Sean Burnett (2003), Bryan Morris (2011)	M. Crotta (2009), S. Burnett (20	003), L. Jacobsen (2003), J. Grabow (2002), Brian O'Connor (1999)
Most Strikeouts       142, Ian Snell (2004)         Highest Strikeout-to-Walk Ratio       +109, Rudy Owens (2010)         Lowest Strikeout-to-Walk Ratio       -8, Jim Sak (2000)         Fewest Earned Runs Allowed       16, Shane Youman (2006)         Most Earned Runs Allowed       .89, John Grabow (2002)         Most Bases on Balls       .93, Cody Dickson (2016)         Fewest Bases on Balls (min. 75 IP)       .10, Phil Irwin (2011)         Most Saves       .27, Brandon Knight (2006)         Highest Winning % (min. 10 decisions)       .917, Yoslan Herrera, 11-1 record (2009)         Lowest Winning % (min. 10 decisions)       .154, Derek Hankins, 2-11 record (2008)         Most Scomplete Games       .2, Stephen Sparks (2000), Ian Snell (2004), Domingo Robles (2019)         Most Hit Batsmen       .15, Adrian Burnside (2002), Phil Irwin/Brandon Cumpton (2012)         Most HR Allowed       .21, Brian O'Connor (1999)         Most Total Batters Faced       .698, Brian O'Connor (1999)		
Highest Strikeout-to-Walk Ratio       +109, Rudy Owens (2010)         Lowest Strikeout-to-Walk Ratio       -8, Jim Sak (2000)         Fewest Earned Runs Allowed       16, Shane Youman (2006)         Most Earned Runs Allowed       89, John Grabow (2002)         Most Bases on Balls       93, Cody Dickson (2016)         Fewest Bases on Balls (min. 75 IP)       10, Phil Irwin (2011)         Most Saves       27, Brandon Knight (2006)         Highest Winning % (min. 10 decisions)       917, Yoslan Herrera, 11-1 record (2009)         Lowest Winning % (min. 10 decisions)       154, Derek Hankins, 2-11 record (2008)         Most Scomplete Games       4, Brian O'Connor (2000)         Most Shutouts       2, Stephen Sparks (2000), Ian Snell (2004), Domingo Robles (2019)         Most Hit Batsmen       15, Adrian Burnside (2002), Phil Irwin/Brandon Cumpton (2012)         Most Wild Pitches       21, Justin Reid (2002)         Fewest HR Allowed (min. 75 IP)       2, Sean Burnett (2003), Bryan Morris (2011)         Most Total Batters Faced       .698, Brian O'Connor (1999)	Most Innings Pitched	
Lowest Strikeout-to-Walk Ratio		
Fewest Earned Runs Allowed       16, Shane Youman (2006)         Most Earned Runs Allowed		
Most Earned Runs Allowed       .89, John Grabow (2002)         Most Bases on Balls       .93, Cody Dickson (2016)         Fewest Bases on Balls (min. 75 IP)       .10, Phil Irwin (2011)         Most Saves       .27, Brandon Knight (2006)         Highest Winning % (min. 10 decisions)       .917, Yoslan Herrera, 11-1 record (2009)         Lowest Winning % (min. 10 decisions)       .154, Derek Hankins, 2-11 record (2008)         Most Complete Games       .4, Brian O'Connor (2000)         Most Hit Batsmen       .15, Adrian Burnside (2002), Phil Irwin/Brandon Cumpton (2012)         Most Wild Pitches       .21, Justin Reid (2002)         Fewest HR Allowed (min. 75 IP)       .2, Sean Burnett (2003), Bryan Morris (2011)         Most Total Batters Faced       .698, Brian O'Connor (1999)		
Most Bases on Balls.       .93, Cody Dickson (2016)         Fewest Bases on Balls (min. 75 IP)       .10, Phil Irwin (2011)         Most Saves       .27, Brandon Knight (2006)         Highest Winning % (min. 10 decisions)       .917, Yoslan Herrera, 11-1 record (2009)         Lowest Winning % (min. 10 decisions)       .154, Derek Hankins, 2-11 record (2008)         Most Complete Games       .4, Brian O'Connor (2000)         Most Shutouts       .2, Stephen Sparks (2000), Ian Snell (2004), Domingo Robles (2019)         Most Hit Batsmen       .15, Adrian Burnside (2002), Phil Irwin/Brandon Cumpton (212)         Most Hit Allowed       .21, Brian O'Connor (1999)         Most Total Batters Faced       .698, Brian O'Connor (1999)		· · · · · · · · · · · · · · · · · · ·
Fewest Bases on Balls (min. 75 IP)       10, Phil Irwin (2011)         Most Saves       27, Brandon Knight (2006)         Highest Winning % (min. 10 decisions)       917, Yoslan Herrera, 11-1 record (2009)         Lowest Winning % (min. 10 decisions)       154, Derek Hankins, 2-11 record (2008)         Most Complete Games       4, Brian O'Connor (2000)         Most Shutouts       2, Stephen Sparks (2000), Ian Snell (2004), Domingo Robles (2019)         Most Hit Batsmen       15, Adrian Burnside (2002), Phil Irwin/Brandon Cumpton (212)         Most HR Allowed       21, Brian O'Connor (1999)         Most Total Batters Faced       698, Brian O'Connor (1999)		
Most Saves       27, Brandon Knight (2006)         Highest Winning % (min. 10 decisions)       917, Yoslan Herrera, 11-1 record (2009)         Lowest Winning % (min. 10 decisions)       154, Derek Hankins, 2-11 record (2008)         Most Complete Games       4, Brian O'Connor (2000)         Most Shutouts       2, Stephen Sparks (2000), Ian Snell (2004), Domingo Robles (2019)         Most Hit Batsmen       15, Adrian Burnside (2002), Phil Irwin/Brandon Cumpton (2012)         Most HR Allowed       21, Justin Reid (2002)         Fewest HR Allowed (min. 75 IP)       2, Sean Burnett (2003), Bryan Morris (2011)         Most Total Batters Faced       698, Brian O'Connor (1999)		
Highest Winning % (min. 10 decisions)		
Lowest Winning % (min. 10 decisions)		
Most Complete Games       4, Brian O'Connor (2000)         Most Shutouts       2, Stephen Sparks (2000), Ian Snell (2004), Domingo Robles (2019)         Most Hit Batsmen       15, Adrian Burnside (2002), Phil Irwin/Brandon Cumpton (2012)         Most Wild Pitches       21, Brian O'Connor (1999)         Most HR Allowed       21, Justin Reid (2002)         Fewest HR Allowed (min. 75 IP)       2, Sean Burnett (2003), Bryan Morris (2011)         Most Total Batters Faced       698, Brian O'Connor (1999)		
Most Shutouts       .2, Stephen Sparks (2000), Ian Snell (2004), Domingo Robles (2019)         Most Hit Batsmen       .15, Adrian Burnside (2002), Phil Irwin/Brandon Cumpton (2012)         Most Wild Pitches       .21, Brian O'Connor (1999)         Most HR Allowed       .21, Justin Reid (2002)         Fewest HR Allowed (min. 75 IP)       .22, Sean Burnett (2003), Bryan Morris (2011)         Most Total Batters Faced       .698, Brian O'Connor (1999)		
Most Hit Batsmen       15, Adrian Burnside (2002), Phil Irwin/Brandon Cumpton (2012)         Most Wild Pitches       21, Brian O'Connor (1999)         Most HR Allowed       21, Justin Reid (2002)         Fewest HR Allowed (min. 75 IP)       2003), Bryan Morris (2011)         Most Total Batters Faced       698, Brian O'Connor (1999)		
Most Wild Pitches       21, Brian O'Connor (1999)         Most HR Allowed       21, Justin Reid (2002)         Fewest HR Allowed (min. 75 IP)       2, Sean Burnett (2003), Bryan Morris (2011)         Most Total Batters Faced       698, Brian O'Connor (1999)		
Most HR Allowed		
Fewest HR Allowed (min. 75 IP)		, , , , , , , , , , , , , , , , , , , ,
Most Total Batters Faced		

### SINGLE-SEASON INDIVIDUAL FIELDING RECORDS

\*\*\*Notes: Records for Fielding % are based on a minimum of 75 games played

	Fielding % for Pitchers is based on most Total Chances without an error
Most Errors	
Highest %, Pitcher	
Highest %, Catcher	
Most Passed Balls	
Highest %, 1B	
Highest %, 2B	
Highest %, 3B	
Highest %, SS	
Highest %, OF	
Most Assists, OF	

## SINGLE-GAME TEAM GENERAL RECORDS

Longest Game, Time	6:17, 7/13/00 @ Norwich 5:49, 8/13/10 vs. New Hampshire
Home	
Home, 7-Inning Game	
Home, 9-Inning Game	
Road	
Road, 7-Inning Game	
Road, 9-Inning Game	
Longest Game, Innings	
Home	
Road	
Shortest 9-Inning Game Time	
Home	
Road	
Shortest 7-Inning Game Time	
Home	
Road	
Largest Margin of Victory	
Largest Shutout Victory	
Largest Margin of Defeat	
Largest Shutout Defeat	
Largest Comeback to Win	
Largest Lead in Loss	
Most Combined Runs	

## SINGLE-GAME TEAM BATTING RECORDS

Most Runs	
Most Runs, Inning 10, 3x, 6/5/04 @ Akron (2nd inning), 7/17/10 @ Harr	isburg (9th inning) & 8/7/10 @ Harrisburg (9th inning)
Most Runs, First Inning	9, 8/23/03 vs. Erie
Most Hits	
Most Hits, Inning	
Most Home Runs, Game	6, 7/11/14 @ Harrisburg
Most Home Runs. Inning	
Most Doubles, Game	10, 8/4/09 @ Portland
Most Triples, Game	3, several times, last - 8/29/16 vs. Binghamton
Most Extra-Base Hits, Game	
Most Strikeouts, 9-Inning Game	
Most Strikeouts, All Games	
Most LOB, 9-Inning Game	
Most LOB, All Games	

### SINGLE-GAME TEAM PITCHING RECORDS

Most Runs Allowed	
Most Runs Allowed, Inning	
Most Runs Allowed, First Inning	
Most Hits Allowed	
Most Home Runs Allowed	
Most Home Runs Allowed, Inning	
Most Strikeouts, 9-Inning Game	
Most Strikeouts, All Games	
Most Bases on Balls Allowed	13, 5/16/15 vs. Akron
Most Extra-Base Hits Allowed, 9-Inning Game	
Most Extra-Base Hits Allowed, All Games	

## SINGLE-GAME TEAM FIELDING RECORDS

	TERS (Min. 300 PA)

1999Adam Hyzdu (.316)	2004Chris Duffy (.309)	2013 Justin Howard (.314) 2014 Elias Diaz (.328)
2001Rico Washington (.302)	2006Brett Roneberg (.303)	2014 Elias Diaz (.328)
2002 Tony Alvarez (.318)	2007Steve Pearce (.334)	2015 Adam Frazier (.324)
	2010 Hector Gimenez (.305)	Josh Bell (.307) 2016Barrett Barnes (.306)
Carlos Rivera (.302)	Josh Harrison (.300)	2016Barrett Barnes (.306)
2004 Jeff Keppinger (.334)	2011Starling Marte (.332) 2012Brock Holt (.322)	Harold Ramirez (.306)
Nate McLouth (.322)	2012Brock Holt (.322)	2018 Bryan Reynolds (.302)



## SINGLE-GAME INDIVIDUAL BATTING RECORDS

Most Hitless At-Bats Most Runs Scored	
Most Hits	
Most Extra-Base Hits4, 5x, J	osh Harrison, 6/27/10 vs. Bowie (4 2B), Hector Gimenez, 6/2/10 @ New Britain (2 HR, 2 2B), Alex Presley, 5/24/10 @ Akron (2 HR, 3B, 2B), J.R. House, 6/13/01 @ Bowie (2 HR, 2 2B)
Mart Da Har	& Craig Wilson, 9/4/99 @ Erie (2 HR, 2 3B)
Most Doubles	
Most Triples	
Most Home Runs	
Most Total Bases	
Most RBI	
Most Stolen Bases	

### SINGLE-GAME INDIVIDUAL PITCHING RECORDS

Most Hits Allowed, Starter	
Most Hits Allowed, Reliever Most Hitless Innings to Begin Game	
Most Consecutive Home Runs Allowed to Begin Game	
Most Strikeouts Most Strikeouts, Reliever	
Most Bases on Balls Most Wild Pitches	
Most Earned Runs Allowed, Game Most Earned Runs Allowed, Inning	
Most Earlied Ruis Allowed, mining	

## **CAREER INDIVIDUAL BATTING RECORDS**

Most Games Played	
Most Hits	
Most Runs Scored	
Most Doubles	
Most Triples	
Most Home Runs	
Most RBI	
Most Extra-Base Hits	
Most Stolen Bases	
Most Strikeouts	

### **CAREER INDIVIDUAL PITCHING RECORDS**

Most Appearances	138, Neal McDade (2001-04)
Most Wins	
Most Losses	
Most Strikeouts	
Most Saves	
Most Complete Games	
Most Shutouts	

## **MONTHLY PITCHING RECORDS**

Most Wins, Month	JO),
	19)
Most Saves, Month	07)

## MISCELLANEOUS HOME RUN RECORDS

Most Home Runs, Home Game	
Most Consecutive Games with a HR, Curve	
Most Consecutive Games with a HR, Opponents	11 (May 19-29, 2013)
Most Consecutive Games without a HR, Curve	11 (August 4-14, 2006)

Curve

**HISTORY\RECORDS** 

77

**PITCHERS** 

## BATTERS

AVERA	AGE*	SLUGGI	NG <u>%</u> *	E	RA*	WINNI	NG <u>%</u> *
Jeff Keppinger Steven Pearce	.338 (2004) .334 (2007)	Adam Hyzdu Steven Pearce	.612 (1999	Shane Youman Sam McConnell	1.51 (2006) 1.61 (2000)	Yoslan Herrera Sam McConnell	.917 (2009) .818 (2000)
Elias Diaz	.328 (2014)	Josh Bonifay	.556 (2005	Steven Brault	2.00 (2015)	Geoff Hartlieb	.800 (2018)
Three tied	.332	Adam Hyzdu	.554 (2000)	Brady Borner	2.08 (2005)	Bronson Arroyo	.789 (1999)
		J.J. Davis	.526 (2002)	Cam Vieaux	2.23 (2019)	2 Players Tied	.750
*Minimum 300	) Plate App.	*Minimum 300	0 Plate App.	*Minim	um 75 IP	*Minimum 1	0 Decisions
HOME F	RUNS	GAM	<u>ES</u>	APPEA	RANCES	BASES O	N BALLS
Adam Hyzdu	31 (2000)	Adam Hyzdu	142 (2000	David Daniels	55 (1999)	Cody Dickson	93 (2016)
Josh Bonifay	25 (2005)	Chris Duffy	137 (2003	Brad Guy	54 (2000)	Brian O'Connor	92 (1999)
Adam Hyzdu Jose Bautista	24 (1999) 23 (2005)	Tike Redman Miles Durham	136 (1999 136 (2010	Noah Krol	54 (2011) 53 (2005)	Matt Peterson Justin Wilson	74 (2005) 71 (2010)
Carlos Rivera/Mason Martin		Max Moroff	136 (2010	Justin Kaye Jeff Miller	52 (2005)	Adrian Burnside	
Callos Rivera/Mason Martin	22 (02, 21)		100 (2010)	Sen maer	52 (2004)		07 (2002)
RB		RUN			S PITCHED	SAV	
Adam Hyzdu	106 (2000)	Adam Hyzdu	96 (2000	Landon Jacobse		Matt Peterson	29 (2007)
Will Craig Jose Bautista	102 (2018) 90 (2005)	Nate McLouth Chase d'Arnaud	93 (2004 91 (2010	Tyler Eppler Sean Burnett	162.1 (2016) 159.2 (2003)	Brandon Knight Noah Krol	27 (2006) 24 (2011)
Rob Mackowiak	87 (2000)	Starling Marte	91 (2010	Landon Jacobse		Matt Eckelman	23 (2017)
Matt Hague	86 (2010)	Matt Hague	90 (2010	Justin Reid	153.2 (2002)	2 Players Tied	22 (2017)
i latt i lagao	00 (2010)						
HIT		DOUB			/INS	COMPLET	
Starling Marte	178 (2011)	Nate McLouth	40 (2004	Bronson Arroyo	15 (1999)	Brian O'Connor	4 (2000)
Starling Marte Nate McLouth		Nate McLouth Adam Hyzdu	40 (2004 39 (2000	Bronson Arroyo Landon Jacobse	15 (1999) en 14 (2006)		
Starling Marte Nate McLouth Tony Alvarez	 178 (2011) 166 (2004) 161 (2002)	Nate McLouth Adam Hyzdu Starling Marte	40 (2004 39 (2000) 38 (2011	Bronson Arroyo Landon Jacobse Sean Burnett	15 (1999) en 14 (2006) 14 (2003)	Brian O'Connor	4 (2000)
Starling Marte Nate McLouth Tony Alvarez Rob Mackowiak	178 (2011) 166 (2004) 161 (2002) 156 (2000)	Nate McLouth Adam Hyzdu Starling Marte Tony Alvarez	40 (2004 39 (2000) 38 (2011) 37 (2002)	Bronson Arroyo Landon Jacobse	15 (1999) en 14 (2006)	Brian O'Connor	4 (2000)
Starling Marte Nate McLouth Tony Alvarez Rob Mackowiak Josh Harrison	178 (2011) 166 (2004) 161 (2002) 156 (2000) 156 (2010)	Nate McLouth Adam Hyzdu Starling Marte Tony Alvarez Alex Dickerson	40 (2004 39 (2000) 38 (2011 37 (2002) 36 (2013)	Bronson Arroyo Landon Jacobse Sean Burnett 6 Players Tied	15 (1999) en 14 (2006) 14 (2003) 12	Brian O'Connor 7 Players Tied	4 (2000) 3
Starling Marte Nate McLouth Tony Alvarez Rob Mackowiak Josh Harrison <u>EXTRA-BA</u>	178 (2011) 166 (2004) 161 (2002) 156 (2000) 156 (2010) SE HITS	Nate McLouth Adam Hyzdu Starling Marte Tony Alvarez Alex Dickerson TRIPI	40 (2004 39 (2000 38 (2011 37 (2002 36 (2013 LES	Bronson Arroyo Landon Jacobso Sean Burnett 6 Players Tied	sses	Brian O'Connor 7 Players Tied <u>HOME RUNS</u>	4 (2000) 3 5 ALLOWED
Starling Marte Nate McLouth Tony Alvarez Rob Mackowiak Josh Harrison <u>EXTRA-BA</u> Adam Hyzdu	178 (2011) 166 (2004) 161 (2002) 156 (2000) 156 (2010) <u>SE HITS</u> 72 (2000)	Nate McLouth Adam Hyzdu Starling Marte Tony Alvarez Alex Dickerson <u>TRIPI</u> Vic Buttler	40 (2004 39 (2000) 38 (2011 37 (2002 36 (2013) LES 14 (2006)	Bronson Arroyo Landon Jacobse Sean Burnett 6 Players Tied LO Josh Shortslef	15       (1999)         en 14       (2006)         14       (2003)         12         SSES         13       (2007)	Brian O'Connor 7 Players Tied <u>HOME RUNS</u> Justin Reid	4 (2000) 3 5 <u>ALLOWED</u> 21 (2002)
Starling Marte Nate McLouth Tony Alvarez Rob Mackowiak Josh Harrison <u>EXTRA-BA</u> Adam Hyzdu Starling Marte	178       (2011)         166       (2004)         161       (2002)         156       (2000)         156       (2010)         SE HITS       72         72       (2000)         58       (2011)	Nate McLouth Adam Hyzdu Starling Marte Tony Alvarez Alex Dickerson <u>TRIPI</u> Vic Buttler Alen Hanson	40 (2004 39 (2000 38 (2011 37 (2002 36 (2013 LES 14 (2006 12 (2014	Bronson Arroyo Landon Jacobse Sean Burnett 6 Players Tied Josh Shortslef John Grabow	15         (1999)           en 14         (2006)           14         (2003)           12           SSES           13         (2007)           13         (2002)	Brian O'Connor 7 Players Tied <u>HOME RUNS</u> Justin Reid Matt Peterson	4 (2000) 3 5 ALLOWED 21 (2002) 19 (2005)
Starling Marte Nate McLouth Tony Alvarez Rob Mackowiak Josh Harrison <u>EXTRA-BA</u> Adam Hyzdu Starling Marte Alex Dickerson	178       (2011)         166       (2004)         161       (2002)         156       (2000)         156       (2010)         SE HITS       72         72       (2000)         58       (2011)         56       (2013)	Nate McLouth Adam Hyzdu Starling Marte Tony Alvarez Alex Dickerson <u>TRIPI</u> Vic Buttler Alen Hanson Tike Redman	40 (2004 39 (2000 38 (2011 37 (2002 36 (2013 LES 14 (2006 12 (2014 12 (1999	Bronson Arroyo Landon Jacobse Sean Burnett 6 Players Tied LO Josh Shortslef	15       (1999)         en 14       (2006)         14       (2003)         12         SSES         13       (2007)	Brian O'Connor 7 Players Tied HOME RUNS Justin Reid Matt Peterson Paul Stewart	4 (2000) 3 5 ALLOWED 21 (2002) 19 (2005) 19 (2005)
Starling Marte Nate McLouth Tony Alvarez Rob Mackowiak Josh Harrison <u>EXTRA-BA</u> Adam Hyzdu Starling Marte Alex Dickerson Tony Alvarez	178       (2011)         166       (2004)         161       (2002)         156       (2000)         156       (2010)         SE HITS       72         72       (2000)         58       (2011)         56       (2013)         53       (2002)	Nate McLouth Adam Hyzdu Starling Marte Tony Alvarez Alex Dickerson <u>TRIPI</u> Vic Buttler Alen Hanson	40 (2004 39 (2000 38 (2011 37 (2002 36 (2013 LES 14 (2006 12 (2014	Bronson Arroyo Landon Jacobse Sean Burnett 6 Players Tied Josh Shortslef John Grabow	15         (1999)           en 14         (2006)           14         (2003)           12           SSES           13         (2007)           13         (2002)	Brian O'Connor 7 Players Tied <u>HOME RUNS</u> Justin Reid Matt Peterson	4 (2000) 3 5 ALLOWED 21 (2002) 19 (2005)
Starling Marte Nate McLouth Tony Alvarez Rob Mackowiak Josh Harrison <u>EXTRA-BA</u> Adam Hyzdu Starling Marte Alex Dickerson Tony Alvarez Will Craig/Mason Mart	178       (2011)         166       (2004)         161       (2002)         156       (2000)         156       (2010)         SE HITS       72         72       (2000)         58       (2011)         56       (2013)         53       (2002)         in53       (18, 21)	Nate McLouth Adam Hyzdu Starling Marte Tony Alvarez Alex Dickerson <u>TRIPI</u> Vic Buttler Alen Hanson Tike Redman Craig Stansberry Six Tied	40 (2004 39 (2000 38 (2011 37 (2002 36 (2013) 14 (2006 12 (2014) 12 (1999 11 (2005 9	Bronson Arroyo Landon Jacobse Sean Burnett 6 Players Tied LO Josh Shortslef John Grabow 8 Players Tied	15       (1999)         en 14       (2006)         14       (2003)         12	Brian O'Connor 7 Players Tied Justin Reid Matt Peterson Paul Stewart 3 Players Tied	4 (2000) 3 5 ALLOWED 21 (2002) 19 (2005) 19 (2005) 18
Starling Marte Nate McLouth Tony Alvarez Rob Mackowiak Josh Harrison <u>EXTRA-BA</u> Adam Hyzdu Starling Marte Alex Dickerson Tony Alvarez Will Craig/Mason Mart <u>STRIKE</u>	178       (2011)         166       (2004)         161       (2002)         156       (2010)         156       (2010)         SE HITS       72         72       (2000)         58       (2011)         56       (2013)         53       (2002)         in53       (18, 21)	Nate McLouth Adam Hyzdu Starling Marte Tony Alvarez Alex Dickerson TRIPI Vic Buttler Alen Hanson Tike Redman Craig Stansberry Six Tied STOLEN	40 (2004 39 (2000 38 (2011 37 (2002 36 (2013 14 (2006 12 (2014 12 (1999 11 (2005 9 BASES	Bronson Arroyo Landon Jacobso Sean Burnett 6 Players Tied Josh Shortslef John Grabow 8 Players Tied	15       (1999)         2014       (2006)         14       (2003)         12       12         SSES       13         13       (2007)         11       11         KEDUTS       12	Brian O'Connor 7 Players Tied Justin Reid Matt Peterson Paul Stewart 3 Players Tied	4 (2000) 3 5 ALLOWED 21 (2002) 19 (2005) 19 (2005) 18 0UTS
Starling Marte Nate McLouth Tony Alvarez Rob Mackowiak Josh Harrison <u>EXTRA-BA</u> Adam Hyzdu Starling Marte Alex Dickerson Tony Alvarez Will Craig/Mason Mart <u>STRIKE</u> Mason Martin	178       (2011)         166       (2004)         161       (2002)         156       (2000)         156       (2010)         SE HITS       72         72       (2000)         58       (2011)         56       (2013)         53       (2002)         in53       (18, 21)         OUTS       161         161       (2021)	Nate McLouth Adam Hyzdu Starling Marte Tony Alvarez Alex Dickerson <u>TRIPI</u> Vic Buttler Alen Hanson Tike Redman Craig Stansberry Six Tied <u>STOLEN</u> Rajai Davis	40         (2004           39         (2000           38         (2011           37         (2002           36         (2013)           LES         14           12         (2014)           12         (1999)           11         (2005)           9         BASES           45         (2005)	Bronson Arroyo Landon Jacobso Sean Burnett 6 Players Tied Josh Shortslef John Grabow 8 Players Tied	15       (1999)         2014       (2006)         14       (2003)         12       12         3       (2007)         13       (2002)         11       11         KEOUTS       142         142       (2004)	Brian O'Connor 7 Players Tied Justin Reid Matt Peterson Paul Stewart 3 Players Tied <u>SHUTT</u> Ian Snell	4 (2000) 3 5 ALLOWED 21 (2002) 19 (2005) 19 (2005) 18 0UTS 2 (2004)
Starling Marte Nate McLouth Tony Alvarez Rob Mackowiak Josh Harrison <u>EXTRA-BA</u> Adam Hyzdu Starling Marte Alex Dickerson Tony Alvarez Will Craig/Mason Mart <u>STRIKE</u> Mason Martin Willy Garcia	178       (2011)         166       (2004)         161       (2002)         156       (2010)         SE HITS       72         72       (2000)         58       (2011)         56       (2013)         53       (2002)         in 53       (18, 21)         OUTS       161         145       (2014)	Nate McLouth Adam Hyzdu Starling Marte Tony Alvarez Alex Dickerson <u>TRIPI</u> Vic Buttler Alen Hanson Tike Redman Craig Stansberry Six Tied <u>STOLEN</u> Rajai Davis Rich Thompson	40         (2004           39         (2000           38         (2011           37         (2002           36         (2013)           LES         14           12         (2014)           12         (2014)           11         (2005)           9         BASES           45         (2005)	Bronson Arroyo Landon Jacobso Sean Burnett 6 Players Tied Josh Shortslef John Grabow 8 Players Tied <u>STRII</u> Ian Snell Justin Wilson	15       (1999)         2014       (2006)         14       (2003)         12       12         SSES       13         13       (2007)         13       (2002)         11       11         KEOUTS       142         134       (2004)         134       (2010)	Brian O'Connor 7 Players Tied Justin Reid Matt Peterson Paul Stewart 3 Players Tied SHUTT Ian Snell Steve Sparks	4 (2000) 3 5 ALLOWED 21 (2002) 19 (2005) 19 (2005) 18 0UTS 2 (2004) 2 (2000)
Starling Marte Nate McLouth Tony Alvarez Rob Mackowiak Josh Harrison <u>EXTRA-BA</u> Adam Hyzdu Starling Marte Alex Dickerson Tony Alvarez Will Craig/Mason Marti <u>STRIKE</u> Mason Martin Willy Garcia Quincy Latimore	178       (2011)         166       (2004)         161       (2002)         156       (2010)         SE HITS       72         72       (2000)         58       (2011)         56       (2013)         53       (2002)         in 53       (18, 21)         OUTS       161         145       (2014)         140       (2011)	Nate McLouth Adam Hyzdu Starling Marte Tony Alvarez Alex Dickerson <u>TRIPI</u> Vic Buttler Alen Hanson Tike Redman Craig Stansberry Six Tied <u>STOLEN</u> Rajai Davis Rich Thompson Drew Maggi	40         (2004           39         (2000           38         (2011           37         (2002           36         (2013)           LES         (2014)           14         (2006)           12         (2014)           12         (1999)           11         (2005)           9         BASES           45         (2005)           37         (2014)	Bronson Arroyo Landon Jacobse Sean Burnett 6 Players Tied Josh Shortslef John Grabow 8 Players Tied <u>STRII</u> Ian Snell Justin Wilson Rudy Owens	15       (1999)         en 14       (2006)         14       (2003)         12       12         SSES       13         13       (2007)         13       (2002)         11       11         KEOUTS       142         144       (2004)         134       (2010)         132       (2010)	Brian O'Connor 7 Players Tied Justin Reid Matt Peterson Paul Stewart 3 Players Tied Ian Snell Steve Sparks Domingo Robles	4 (2000) 3 5 ALLOWED 21 (2002) 19 (2005) 19 (2005) 18 0UTS 2 (2004) 2 (2000) 2 (2019)
Starling Marte Nate McLouth Tony Alvarez Rob Mackowiak Josh Harrison <u>EXTRA-BA</u> Adam Hyzdu Starling Marte Alex Dickerson Tony Alvarez Will Craig/Mason Mart <u>STRIKE</u> Mason Martin Willy Garcia	178       (2011)         166       (2004)         161       (2002)         156       (2010)         SE HITS       72         72       (2000)         58       (2011)         56       (2013)         53       (2002)         in 53       (18, 21)         OUTS       161         145       (2014)	Nate McLouth Adam Hyzdu Starling Marte Tony Alvarez Alex Dickerson <u>TRIPI</u> Vic Buttler Alen Hanson Tike Redman Craig Stansberry Six Tied <u>STOLEN</u> Rajai Davis Rich Thompson	40         (2004           39         (2000           38         (2011           37         (2002           36         (2013)           LES         14           12         (2014)           12         (2014)           11         (2005)           9         BASES           45         (2005)	Bronson Arroyo Landon Jacobso Sean Burnett 6 Players Tied Josh Shortslef John Grabow 8 Players Tied <u>STRII</u> Ian Snell Justin Wilson	15       (1999)         14       (2006)         14       (2003)         12       12         SSES       13         13       (2007)         13       (2002)         11       11         KEOUTS       142         142       (2004)         132       (2010)         132       (2010)         124       (2005)	Brian O'Connor 7 Players Tied Justin Reid Matt Peterson Paul Stewart 3 Players Tied SHUTT Ian Snell Steve Sparks	4 (2000) 3 5 ALLOWED 21 (2002) 19 (2005) 19 (2005) 18 0UTS 2 (2004) 2 (2000)

## **AFFILIATION STATION**

#### PIRATES AFFILIATES IN THE EASTERN LEAGUE (SINCE 1936)

1936	Scranton, Pa.
1940-50	Albany, N.Y.
1954-56	Williamsport, Pa.
1968-69	York, Pa.
1970-71	Waterbury, Conn.
1972-73	Sherbrooke, PQ

1974	Thetford Mines, PQ
1979-82	Buffalo, N.Y.
1983	Lynn, Mass.
1984-86	Nashua, N.H.
1987-1990	Harrisburg, Pa.
1999-Present	Altoona, Pa.

#### PIRATES' DOUBLE-A AFFILIATES (SINCE 1935)

1935	Kansas City Blues
1937-38	Montreal Royals
1940	Syracuse Chiefs
1943-44	Toronto Maple Leafs
1946	Birmingham Barons
1948-1956	New Orleans Pelicans
1963-1966	Asheville Tourists
1967	Macon Peaches
1968-69	York Pirates
1970-71	Waterbury Pirates

1972-73	Sherbrooke Pirates
1974	Thetford Mines Pirates
1975-1978	Shreveport Captains
1979-1982	Buffalo Bisons
1983	Lynn Sailors
1984-86	Nashua Pirates
1987-90	Harrisburg Senators
1991-98	Carolina Mudcats
1999-pres	Altoona Curve



DATTEDC

## **TOP-5 CAREER HIGHS**

ITCUEDC

BATTERS				PITCHERS								
	HI	TS		GAMES	PLAY	'ED	GAMES	PITC	HED	GAMES S	TAF	RTED
	Shaun Skrehot	384	(2000-04)		410	(2000-04)	Neal McDade		(2001-04)	Mike Connolly		(2003-06)
	Josh Bonifay	311	(2003-05)		348	(2014-16)	Clint Chrysler		(2001-03)	John Grabow		(2000-03)
	Brett Roneberg			Jarek Cunningham		(2012-14)	Brady Borner		(2003-06)	Landon Jacobsen		
	Rico Washington		(2000-02)	Rico Washington	322	(2000-02)	Matt Peterson	116	(,	Brian O'Connor		(99-00, 02)
	Chris Duffy	290	(2003-04, 08)	Brandon Chaves	318	(2004-07)	Brad Guy	116	(2000-03)	Yoslan Herrera	61	(2007-09)
	HOME	RUN	<u>s</u>	RUNS S	SCOR	ED	w	INS		LOS	<u>SES</u>	
	Josh Bonifay	55		Shaun Skrehot	189	(2000-04)	Landon Jacobsen		(2003-06)	Mike Connolly	29	(2003-06)
	Adam Hyzdu	55	• • • • •	Chris Duffy	175	(2003-04,08)	Mike Connolly		(2003-06)		26	(2000-03)
	Stetson Allie	54	(2014-16)		161	(2003,06-07)	Matt Peterson		(2004-07)	Brian O'Connor		(99-00, 02)
	Ray Sadler	41		Adam Hyzdu	160	(1999-00)	John Grabow	24	(2000-03)	Landon Jacobsen		(2003-06)
	Jarek Cunningham	า 33	(2012-14)	2 Players Tied	158		Brian O'Connor	24	(99-00, 02)	Derek Hankins	21	(2007-10)
	R	BI		STOLEN	BAS	ES	SHU	тоит	S	COMPLET	E G/	AMES
	Josh Bonifay	209	(2003-05)	Chris Duffy	65	(2003-04,08)	Ian Snell	2	(2003-04)	Brian O'Connor	6	(99-00, 02)
	Adam Hyzdu	184	(1999-00)	Drew Maggi	60	(2012-14)	Stephen Sparks	s 2	(2000-01)	Stephen Sparks	4	(2000-01)
	Stetson Allie	183	• • • • •	Shaun Skrehot	57	(2000-04)	Domingo Roble		(2019)	Sam McConnell	4	(1999-00)
	Brett Roneberg	170		Vic Buttler	49	(2005-07)	20 Players Tied	11		5 Players Tied	3	
	Matt Curry	154	(2011-14)	3 Players Tied	46							
	DOU	BLES		TRIF	PLES		SA	VES		HOME RUN	5 AL	LOWED
	Shaun Skrehot	76	(2000-04)	Vic Buttler	19	(2005-07)	Montana DuRapa	u 38	(2015-18)	Mike Connolly		(2003-06)
	Josh Bonifay	68	(2003-05)	Alen Hanson	17	(2013-14)	Matt Eckelman	34	(2018-19)	Matt Peterson	40	(2004-07)
	Adam Hyzdu	65	(1999-00)	Brock Holt	15	(2011-12)	Matt Peterson	29	(2004-07)	Mike Colla	36	(2010-12)
	Miles Durham	65	(2009-12)	4 Players Tied	14		Brandon Knight	27	(2006)	Brady Borner	32	(2003-06)
	Matt Curry	62	(2011-14)				Noah Krol	24	(2011)	John Grabow	30	(2000-03)
	STRIK	EOUT	S	EXTRA-B	ASE I	HITS	STRIK	EOU	TS	BASES 0	N B	ALLS
	Stetson Allie		(2014-16)	Josh Bonifav	126	(2003-05)	Mike Connolly	340		Brian O'Connor		
	Josh Bonifay	312	(2003-05)	Adam Hyzdu	124	(1999-00)	John Grabow	321	(2000-03)	Matt Peterson		) (2004-07)
	J. Cunningham	307		Stetson Allie	109	(2014-16)	Matt Peterson	255	(2004-07)	John Grabow	170	) (2000-03)
	Gift Ngoepe	297	(2013-15, 19)	Ray Sadler	105	(2003-06)	Ben Shaffar	239	(2002-05)	Mike Connolly	156	5 (2003-06)
	Matt Curry	282	(2011-14)	Shaun Skrehot	100	(2000-04)	2 Players Tied	235		Landon Jacobsen	129	7 (2003-06)

### **FIRST-ROUND DRAFT PICKS**

Every former first-round draft selection to play for the Curve is listed below (\* = played for Curve on MLB rehab assignment)

PLAYER/CURVE YEARS DRAFT/OVERALL/TEAM	PLAYER/CURVE YEARS DRAFT/OVERALL/TEAM
Terry Mulholland, LHP (2001)* 1984, 24th, SF	Brad Lincoln, RHP (2009) 2006, 4th, PIT
Adam Hyzdu, OF (1999-00)1990, 15th, SF	Travis Snider, OF (2013)* 2006, 14th, TOR
Todd Dunn, OF (1999) 1993, 35th, MIL	Brett Sinkbeil, RHP (2011)2006, 19th, FLA
Russ Johnson, INF (2007)1994, 30th, HOU	Bryan Morris, RHP (2010-11)2006, 26th, LAD
Kris Benson, RHP (2002)* 1996, 1st, PIT	Kris Johnson, LHP (2012) 2006, 40th, BOS
Jason Grilli, RHP (2013)* 1997, 4th, SF	Daniel Moskos, LHP (2009-10) 2007, 4th, PIT
Dan Reichert, P (2008)1997, 7th, KC	Tim Alderson, RHP (2009-13) 2007, 22nd, SF
J.J. Davis, OF (2001-02) 1997, 8th, PIT	Aaron Poreda, RHP (2012)2007, 25th, CWS
Kevin Nicholson, SS (2003-04) 1997, 27th, SD	Jackson Williams, C (2017)2007, 43rd, SF
Kip Wells, RHP (2006)* 1998, 16th, CWS	Pedro Alvarez, 3B (2009) 2008, 2nd, PIT
Mike Nannini, RHP (2007)1998, 37th, HOU	Jeremy Bleich, LHP (2015) 2008, 44th, NYY
Bobby Bradley, RHP (2004) 1999, 8th, PIT	Tony Sanchez, C (2011-13) 2009, 4th, PIT
Sean Burnett, LHP (2003)2000, 19th, PIT	Vic Black, RHP (2012)2009, 49th, PIT
Phillip Dumatrait, LHP (2009)* 2000, 22nd, BOS	Jameson Taillon, RHP (2012-13, 17*) 2010, 2nd, PIT
Dave Parrish, C (2006-07) 2000, 28th, NYY	Gerrit Cole, RHP (2012) 2011, 1st, PIT
Dewon Brazelton, RHP (2007)2001, 3rd, TB	Barrett Barnes, OF (2015-16)2012, 45th, PIT
John VanBenschoten, RHP (2003, 06*) 2001, 8th, PIT	Austin Meadows, OF (2015-16) 2013, 9th, PIT
Bryan Bullington, RHP (2004) 2002, 1st, PIT	Reese McGuire, C (2016)2013, 14th, PIT
Paul Maholm, LHP (2005)2003, 8th, PIT	Cole Tucker, SS (2017-18)2014, 24th, PIT
Adam Miller, RHP (2015)	Connor Joe, C/IF/OF (2017)2014, 39th, PIT
Neil Walker, C/INF (2006-07, 13*)	Kevin Newman, SS (2016-17)2015, 19th, PIT
Andrew McCutchen, OF (2006-07)2005, 11th, PIT	Ke'Bryan Hayes, 3B (2018)2015, 32nd, PIT
Aaron Thompson, LHP (2011)2005, 22nd, FLA	Will Craig, 1B (2018)2016, 22nd, PIT
Craig Hanson, RHP (2010) 2005, 26th, BOS	Joe Musgrove, RHP (2018)* 2011, 46th, TOR
Tyler Herron, RHP (2009) 2005, 46th, STL	

# WALK-OFF VICTORIES AT PNG FIELD (128) Curve

DATE	OPPONENT	PLAYER	INN.	OUTS	ACTION	RBI	SCORE BEFORE	FINAL SCORE
5/2/99	Bowie	Tike Redman	9th	1	Home Run	1	4-4	5-4
5/21/99 5/26/99	Akron New Haven	Jeff Patzke Craig Wilson	10th 11th	1 2	Double Home Run	1 2	5-5 1-1	6-5 3-1
6/15/99	Binghamton	Alex Hernandez	14th	1	Home Run	4	1-1	5-1
4/9/00 4/27/00 5/30/00 6/22/00 (2)	Harrisburg Erie Balk by Portland pitche Harrisburg	Alex Hernandez (2) Adam Hyzdu r Scott Henderson scored Hur Rob Mackowiak	9th 9th mberto C 7th	0 2 Cota from third 2	Single Double d base with one out ir Error/Scored runr			9-8 3-2 5-4 3-2
9/1/00	Akron	Rob Mackowiak (2)	10th	2	Error/Scored runr	ner from first	2-2	3-2
4/14/01 6/6/01 6/9/01 7/2/01 7/7/01 7/29/01 8/3/01 9/3/01	Erie Harrisburg Reading Bowie Erie Binghamton Harrisburg Portland	Richard Paz Lee Evans Carlos Rivera Shaun Skrehot Shaun Skrehot (2) Dan Meier Ryan Doumit Justin Martin	10th 9th 9th 15th 9th 11th 9th 9th	0 1 2 1 1 0 2 1	Home Run Home Run Single Single Single/Error Groundout Single	1 1 1 2 0 1 1	6-6 5-5 2-2 0-0 3-4 4-4 1-1 2-2	7-6 6-5 3-2 1-0 5-4 5-4 2-1 3-2
5/5/02 6/12/02	Bowie Erie	Tony DeRosso Dan Meier (2)	11th 9th	0 2	Triple Single (PH)	1 1	6-6 4-4	7-6 5-4
6/26/02 8/10/02 9/2/02	New Britain Harrisburg Bowie	Tony Alvarez J.R. House Carlos Rivera (2)	9th 9th 13th	2 1 1	Single Double Single	1 3 1	2-2 4-6 1-1	3-2 7-6 2-1
4/12/03 5/24/03 5/29/03 6/8/03 6/19/03	Reading Binghamton Akron	Brett Roneberg Ray Navarette Ray Navarette (2) sburg pitcher Luis Torres sc Shaun Skrehot (3)	9th 11th 13th ored Ch 13th	1 0 1 ris Heintz fro 2	Single Home Run Single	1 1 puts in the 15 1	5-5 3-3 4-4 ith 1-1 7-7	6-5 4-3 5-4 2-1 8-7
4/20/04 5/2/04 5/3/04 (2) 5/28/04 5/29/04 6/21/04 6/22/04 8/8/04	Bowie Erie Binghamton New Britain A wild pitch by New B Akron Akron Harrisburg	Josh Bonifay Tomas de la Rosa Ray Navarette (3) Nate McLouth ritain pitcher Bobby Korecky Ronny Paulino Ray Sadler Ray Sadler (2)	9th 10th 7th 9th scored. 10th 10th 10th	0 2 0 2 Jeff Kepping 2 2 2	Single Single Home Run Single er from third with or Home Run Single Single	1 1 3 ne out in the 1 1 1	4-4 1-1 4-4 9th 8-8 4-4 5-5 5-5	5-4 2-1 4-3 5-4 9-8 5-4 6-5 6-5
5/3/05 5/9/05 5/25/05 5/28/05 6/20/05 6/20/05 7/24/05 7/22/05 7/28/05 8/8/05	Reading Harrisburg Norwich Reading Binghamton Bowie Harrisburg Binghamton Binghamton Bowie	Josh Bonifay (2) Scott Neuberger Brandon Chaves Jorge Cortes Jorge Cortes (2) Tom Evans Josh Bonifay (3) Jose Bautista Jose Bautista Craig Stansberry	10th 11th 11th 9th 9th 11th 9th 12th 9th 9th	1 0 1 2 2 0 2 0 1 2	Home Run Single Sacrifice Fly Single Single Home Run Home Run Home Run Single Single	2 1 1 1 1 2 1 1 1 1	2-2 3-3 2-2 5-5 2-2 5-5 6-6 4-4 5-5 4-4	4-2 4-3 3-2 6-5 3-2 6-5 8-6 5-4 6-5 5-4
4/25/06 5/12/06 (1) 7/2/06 7/25/06 8/22/06 (2)	Portland Binghamton Akron Harrisburg Bowie	Brandon Chaves (2) Adam Boeve Brian Bixler David Parrish Ray Sadler (3)	11th 10th 10th 10th 7th	0 1 1 1 2	Single Sacrifice Fly Single Sacrifice Fly Single	1 1 1 1 1	4-4 6-6 0-0 2-2 6-6	5-4 7-6 1-0 3-2 7-6
4/22/07 5/17/07 (1) 7/3/07 7/31/07 8/25/07	Harrisburg Portland Bowie Reading Harrisburg	Brett Roneberg (2) Adam Boeve (2) David Parrish (2) Vic Buttler Taber Lee	9th 7th 11th 9th 9th	1 1 1 2 1	Fielder's Choice Single (PH) Sacrifice Fly Single Single	1 1 1 1 1	7-7 1-1 3-3 2-2 6-6	8-7 2-1 4-3 3-2 7-6
4/9/08 5/4/08 (1) 6/6/08 7/5/08 7/20/08 7/21/08 (1) 8/30/08	Trenton Erie Connecticut Harrisburg Harrisburg Akron Reading	Miguel Perez Melvin Dorta Shelby Ford Brad Corley Brad Corley (2) James Boone Jose Tabata	9th 8th 10th 10th 10th 8th 11th	2 1 2 0 1 2 0	Single Home Run Single Single Single Double Single	1 1 1 1 1 1	3-3 3-3 0-0 2-2 3-3 2-2 4-4	4-3 4-3 1-0 3-2 4-3 3-2 5-4
7/21/09 8/13/09 8/26/09	Reading Portland Trenton	Ray Chang Brian Friday Jonel Pacheco	10th 10th 9th	1 2 1	Single (PH) Single Double	1 1 1	5-5 8-8 3-3	6-5 9-8 4-3
4/10/10 4/13/10 8/3/10 8/13/10 8/24/10 8/28/10	Harrisburg Richmond Akron New Hampshire Erie Richmond	Jose De Los Santos Josh Harrison Chase d'Arnaud Miles Durham Jordy Mercer Miles Durham (2)	10th 14th 10th 19th 9th 10th	1 2 1 1 1 2	Double Single Single Home Run Single Double	1 1 1 1 1	0-0 0-0 2-2 3-3 5-5 2-2	1-0 1-0 3-2 4-3 6-5 3-2



DATE	OPPONENT	PLAYER	INN.	OUTS	ACTION	RBI	SCORE BEFORE	FINAL SCORE
5/2/11 5/22/11	Akron Akron	Kris Watts Brock Holt	9th 9th	1 2	Double Sinale	1 1	9-9 4-4	10-9 5-4
6/15/11	New Britain	Jordy Mercer (2)	10th	1	Sacrifice Fly	1	10-10	11-10
8/16/11	New Hampshire	Brock Holt (2)	9th	2	Single	1	1-1	2-1
8/22/11 9/4/11	Richmond Richmond	Brock Holt (3) Josh Rodriguez	9th 11th	2 1	Walk Single	1 1	2-2 0-0	3-2 1-0
5/31/12	Richmond	Robbie Grossman	11th	1	Single	1	4-4	5-4
6/2/12 (2) 6/14/12	Portland Trenton	Jarek Cunningham Jarek Cunningham (2)	7th 9th	1 2	Single Double	2 2	1-2 5-6	3-2 7-6
7/9/12	Binghamton	Brock Holt (4)	9th	1	Single	1	2-2	3-2
7/29/12 8/29/12	New Hampshire Akron	Adalberto Santos Stefan Welch	10th 9th	1 1	Single Walk	1 1	2-2 1-1	3-2 2-1
4/16/13	Richmond	Andrew Lambo	11th	1	Single	1	1-1	2-1
5/12/13	Richmond	Charlie Cutler	9th	2	Error	0	1-1	2-1
6/4/13	Reading	Andrew Lambo (2)	9th	2	Home Run	2	5-6	7-6
6/18/13 8/1/13	New Hampshire Binghamton	Adalberto Santos (2) Carlos Paulino	10th 13th	1 1	Single Single	1 1	4-4 1-1	5-4 2-1
8/14/13	Portland	Mel Rojas Jr.	12th	2	Single	1	5-5	6-5
4/8/14 4/23/14	Akron Harrisburg	Willy Garcia Elias Diaz	9th 9th	1 1	Home Run	1 1	3-3 9-9	4-3 10-9
4/23/14 5/7/14	Bowie	Mel Rojas Jr. (2)	9th	1	Sacrifice Fly (PH) Single	1	9-9 5-5	6-5
6/13/14	Reading	Alen Hanson	9th	0	Sacrifice bunt/erro	or Ö	4-4	5-4
7/7/14	Erie	Drew Maggi	10th 9th	0 1	Single	1	3-3 2-2	4-3 3-2
8/12/14 8/28/14	Trenton Andy Vasquez stole s	Gift Ngoepe econd, scored on a throwing e			Single tcher Eliezer Zambrano (I			3-2
4/16/15	Akron	Eric Wood	11th	2	Walk	1	1-1	2-1
5/2/15 5/14/15	Erie Akron	Josh Bell Josh Bell (2)	9th 9th	2 2	Home Run Walk	3 1	2-3 4-4	5-3 5-4
6/19/15	Harrisburg	Adam Frazier	10th	1	Hit By Pitch (PH)	1	3-3	4-3
7/21/15 (2)	Erie	Andy Vasquez	7th	2	Double	2	6-7	8-7
9/9/15***	Bowie	Jacob Stallings	9th	1	Single	1	7-7	8-7
5/26/16 6/16/16	Akron	Erich Weiss ron catcher Wilkin Castillo so	9th	2 old Pamir	Double (PH)	2 utc in the	1-2 9th 2-2	3-2 3-2
6/28/16	Binghamton	Jose Osuna	9th	2	Double	10 11 11 11	7-7	8-8
7/27/16		e pitcher Paul Voelker scor					10-10	11-10
8/3/16 8/4/16	Richmond Richmond	Edwin Espinal Edwin Espinal (2)	12th 10th	1 1	Home Run Sacrifice Fly	1 1	1-1 1-1	2-1 2-1
8/27/16	Erie	Stetson Allie	14th	1	Single	1	4-4	5-4
5/11/17	New Hampshire	Edwin Espinal (3)	9th	1	Hit By Pitch	1	3-3	4-3
5/30/17 7/15/17	Akron Bowie	Wyatt Mathisen Pablo Reyes	10th 13th	2 0	Single Home Run	1 1	4-4 6-6	5-4 7-6
8/12/17 (1)	Trenton	Elvis Escobar	7th	0	Single	i	2-2	3-2
8/13/17	Trenton	Elvis Escobar (2)	10th	0	Single	1	4-4	5-4
9/4/17	Harrisburg	Mitchell Tolman	12th	1	Home Run	3	4-4	7-4
5/30/18 5/31/18	Akron Akron	Stephen Alemais Jin-De Jhang	9th 9th	2 1	Single Single	1 1	3-3 3-3	4-3 4-3
6/7/18	Reading	Tyler Gaffney	9th	2	Single	1	0-0	1-0
7/8/18	Trenton	Logan Hill	9th	0	Single	1	2-2	3-2
7/26/18	Binghamton	Bryan Reynolds	9th	2	Home Run	3	5-7	8-7
4/11/19 6/1/19	Akron New Hampshire	Bligh Madris Hunter Owen	12th 9th	1 0	Single Home Run	1 2	2-2 2-3	3-2 4-3
6/29/19 (2)	Binghamton	Chris Sharpe	9th	0	Single	1	3-3	4-3
7/4/19	Erie	Robbie Glendinning	10th	1	Double	2	4-5	6-5
8/6/19	Richmond	Jerrick Suiter	10th	1	Single	1	3-3	4-3
5/7/21	Bowie	Rodolfo Castro	10th	0	Single	1	4-4 2-3	5-4
6/25/21 8/18/21	Harrisburg Somerset	Mason Martin Daniel Amaral	9th 9th	2 1	Home Run Home Run	2 2	2-3 4-5	4-3 6-5
*** - Playoff Ga	ime	PH - Pinch-hitter						
		YOUNGEST	CUR	VEP				
The Curve have fielded 12 players under the age of 21.								

	The Curve have herded 12 players under the age of 21.					
PLAYER	DEBUT	AGE	PLAYER	DEBUT	AGE	
Andrew McCutchen	August 15, 2006	19 y, 10 m, 5 d	Tim Alderson	August 1, 2009	20 y, 8 m, 29 d	
Jose Tabata	August 8, 2008	19 y, 11 m, 27 d	Jameson Taillon	August 21, 2012	20 y, 9 m, 3 d	
Austin Meadows	Sept. 2, 2015	20 y, 3 m, 30 d	Alen Hanson	July 30, 2013	20 y, 9 m, 8 d	
Ryan Doumit	August 3, 2001	20 y, 4 m, 0 d	Oneil Cruz	July 30, 2019	20 y, 9 m, 26 d	
Sean Burnett	April 4, 2003	20 y, 6 m, 18 d	Mike Connolly	April 9, 2003	20 y, 10 m, 7 d	
Luis Lorenzana	July 6, 1999	20 y, 7 m, 27 d	Neil Walker	August 15, 2006	20 y, 11 m, 5 d	

HISTORY\RECORDS

## EXTRA-INNING GAMES

## YEAR-BY-YEAR RECORD IN EXTRA-INNING GAMES

YEAR	OVERALL	PCT	HOME	ROAD
1999	5-9	.357	3-2	2-7
2000	8-5	.615	2-2	6-3
2001	3-5	.375	3-5	
2002	4-3	.571	2-1	2-2
2003	7-10	.412	4-7	3-3
2004	7-5	.583	4-2	3-3
2005	6-6	.500	5-1	1-5
2006	5-7	.417	4-2	1-5
2007	6-7	.462	1-3	5-4
2008	9-4	.692	6-2	3-2
2009	5-8	.385	2-3	3-5
2010	8-4	.667	5-2	3-2
2011	4-8	.333	2-5	2-3
2012	4-5	.444	2-2	2-3
2013	6-2	.750	4-2	2-0
2014	3-10	.231	1-3	2-7
2015	3-8	.273	2-2	1-6
2016	6-2	.750	3-1	3-1
2017	9-9	.500	4-3	5-6
2018	5-7	.417	0-5	5-2
2019	7-4	.636	4-2	3-2
2021	7-1	.875	1-0	6-1
	127-129	.496	64-57	63-72

### GAMES OF 15+ INNINGS (10)

#### 19 INNINGS (2)

July 13, 2000 @ Norwich, W 6-5 August 13, 2010 vs. New Hamp., W 4-3

### 18 INNINGS (1)

June 11, 2015 @ Reading, L 8-7

#### 17 INNINGS (0)

N/A

#### 16 INNINGS (1)

August 27, 2000 @ Reading, W 4-2

#### 15 INNINGS (6)

July 2, 2001 vs. Bowie, W 1-0 April 26, 2003 vs. Akron, L 4-3 June 8, 2003 vs. Harrisburg, W 2-1 September 1, 2005 @ Bowie, W 4-1 April 22, 2011 @ Richmond, W 11-5 August 28, 2017 @ Richmond, L 2-1

### IT KEEPS GOING & GOING...

The longest game in Altoona Curve history took place on July 13, 2000 in Norwich, Conn, when Altoona outlasted the Navigators, 6-5, in 19 innings. The game took six hours and 17 minutes to play. With the score tied 2-2, the Curve scored four times in the top of the 19th inning before they withstood a three-run comeback attempt in the bottom half of the frame to earn the win.

### GAMES TIED 0-0 ENTERING EXTRA INNINGS (19)

April 15, 2000 vs. Reading, L 3-0 (10) July 2, 2001 vs. Bowie, W 1-0 (15) May 26, 2002 vs. Trenton, L 2-1 (12) June 24, 2006 @ Akron, W 1-0 (10) July 2, 2006 vs. Akron, W 1-0 (10) June 6, 2008 vs. Connecticut, W 1-0 (10) July 31, 2008 @ Trenton, L 1-0 (10)

June 6, 2009 vs. Akron (1), L 1-0 (9) April 10, 2010 vs. Harrisburg, W 1-0 (10) April 13, 2010 vs. Richmond, W 1-0 (14) July 27, 2010 @ Erie, L 2-0 (13) June 24, 2011 @ Harrisburg, L 2-0 (10) August 14, 2019 @ Harrisburg, W 3-0 (10) Sept. 4, 2011 vs. Richmond, W 1-0 (11) May 5, 2012 vs. Richmond (1), L 1-0 (8)

April 13, 2013 vs. Harrisburg, L 3-1 (10) May 30, 2014 vs. New Hamp., L 1-0 (12) Sept. 5, 2016 @ Richmond, W 2-0 (10) April 20, 2019 @ Richmond (2), W 1-0 (8)

### CRAZY 8s

In 2010, Curve outfielder Alex Presley had an unprecedented day at the plate on May 24 in Akron. The Monroe, La. native exploded for eight RBI to surpass Curve legend Adam Hyzdu for the most RBI in one game in franchise history. That feat was duplicated in 2013 by another Curve OF in Alex Dickerson, who tied the mark on July 26 in Manchester, N.H. against the Fisher Cats. Dickerson was 3-for-6 that day with a home run and two runs scored. It was part of a big weekend in Manchester as it came one night after the Curve threw the second combined no-hitter in franchise history.

#### NO-HIT GAMES

	NO-HI
THROWN BY TH	HE CURVE (2)
Adrian Burnside, Neal McDade, Chris Spurling	(/22/02.vg. Akrop
Fthan Hollingsworth, Jason Towr	nsend
Jhonathan Ramos,	
Ethan Hollingsworth, Jason Towr Jhonathan Ramos, Ryan Beckman	7/25/13 @ New Hampshire
5+ RBI GAI	MES (58)
Adam Hvzdu	
Garrett Long Adam Hyzdu	
Craig Wilson	
Kevin Haverbush	
Craig Wilson Kevin Haverbush Craig Wilson Adam Hyzdu	
Adam Hyzdu	
Eddy Furniss	
B.J. Barns	
J.J. Davis Tony Alvarez Shawn Garrett	
Shawn Garrett	
Shawn Garrett	
Chan Perry Ray Sadler	
Chris Duffy	6/5/04 @ Akron (5)
Josh Bonifay	
Josh Bonifay Josh Bonifay Brad Eldred Brad Eldred Brad Eldred	
Brad Eldred	
Simon Pond	
Simon Pond Vic Buttler	
Propt List	F/2//0/vc Powie (F)
Brett Boneberg Brett Roneberg Steven Pearce Steven Pearce	
Steven Pearce	6/13/07 vs. New Britain (5)
Neil Walker	
Neil Walker Miguel Perez Jamie Romak Shelby Ford	8/15/08 @ New Hampshire (6)
Shelby Ford	8/8/09 @ New Hampshire (5)
Chalby Fand	E/1E/10 @ Diebmand (E)
Alex Presley. Hector Gimenez. Kris Wats	
Hector Gimenez	
Jordy Mercer Robbie Grossman	
Robbie Grossman	7/22/12 vs. Erie Gm. #1 (5)
Alex Dickerson	7/26/13 @ New Hampshire (8)
Stetson Allie	4/23/14 vs. Harrisburg (5)
Willy Garcia Keon Broxton	
losh Bell	5/2/15 vs. Erie (5)
Stetson Allie Jose Osuna Erich Weiss	7/21/15 vs. Erie Gm. #1 (5)
Jose Usuna Frich Weiss	8/22/15 @ Bowle (6) 8/12/16 @ New Hampshire (7)
Edwin Espinal	
Jin-De Jhang	
Edwin Espinal Jin-De Jhang Will Craig Jordan George	
Hunter Owen	
Jared Oliva	
Jason Delay Mason Martin	
Mason Martin Cal Mitchell	

# 

Adrian Brown	
Tony Alvarez	
José Castillo	
Jeff Keppinger	
Melvin Dorta	
Shelby Ford	
Melvin Dorta	
Dan Gamache	5/25/15 @ New Hampshire (5-for-5)
Stetson Allie	
Elvis Escobar	
Wyatt Mathisen	

#### THROWN AGAINST THE CURVE (8)

Sean Douglass,	
Jimmy Hamilton	
Dave Crouthers, Andy Mitchell	
Jacobo Sequea	
Brett Smith	
Carlos Carrasco	
Chuck James, Cole Kimball,	
Zech Zinicola	
Giovanni Soto	
Casey Mize	
Brian Keller	

#### COMPLETE-GAME SHUTOUTS (29)

Bronson Arroyo
Stephen Sparks
Sam McConnell
Sam McConnell
Stephen Sparks
Stephen Sparks7/7/00 vs. Reading (5 hits) Justin Reid7/20/01 vs. New Haven (4 hits)
Mike Gonzalez
John Grabow
Brian O'Connor7/23/02 vs. Harrisburg Gm #2 (4 hits) [7 inn.]
Brad Guy $8/29/02 \otimes$ Harrisburg Off #2 (4 fills) [7 fills]
Brad Guy
Ian Snell
Ian Snell
Idii Shell
Tom Gorzelanny
Tom Gorzelanny
Landon Jacobsen
Luis Munoz
Dewon Brazelton
Brad Lincoln
Sean Smith 6/6/09 vs. Akron Gm. #2 (4 hits) [7 inn.]
Aaron Pribanic 5/21/11 vs. Akron Gm. #1 (7 hits) [7 inn.]
Phil Irwin7/27/12 vs. New Hamp. Gm. #1 (2 hits) [7 inn.]
Adrian Sampson
Mitch Keller
Taylor Hearn 6/26/18 vs. Harrisburg Gm #1 (4 hits) [7 inn.]
James Marvel 4/20/19 @ Richmond Gm. #1 (1 hit) [7 inn.]
Domingo Robles 6/8/19 vs. Akron Gm. #1 (4 hits) [7 inn.]
Sean Brady
Domingo Robles
20/11/95 Representation (3/11/3)

#### \*\*\*Indicates E.L. Playoff Game Suspended game from 8/19/07 completed on 8/31

#### 10+ STRIKEOUT GAMES (32)

Paul Ah Yat	
Bronson Arrovo	
Adrian Burnside	
Ian Snell	5/2/04 vs. Erie (12) 8/12/04 @ New Hampshire (11)
Ian Snell	8/12/04 @ New Hampshire (11)
Ian Snell	
Tom Gorzelanny	
Tom Gorzelanny	
Luis Munoz	5/7/07 vs. Erie (10)
Kip Bouknight	
Rudy Owens	
Justin Wilson	8/14/10 vs. New Hampshire (11)
Jeff Locke	
Jameson Taillon	
Jameson Taillon	
David Bromberg	5/12/13 @ New Britain Gm. #2 (12)
Tyler Glasnow	7/21/15 vs. Erie (10)
Mitch Keller	
	5/22/19 @ New Hampshire (10)
Cam Vieaux	
Roansy Contreras	
Roansy Contreras	
Roansy Contreras	6/15/21 @ Erie (10)

\*\*\* Indicates E.L. Playoff Game

## HOME RUN HISTORY

### **GRAND SLAMS (47)**

Kevin Haverbusch	4/13/99 @ Harrisburg
Steve Bieser	6/3/99 @ Binghamton
Alex Hernandez	
Adam Hyzdu	6/25/99 @ New Britain
Craig Wilson Kory DeHaan	7/4/99 @ Erie
Kory DeHaan	7/15/99 @ Reading
Rob Mackowiak	5/21/00 vs. New Britain
Rob Mackowiak (2)	6/15/00 @ Bowie
Rob Mackowiak (2) Rob Mackowiak (3)	6/21/00 @ Erie
Adam Hyzdu (2)	
Tracy Sanders	8/28/00 @ Reading
Lee Évans	6/10/01 vs. Reading
Tony Alvarez	6/10/01 vs. Reading
Tony Derosso	5/6/02 @ Reading
Tony Derosso (2)	
Shawn Garrett	8/9/02 vs. Harrisburg
Chan Perry Ray Sadler	7/18/03 @ Erie
Ray Sadler	5/14/04 vs. Akron
Josh Bonifay	6/5/04 @ Akron
Ray Sadler	6/12/04 @ Reading
Brad Eldred	
Brad Eldred (2)	
Carlos Maldonado	4/27/05 @ Erie
Brad Eldred (3)	4/29/05 vs. Trenton
Rich Thompson	
Brett Roneberg	5/12/06 vs. Binghamton
Vic Buttler	
Ray Sadler (2)	6/6/06 @ Portland
Brett Roneberg (2) Steven Pearce	7/29/06 @ Connecticut
Steven Pearce	6/13/07 vs. New Britain
Neil Walker	6/28/07 vs. Trenton
Anthony Webster Shelby Ford	7/11/08 @ Erie
Shelby Ford	8/8/09 @ New Hamp.
Miles Durham	7/26/10 @ Erie
Andrew Lambo	
Alex Dickerson Stetson Allie	6/2/13 @ Portland
Stetson Allie	4/23/14 vs. Harrisburg
Keon Broxton Stetson Allie (2)	4/24/15 @ Erie
Stetson Allie (2)	7/21/15 vs. Erie (1)
Barrett Barnes	
Jonathan Schwind	
Bryan Reynolds	6/13/18 @ Binghamton
Alfredo Reyes	8/23/18 vs. Harrisburg
Cole Tucker	9/7/18 vs. Akron***
Hunter Owen	
Chris Sharpe	
Conor Kaiser	7/13/21 vs. Binghamton

#### \*\*\*Indicates E.L. Playoff Game

#### INSIDE-THE-PARK HOME RUNS (6)

Garrett Long	7/28/00 @ New Britain (solo)
Andrew McCutchen	5/21/07 @ Akron (solo)
	4/18/08 vs. Erie (solo)
Mel Rojas Jr	
Alex Dickerson	4/7/13 @ Frie (2-run)
Will Craig	.4/10/18 vs. Harrisburg (3-run)
HOME DUNS HIT BY	CLIDVE DITCHEDS (7)

Aaron France	April 12, 1999 @ Harrisburg (solo)
	August 30, 1999 vs. Reading (solo)
Randy Galvez	April 26, 2001 @ Harrisburg (solo)
	August 19, 2009 @ Harrisburg (solo)
	July 1, 2010 @ Reading (2-run)
	April 30, 2017 vs. Harrisburg (solo)
Beau Sulser	May 14, 2019 @ Binghamton (solo)

### LEAD-OFF HOME RUNS (31)

Kevin Nicholson Nyjer Morgan	
Jason Bowers Jason Bowers (2)	
James Boone	
James Boone (2)	
Angel Gonzalez	
Shelby Ford	
Brian Friday	
Jim Negrych	7/1/09 @ Reading
Chase d'Árnaud	
Starling Marte	7/26/11 @ Reading
Starling Marte (2)	
Robbie Grossman	
Robbie Grossman (2)	
Andy Vasquez Alen Hanson	
Drow Maggi	
Drew Maggi Alen Hanson (2)	7/2/1/ @ Rowie
Alen Hanson (3)	7/5/14 ws Harrisburg
Alen Hanson (4)	8/19/14 @ Akron
Adam Frazier	
Elvis Escobar	
Pablo Reyes	
Kevin Newman	
Kevin Newman (2)	6/28/17 @ Bowie
Cole Tucker	
Cole Tucker (2)	9/6/18 @ Akron***
Jared Oliva	
Jonah Davis	5/15/21 @ Binghamton
Jonah Davis (2)	
	***Indicates E.L. Playoff Game

#### PINCH-HIT HOME RUNS (18)

Mike Stoner	7/2/00 @ Harrisburg (solo) 
	5/6/02 @ Reading (grand slam)
	6/11/08 @ New Britain (2-run)
Pedro Alvarez	7/13/09 @ Bowie (solo)
Jeff Corsaletti	
Anthony Norman	
Brandon Jones	
Justin Howard	
Dan Gamache	
Jordan Luplow	5/17/17 @ Binghamton (2-run)

#### THREE HOME RUN INNINGS (10)

3rd inn., 7/10/99 vs. AkronA. Hyzdu/G. Long/R. Mackowiak
6th inn., 6/8/04 vs. HarrisburgR. Paulino/K. Nicholson/R. Sadler
6th inn., 4/29/05 vs. Trenton R. Sadler/J. Bautista/B. Eldred
8th inn., 4/14/06 @ Reading R. Alvarez/S. Pond/J. Guzman
3rd inn., 8/31/08 vs. Reading J. Tabata/J. Pacheco/J. Boone
9th inn., 7/17/10 @ Harrisburg H. Gimenez/B. Jones/M. Hague
4th inn., 5/22/13 @ Reading A. Lambo/C. Cutler/J. Howard
2nd inn., 6/2/13 @ Portland A. Lambo/J. Cunningham/A. Dickerson
2nd inn., 7/23/14 @ New BritainK. Broxton/G. Ngoepe/C. Paulino
5th inn., 6/30/21 @ Hartford C. Mitchell/O. Cruz/R. Castro

### **GOING, GOING, GONE**

Led by Josh Bonifay's 25 home runs, the 2005 Altoona Curve established the single-season franchise record by clubbing a total of 141 big flies in 142 regular-season games. The 25 home runs hit by Bonifay are the second-most in club history, trailing only Adam Hyzdu's 31 hit during the 2000 season. Team MVP Jose Bautista was second on the 2005 club with 23 homers, while three other players, Craig Stansberry (18), Tom Evans (15) and Brad Eldred (13), also reached double figures. By contrast, the first championship Curve team in 2010 only slugged 80 regular-season home runs, but hit 14 in their eight playoff games.



## **HOME RUN HISTORY**

## TWO-HOME RUN GAMES (113)

	I WU-HUME RU
Garrett Long	4/24/99 @ Bowie
Adam Hyzdu	5/20/99 @ Bowie
Garrett Long (2)	5/29/99 vs. Portland
Adam Hyzdu (2) 6/2	5/99 @ New Britain
Connett Long (2)	7/1//00 @ Deading
Adam Ukrdu (2)	2/1//00 @ Dentland
Kevin Haverbusch4	9/00 vs. Harrisburg
Adam Hyzdu (3)	24/00 @ Harrisburg
Adam Hyzdu (4)	5/5/00 @ Bowle
Humberto Cota	5/14/00 @ Trenton
Alex Hernandez	arrisburg (solo, solo)
Adam Hyzdu (5) 7/2/00 @ Har	risburg (solo, 2-run)
Rico Washington	28/00 @ New Britain
Adam Hyzdu [6]	8/7/1111 VS Frie
Rico Washington (2)	8/10/00 @ Reading
Eddy Eurniss	8/10/00 @ Reading
Darren Burton 6/15/0	
Eddy Furniss Darren Burton	8/6/01 @ Erie
Dan Meier	
Dan Mojor (2)	4/27/02 @ Erio
Dan Meier (2) Tony Alvarez	
Vietes Dedeieuse	
Victor Rodriguez	//25/02 @ Erie (2)
J.J. Davis Tony Alvarez (2)	
Iony Alvarez (2)	
J.J. Davis (2)	
Shawn Garrett	4/21/03 @ Erie (1)
Shawn Garrett (2)	5/2/03 @ Reading
Chan Perry	6/29/03 @ Portland
Brett Roneberg	7/19/03 @ Erie (1)
Ronny Paulino	🔉 Erie (2) (solo, solo)
Brett Roneberg Ronny Paulino	Akron (solo, solo)***
Chris Duffy	6/5/04 @ Akron
Ray Sadler 6/8/04 vs. Ha	arrisburg (solo, solo)
Ray Sadler (2)	ig (grand slam, solo)
Chris Duffy         7/4/05 @           Chris Duffy         6/8/04 vs. Hz           Ray Sadler         6/12/04 @ Readir           Ronny Paulino (2)         7/12/04 @           Ray Sadler (3)         7/12/04 @	Portland (solo, solo)
Ray Sadler (3)	Portland (solo, solo)
Josh Bonifay	8/4/04 @ Akron
Brad Eldred	7/04 vs Harrisburg
Tom Evans	4 @ New Hampshire
Brad Eldred (2) 8/12/0	4 @ New Hampshire
Brad Eldred (2)	ampshire (solo solo)
Brad Eldred (3)	8/15/0/ @ Panding
Brad Eldred (4)	ading (2-run 2-run)
Victor Mercedes 4/25/0	15 @ Frie (solo solo)
Victor Mercedes	Pading (2-run 2-run)
Ronny Paulino (3) $5/4/05$ vs I	Reading (2-run solo)
Josh Bonifav (3)	npshire (2-run, solo)
Josh Bonifay (4)	Norwich (2-run, solo)
Josh Bonifay (2)	Bowie (solo, 2-run)
Craig Stansberry	Reading (solo, 2-run)
Craig Stansberry (2)	@ Bowie (solo, solo)
Adam Boeve	kron (solo. 2-run)***
Addin Boeve	vs. Erie (2-run, solo)
Brant Ust	Bowie (3-run, 2-run)
Neil Walker	Bowie (2-run, 2-run)
Brett Roneberg (2)6/12/07 vs. New	Britain (solo, 2-run)
Steve Pearce	Britain (3-run, solo)
Adam Boeve (2) 6/25/07 @	Reading (solo, solo)
Adam Boeve (3) 7/16/07 vs	Bowie (2-run solo)
lason Delanev 7/16/07 v	s Bowie (solo solo)
Adam Boeve (2)	Reading (solo, solo)
James Boone	$B_{\rm VS}$ Erie (solo, solo)
Molvin Dorta 7/25/09 @ Har	$r_{icburg} (2 rup colo)$
Jamia Pomak 9/15/08 @ Now Ham	nchiro (2 rup 2 rup)
Hector Cimenez 5/13/00 @ Hew Hall	richurg (colo, 2-run)
Auss Johnson (1870) James Boone (1870) Melvin Dorta (1870) Jamie Romak (1870) Hector Gimenez (1870) Hector Gimenez (1870) Jamie Romak (2) (2000) Hector Gimenez (2000) Jamie Romak (2)	nocticut (colo, 2 rup)
Janal Dachaco (20/07 VS. Colli	Powie (2 rup cole)
Jonel Pacheco	Trepton (2 nun, solo)
Hector Gimenez (2)	
Chalby Fand E /15 /10 @ Rin	(2 rup 2 rup)
Alox Proclov 5/26/10 @	Akrop (2 rup 2 rup)
Shelby Ford	Pritain (2 run 2 run)
Josh Harrison	ror itana (solo, 2-run)
Josh Harrison	DOWIE (SOLO, Z-run)
Jordy Mercer	rispurg (3-run, solo)
Jordy Mercer (2) 6/5/11 vs. F	ortland (solo, 2-run)
Quincy Latimore	. Bowie (solo, 2-run)
Quincy Latimore (2) 8/13/11 vs.	Reading (solo, solo)
Kelvin Brown	/s. Akron (solo, solo)
Kelvin Brown	amton (2-run, 2-run)
Adalberto Santos 7/23/12 @ F	Reading (solo, 2-run)
Adalberto Santos	npshire (2-run, solo)
Alex Dickerson	l (grand slam, 2-run)
Jarek Cunningham	Portland (solo, solo)

\*\*\*Indicates E.L. Playoff Game

**BACK-TO-BACK HOME RUNS (51)** 

BACK TO BACK HOME KONS (31)
Adam Hyzdu/Garrett Long7/10/99 vs. Akron (3rd inn.)
Kevin Haverbusch/Mike Robertson 7/11/99 vs. Akron (8th inn.)
Kevin Haverbusch/Rob Mackowiak
Craig Wilson/Yamid Haad
Humberto Cota/Eddy Furniss
Adam Hyzdu/Shawn Lankford
Rob Mackowiak/Humberto Cota8/18/00 vs. Harrisburg (1st inn.)
Rich Paz/Dan Meier
Dan Meier/Carlos Rivera
Shawn Garrett/Jose Castillo 7/29/03 vs. New Britain (1st inn.)
R. Paulino/K. Nicholson/R. Sadler6/8/04 vs. Harrisburg (6th inn.)
Josh Bonifay/Brad Eldred
Ray Sadler/Jose Bautista
Ray Sadier/Jose Baulista
Josh Bonifay/Ronny Paulino 5/10/05 vs. Harrisburg (7th inn.)
Josh Bonifay/Jorge Cortes
Josh Bonifay/Jorge Cortes
Paul Chiaffredo/Craig Stansberry
Jose Bautista/Jorge Cortes
Ray Sadler/Brandon Chaves8/20/06 vs. Harrisburg (2nd inn.)
Steve Pearce/Neil Walker5/2/07 @ Connecticut (2nd inn.)
Brett Roneberg/Steve Pearce 6/12/07 vs. New Britain (4th inn.)
Adam Boeve/Jason Delaney
Jamie Romak/Steve Lerud
Miles Durham/Brian Eriday 7/6/09 vs. Bowie (7th inn.)
Jonel Pacheco/Miles Durham
Hector Gimenez/Alex Presely
Andrew Lambo/Matt Hague
Chase d'Arnaud/Josh Harrison 8/29/10 vs. Richmond (5th inn.)
Chase d'Arnaud/Josh Harrison 9/10/10 @ Harrisburg (7th inn.)***
Eric Fryer/Miles Durham
Quincy Latimore/Jordy Mercer
Jeremy Farrell/Evan Chambers6/16/12 @ Binghamton (4th inn.)
Jarek Cunningham/Quincy Latimore 7/6/12 vs. Reading (7th inn.)
Adalberto Santos/Matt Curry
Andrew Lambo/Charlie Cutler
Andrew Lambo/Jarek Cunningham 6/2/13 @ Portland (2nd inn.)
Gregory Polanco/Alex Dickerson
Justin Howard/Jarek Cunningham
Alen Hanson/Gift Ngoepe
Alen Hanson/Mel Rojas Jr
K. Broxton/G. Ngoepe/C. Paulino7/23/14 @ New Britain (2nd inn.)
Willy Garcia/Dan Gamache
Jose Osuna/Stetson Allie
Jose Usund/ Stelson Alle
Logan Hill/Jordan George
Will Charg/Bryan Reynolds
Logan Hill/Hunter Owen
Hunter Owen/Bligh Madris
Uneit Gruz/ Mason Martin
0. Cruz/Canaan Smith-Njigba
Rodolfo Castro/Mason Martin
Mason Martin/Daniel Amaral

\*\*\*Indicates E.L. Playoff Game

## **CURVE IN MLB**



Only players making major league debut AFTER playing for Altoona are included

Players are listed in order of their MLB debuts			
PLAYER	ALT YEAR(S)	MLB DEBUT	MLB SERVICE
Yamid Haad, C	1999-01	7/5/1999	Pittsburgh ('99), San Francisco ('05)
Kory DeHaan, OF	1999	4/25/2000	San Diego ('00, '02)
Brian O'Connor, LHP	1999-00, '02	5/13/2000	Pittsburgh ('00)
Bronson Arroyo, RHP	1999	6/12/2000	Pittsburgh ('00-02), Boston ('03-05), Cincinnati
			('06-13, '17), Arizona ('14)
Kane Davis, RHP	1999	6/12/2000	Cleveland ('00), Milwaukee ('00, '05), Colorado ('01), New York-NL ('02), Philadelphia ('07)
Tike Redman, OF	1999	6/30/2000	Pittsburgh ('00-01, '03-05), Baltimore ('07)
Stephen L. Sparks, RHP	2000-01	7/19/2000	Pittsburgh ('00)
	1999-00		
Alex Hernandez, OF	1999-00	9/1/2000	Pittsburgh ('00-01)
Adam Hyzdu, OF		9/8/2000	Pittsburgh ('00-03), Boston ('04-05), San Diego ('05), Texas ('06)
Brian Smith, RHP	2000-01	9/11/2000	Pittsburgh ('00)
Jack Wilson, SS	2000	4/3/2001	Pittsburgh ('01-09), Seattle ('09-11), Atlanta ('11-12)
Joe Beimel, LHP	2000	4/8/2001	Pittsburgh ( <sup>7</sup> 01-03, '11), Minnesota ('04), Tampa Bay ('05), Los Angeles-NL ('06-08), Washington ('09), Colorado ('09-10), Seattle ('14-15)
Craig Wilson, C/1B	1999	4/22/2001	Pittsburgh ('01-06), New York-NL ('06), Atlanta ('07)
Rob Mackowiak, UTIL	1999-00	5/19/2001	Pittsburgh ('01-05), Chicago-AL ('06-07), San Diego ('07), Washington ('08)
Dave Williams, LHP	2001	6/6/2001	Pittsburgh ('01-02, '04-05), Cincinnati ('06), New York-NL ('06-07)
Jarrod Patterson, 3B	2000	6/16/2001	Detroit ('01), Kansas City ('03)
Luis Figueroa, INF	1999-00	6/27/2001	Pittsburgh ('01), Toronto ('06), San Francisco ('07)
Humberto Cota, C	2000	9/9/2001	Pittsburgh ('01-07)
Brendan Donnelly, RHP	1999	4/9/2002	Los Angeles-AL ('02-06), Boston ('07), Cleveland ('08),
Brendan Donnetty, Kin	1777	4/ // 2002	Florida ('09), Pittsburgh ('10)
Ron Wright, 1B	1999	4/14/2002	Seattle ('02)
Kevin Pickford, LHP	2000	5/16/2002	San Diego ('02)
Matt Duff, RHP	1999-00	7/30/2002	St. Louis ('02)
Tony Alvarez, OF	2001-02	9/4/2002	Pittsburgh ('02, '04)
J.J. Davis, OF	2001-02	9/4/2002	Pittsburgh ('02-04), Washington ('05)
Chris Spurling, RHP	2001-02	4/2/2003	Detroit ('03, '05-06), Milwaukee ('06-07)
D.J. Carrasco, RHP	2000-01	4/2/2003	Kansas City ('03-05), Chicago-AL ('08-09), Pittsburgh ('10),
D.5. 04114300, 1111	2000 01	4/2/2005	Arizona ('10), New York-NL ('11-12)
Carlos Rivera, 1B	2001-02	6/22/2003	Pittsburgh ('03-04)
Mike Gonzalez, LHP	1999, '01-03	8/11/2003	Pittsburgh ('03-06), Atlanta ('07-09), Baltimore ('10-11),
,	,	-, - ,	Texas ('11), Washington ('12), Milwaukee ('13)
John Grabow, LHP	2000-03	9/14/2003	Pittsburgh ('03-09), Chicago-NL ('09-11)
J.R. House, C	2001-03	9/27/2003	Pittsburgh ('03-04), Houston ('06, '08), Baltimore ('07)
Shawn Camp, RHP	2001, 03	4/5/2004	Kansas City ('04-05), Tampa Bay ('06-07), Toronto ('08-11),
			Chicago-NL ('12-13), Philadelphia ('14)
Jeff Bennett, RHP	2001, '03	4/6/2004	Milwaukee ('04), Atlanta ('07-09), Tampa Bay ('09)
Jose Castillo, INF	2003	4/7/2004	Pittsburgh ('04-07), San Francisco ('08), Houston ('08)
Mike Johnston, LHP	2003	4/7/2004	Pittsburgh ('04-05)
Chris Shelton, 1B/C	2003	4/15/2004	Detroit ('04-06), Texas ('08), Seattle ('09)
Anastacio Martinez, RHP	2003	5/22/2004	Boston '04
Sean Burnett, LHP	2003	5/30/2004	Pittsburgh ('04, '08-09), Washington ('09-12, '16), Los Angeles-AL ('13-14)
Sam McConnell, LHP	1999-00	6/25/2004	Atlanta ('04)
John Van Benschoten, RHP	2003, '06	8/18/2004	Pittsburgh ('04, '07-08)
Ian Snell, RHP	2003-04	8/20/2004	Pittsburgh ('04-09), Seattle ('09-10)
Jeff Keppinger, INF	2004	8/20/2004	New York-NL ('04), Kansas City ('06), Cincinnati ('07-08), Houston ('09-11),
Freely Decelve JUD	2002	0/27/200/	San Francisco ('11), Tampa Bay ('12), Chicago-AL ('13)
Frank Brooks, LHP	2003	8/27/2004	Pittsburgh ('04), Atlanta ('05) Distaburgh ('05, 07), Milwaylag ('00)
Chris Duffy, OF	2003-04	4/7/2005	Pittsburgh ('05-07), Milwaukee ('09)
Ray Sadler, OF	2003-06	5/8/2005	Pittsburgh '05 Dittsburgh ('05, 11) Mingagets ('12, 12) Atlanta ('14)
Ryan Doumit, C	2001, '04	6/5/2005	Pittsburgh ('05-11), Minnesota ('12-13), Atlanta ('14)
Nate McLouth, OF	2004	6/29/2005	Pittsburgh (105-09, 12), Atlanta (109-11), Baltimore (12-13), Washington (14)
Zach Duke, LHP	2004, '10	7/2/2005 Milwaukoo ('1/) Chicago Al	Pittsburgh ('05-10), Arizona ('11), Washington ('12-13), Cincinnati ('13, '19), ('15-14), St. Louis ('14-17), Minnesota ('19), Spattle ('19)
		mitwaukee (14), Unicago-AL	('15-16), St. Louis ('16-17), Minnesota ('18), Seattle ('18)

## MLB DEBUTS BY TEAM/YEAR

MLB Debuts b	y Curve Al	umni by Y	ear

	-
<b>1999</b> 1	201211
20009	<b>2013</b> 10
20018	20146
20026	20156
20036	<b>2016</b> 14
<b>2004</b> 12	<b>2017</b> 7
<b>2005</b> 12	<b>2018</b> 14
20066	<b>2019</b>
20076	20209
20087	20215
<b>2009</b>	
20104	
20119	

#### Players to Reach MLB by Curve Year

<u>i tujer</u>	, to iteach i	The by carre rea	<u>.</u>
1999	15	2012	15
2000	18	2013	11
2001	15	2014	15
2002	9	2015	19
2003	16	2016	14
2004	10	2017	17
2005	12	2018	18
2006	14	2019	11
2007		2020	0
2008	10	2021	2
2009	13		
2010			
2011			



HISTORY\RECORDS

## **CURVE IN MLB**

Prod Eldrod 1P	2004-05	7/22/2005	Pittsburgh ('05, '07), Colorado ('10), Detroit ('12)
Brad Eldred, 1B			
Paul Maholm, LHP	2005	8/30/2005	Pittsburgh ('05-11), Chicago-NL ('12), Atlanta ('12-'13), Los Angeles-NL ('14)
Chris Heintz, C	2003	9/10/2005	Minnesota '05-07
Matt Capps, RHP	2005	9/16/2005	Pittsburgh ('05-09), Washington ('10), Minnesota ('10-12)
Bryan Bullington, RHP	2004	9/18/2005	Pittsburgh ('05, '07), Cleveland ('08), Toronto ('09), Kansas City ('10)
Tom Gorzelanny, LHP	2004-05	9/20/2005	Pittsburgh ('05-09), Chicago-NL ('09-10), Washington ('11-12),
			Milwaukee ('13-14), Detroit ('15), Cleveland ('16)
Ronny Paulino, C	2003-05	9/25/2005	Pittsburgh ('05-08), Florida ('09-10), New York-NL ('11), Baltimore ('12)
Yurendell de Caster, INF	2004	5/21/2006	Pittsburgh ('06)
Josh Sharpless, RHP	2005-06	8/1/2006	Pittsburgh ('06-07)
Rajai Davis, OF	2005	8/14/2006	Pittsburgh ('06-07), San Francisco ('07-08), Oakland ('08-10, '17), Toronto ('11-13),
Rajai Davis, Ol	2003	0/14/2000	Detroit ('14-15), Cleveland ('16, '18), Boston ('17), New York-NL ('19)
Daian Danana DUD	2007	0/1/200/	
Brian Rogers, RHP	2006	9/1/2006	Pittsburgh ('06-07)
Carlos Maldonado, C	2005-06	9/8/2006	Pittsburgh ('06-07), Washington ('10, '12)
Shane Youman, LHP	2004-06	9/10/2006	Pittsburgh ('06-07)
Craig Stansberry, INF	2005-06	8/25/2007	San Diego ('07-09)
Romulo Sanchez, RHP	2005-07	8/26/2007	Pittsburgh ('07-08), New York-AL ('10)
Steven Pearce, 1B	2007	9/1/2007	Pittsburgh ( <sup>1</sup> 07-11), Baltimore ('12-16), Houston ('12), New York-AL ('12),
,			Tampa Bay ('16), Toronto ('17-18), Boston ('18-19)
Nyjer Morgan, OF	2006	9/1/2007	Pittsburgh ('07-09), Washington ('09-10), Milwaukee ('11-12), Cleveland ('14)
Jonathan Albaladejo, RHP	2006-07	9/5/2007	Washington ('07), New York-AL ('08-10), Arizona ('12)
Dave Davidson, LHP	2006-07	9/6/2007	Pittsburgh ('07), Florida ('09)
	2000-02		
Rico Washington, INF		4/1/2008	St. Louis ('08)
Brian Bixler, INF	2006	4/6/2008	Pittsburgh ('08-09), Washington ('11), Houston ('12)
Brent Lillibridge, INF	2006	4/26/2008	Atlanta ('08), Chicago-AL ('09-12), Boston ('12),
			Cleveland ('12), Chicago-NL ('13), New York-AL ('13)
Jimmy Barthmaier, RHP	2008	6/27/2008	Pittsburgh ('08)
Yoslan Herrera, RHP	2007-08	7/12/2008	Pittsburgh ('08), Los Angeles-AL ('14)
Randy Ruiz, 1B/DH	2007	8/1/2008	Minnesota ('08), Toronto ('09-10)
Luis Ćruz, INF	2008	9/2/2008	Pittsburgh ('08-09), Milwaukee ('10), Los Angeles-NL ('12-13), New York-AL ('13)
Ronald Belisario, RHP	2007-08	4/7/2009	Los Angeles-NL ('09-10, '12-13), Chicago-AL ('14), Tampa Bay ('15)
Andrew McCutchen, OF	2006-07	6/4/2009	Pittsburgh ('09-17), San Francisco ('18), New York-AL ('18), Philadelphia ('19-21)
Neil Walker, INF	2006-07	9/1/2009	Pittsburgh ('09-15), New York-NL ('16-17), Milwaukee ('17),
Nell Walker, INI	2000-07	//1/2007	
lass Tabata OF	2000.00	1/0/2010	New York-AL ('18), Miami ('19), Philadelphia ('20)
Jose Tabata, OF	2008-09	6/9/2010	Pittsburgh ('10-15)
Brad Lincoln, RHP	2009	6/9/2010	Pittsburgh ('10-12), Toronto ('12-13), Philadelphia ('14)
Pedro Alvarez, 3B	2009	6/16/2010	Pittsburgh ('10-15), Baltimore ('16-18)
Alex Presley, OF	2010	9/8/2010	Pittsburgh ('10-13), Minnesota ('13), Houston ('14-15),
			Milwaukee ('16), Detroit ('16-17)
Mike Crotta, RHP	2007, '09-10	4/3/2011	Pittsburgh ('11)
Daniel Moskos, LHP	2009-10	4/30/2011	Pittsburgh ('11)
Josh Harrison, 2B/3B	2010	5/31/2011	Pittsburgh ('11-18), Detroit ('19), Washington ('20-21), Oakland ('21)
Tony Watson, LHP	2009-10	6/8/2011	Pittsburgh ('11-17), Los Angeles-NL ('17), San Francisco ('18-21),
Tony Watson, Em	2007 10	0/0/2011	Los Angeles-AL ('21)
Chase d'Arnaud, 2B/SS	2010	6/24/2011	Pittsburgh ('11-12, '14), Philadelphia ('15), Atlanta ('16-17),
Chase u Arnauu, 2D/ 55	2010	0/24/2011	
	0011	1/01/0011	Boston ('17), San Diego ('17), San Francisco ('18)
Eric Fryer, C	2011	6/26/2011	Pittsburgh ('11-12, '16), Minnesota ('13-15), St. Louis ('16-17)
Aaron Thompson, LHP	2011	8/24/2011	Pittsburgh ('11), Minnesota ('14-15)
Jared Hughes, RHP	2008-11	9/7/2011	Pittsburgh ('11-16), Milwaukee ('17), Cincinnati ('18-19), Philadelphia ('19),
			New York-NL ('20)
Jeff Locke, LHP	2010-11	9/19/2011	Pittsburgh ('11-16), Miami ('17)
Matt Hague, 1B	2010	4/7/2012	Pittsburgh ('12, '14), Toronto ('15)
Gorkys Hernandez, OF	2009-10	5/21/2012	Pittsburgh ('12, '15), Miami ('12), San Francisco ('16-18), Boston ('19)
Jordy Mercer, 3B/2B/SS	2010-11	5/29/2012	Pittsburgh ('12-18), Detroit ('19-20), New York-AL ('20)
Starling Marte, OF	2011	7/26/2012	Pittsburgh ('12-19), Arizona ('20), Miami ('20-21), Oakland ('21)
Todd Redmond, RHP	2007	8/18/2012	Cincinnati ('12), Toronto ('13-15)
Kyle McPherson, RHP	2011-12	8/20/2012	Dittehurgh (12)
			Pittsburgh ('12) Dittsburgh ('12,14) New York AL ('15) Detroit ('14,17)
Justin Wilson, LHP	2010	8/20/2012	Pittsburgh ('12-14), New York-AL ('15), Detroit ('16-17),
			Chicago-NL ('17-18), New York-NL ('19-20)



Andrew McCutchen (2006-07)



Gerrit Cole (2012)

2022 ALTOONA CURVE MEDIA GUIDE

## **CURVE IN MLB**



Steve Lerud, C Brock Holt, 2B/SS	2008-09 2011-12	8/30/2012 9/1/2012	Philadelphia ('12-13) Pittsburgh ('12), Boston ('13-19), Milwaukee ('20), Washington ('20)
Jean Machi, RHP Bryan Morris, RHP Phil Irwin, RHP Robbie Grossman, OF	2009 2010-11 2011-12 2012	9/3/2012 9/14/2012 4/14/2013 4/24/2013	San Francisco (*12-15), Boston (*15), Seattle (*17) Pittsburgh (*12-14), Miami (*14-16), San Francisco (*17) Pittsburgh (*13), Texas (*14) Houston (*13-15), Minnesota (*16-18), Oakland (*19-20),
Gerrit Cole, RHP Brandon Cumpton, RHP Tony Sanchez, C Duke Welker, RHP Vic Black, RHP Andrew Lambo, OF Kris Johnson, LHP Stolmy Pimentel, RHP	2012 2012-13 2011-13 2011-12 2012 2010-13 2012 2013	6/11/2013 6/15/2013 6/23/2013 6/23/2013 6/25/2013 8/13/2013 8/18/2013 9/4/2013	Detroit ('21) Pittsburgh ('13-17), Houston ('18-19), New York-AL ('20-21) Pittsburgh ('13-14), Toronto ('18) Pittsburgh ('13-15), Atlanta ('17) Pittsburgh ('13), New York-NL ('13-14) Pittsburgh ('13, New York-NL ('13-14) Pittsburgh ('13, Minnesota ('14) Pittsburgh ('13, 14), Texas ('15)
Casey Sadler, RHP	2013	5/2/2014	Pittsburgh ('14-15, '18), Tampa Bay ('19), Los Angeles-NL ('19) Chicago-NL ('20), Seattle ('20-21)
Rudy Owens, LHP Jamie Romak, INF Gregory Polanco,OF Hunter Strickland, RHP	2010 2008-09 2013 2012	5/23/2014 5/28/2014 6/10/2014 9/1/2014	Houston ('14) Los Angeles-NL ('14), Arizona ('15) Pittsburgh ('14-21) San Francisco ('14-18), Seattle ('19), Washington ('19), New York - NL ('20), Milwaukee ('21), Tampa Bay ('21), Los Angeles - AL ('21)
John Holdzkom, RHP Diego Moreno, RHP Alex Dickerson, OF Ramon Cabrera, C Elias Diaz, C Keon Broxton, OF	2014 2010-11 2013 2012, '14 2014 2014-15	9/2/2014 6/22/2015 8/6/2015 9/5/2015 9/12/2015 9/21/2015	Pittsburgh ('14) New York-AL ('15), Tampa Bay ('17) San Diego ('15-16, '19), San Francisco ('19-21) Cincinnati ('15-16) Pittsburgh ('15-19), Colorado ('20-21) Pittsburgh ('15), Milwaukee ('16-18), New York-NL ('19), Baltimore ('19), Seattle ('19)
Yhonathan Barrios, RHP Alen Hanson, INF A.J. Morris, RHP Jameson Taillon, RHP Adrian Sampson, RHP Jacob Stallings, C Adam Frazier, SS/OF Chad Kuhl, RHP Dustin Molleken, RHP Justin Molleken, RHP Tyler Glasnow, RHP Josh Bell, 1B/RF Max Moroff, 2B JaCoby Jones, SS/OF Joely Rodriguez, RHP	2015 2013-14 2014 2012-13 2014 2012, '15 2015 2015 2015 2015 2015 2015 2015 20	9/24/2015 5/16/2016 5/24/2016 6/18/2016 6/18/2016 6/26/2016 6/26/2016 6/26/2016 7/4/2016 7/5/2016 7/5/2016 7/8/2016 7/31/2016 8/30/2016 9/11/2016	Datamore (17)         Milwauke (2)         Pittsburgh (16-17), Chicago-AL (17), San Francisco (18), Toronto (19)         Cincinnati (16)         Pittsburgh (16-19), New York - AL (21)         Seattle (16), Texas (18-19), Chicago - NL (21)         Pittsburgh (16-21)         Pittsburgh (16-18, 20-21)         Detroit (16)         Pittsburgh (16-18, 20-21)         Detroit (16)         Pittsburgh (16-21)         Pittsburgh (16-21)         Pittsburgh (16-21)         Pittsburgh (16-20), Washington (21)         Pittsburgh (16-18), Cleveland (19), St. Louis (21)         Detroit (16-21)         Pittsburgh (16-17), Texas (20-21), New York-AL (21)

### **PIRATES' MLB REHAB ASSIGNMENTS**

Below are the Major League rehab assignments that have come through Altoona in the history of the franchise.

\*Denotes player that played for the Curve before reaching the Majors

	Denotes	player that played for the		aning the Major 5	
PLAYER	YEAR	INJURY	PLAYER	YEAR	INJURY
Marc Wilkins	1999 (4/16-4/24)	Right Shoulder	Joe Beimel*	2011 (7/4-7/10)	L Elbow Inflammation
Francisco Cordova	1999 (5/3-5/8)	Shoulder Inflammation	Ross Ohlendorf	2011 (7/24)	R Shoulder Posterior Strain
Jason Christiansen	1999 (5/22-5/25)	Strained Neck	Jeff Karstens	2012 (5/21, 6/19)	R Shoulder Inflammation
Turner Ward	1999 (6/23-6/24)	Right Knee	Juan Cruz	2012 (8/6-8/9)	R Shoulder Inflammation
Javier Martinez	1999 (6/28-7/26)	Torn Arm Ligament	Francisco Liriano	2013 (4/20)	Fractured Right Arm
Ivan Cruz	1999 (7/22-7/25)	Strained Right Elbow	Charlie Morton	2013 (4/23-28,5/16-21)	Right Elbow (TJ Surgery)
Rich Loiselle	2000 (4/26-5/21)	Right Elbow Surgery	Neil Walker*	2013 (5/9-5/13)	Right Hand Laceration
Adrian Brown	2000 (7/2-7/3)	Strained Left Hamstring	Jeff Karstens	2013 (5/18)	R Shoulder Inflammation
Brad Clontz	2000 (8/25-9/4)	Right Elbow	Chase d'Arnaud*	2013 (5/19-5/23)	Torn Thumb Ligament
Jason Schmidt	2001 (4/13-4/30)	Right Shoulder & Elbow	James McDonald	2013 (5-27, 6/1)	R Shoulder Discomfort
Francisco Cordova	2001 (4/28)	Right Elbow	Jared Hughes*	2013 (7/17)	R Shoulder Inflammation
Adrian Brown	2001 (5/7-5/13)	Right Shoulder	Travis Snider	2013 (8/19, 8/20)	Left Big Toe Discomfort
Terry Mulholland	2001 (7/27-7/28)	Broken Index Finger	Jason Grilli	2013 (8/31, 9/2)	Right Forearm Strain
Jose Silva	2001 (8/31-9/2)	Broken Right Leg	Wandy Rodriguez	2014 (5/1, 5/6)	Right Knee Inflammation
Kris Benson	2002 (5/7)	Right Elbow	Clint Barmes	2014 (8/14, 8/16)	Left Groin Strain
Armando Rios	2002 (6/9)	Left Knee Contusion	Charlie Morton	2014 (8/28)	Sports Hernia, Right Hip
Ryan Vogelsong	2002 (7/23-8/2)	Right Elbow	Chris Stewart	2015 (4/9-4/10)	Hamstring
Sean Casey	2006 (5/26-5/28)	Lower Back Fracture	Charlie Morton	2015 (5/8)	Hip
Kip Wells	2006 (6/15)	Blocked Artery, R. Shoulder	Rob Scahill	2015 (8/11)	Right Forearm Tightness
John Van Benschoten*	2006 (8/14)	Right Shoulder	Ryan Vogelsong	2016 (7/10-7/15)	Facial Fractures
Ryan Doumit*	2006 (8/20-8/22)	Torn Left Hamstring	Elias Diaz*	2016 (7/16-19)	R Elbow Debridement
Jack Wilson*	2008 (5/20-5/26)	Right Calf	Chris Stewart	2016 (8/12-9/2)	Left Knee Discomfort
Ryan Doumit*	2008 (6/3-6/5)	Left Thumb Fracture	Tyler Glasnow*	2016 (8/14-8/22)	R Shoulder Discomfort
Chris Duffy*	2008 (6/15-7/3)	Left Shoulder Surgery	Jameson Taillon*	2017 (5/28)	Groin Discomfort
Matt Capps*	2008 (8/12-8/15)	Right Shoulder	Joe Musgrove	2018 (5/7)	Right Shoulder Strain
Phil Dumatrait	2009 (7/30-7/31)	Left Shoulder	Josh Harrison*	2018 (5/14-5/18)	Left Hand Fracture
Donnie Veal	2009 (8/19-9/7)	Sprained Left Index Finger	Enny Romero	2018 (6/15-6/17)	L Shoulder Impingement
Ross Ohlendorf	2010 (5/3-5/7)	Stiff Back	Francisco Cervelli	2018 (7/5-7/6)	Concussion
Jack Taschner	2010 (5/28-5/31)	Left Hamstring Tightness	Nick Burdi*	2018 (7/23-7/31)	Right Elbow (TJ Surgery)
Zach Duke*	2010 (7/5-7/12)	Left Elbow Pronator Strain		2019 (8/5-8/11)	R Triceps Inflammation
Mike Crotta*	2011 (6/17)	Right Elbow	Francisco Cervelli	2019 (8/11)	Concussion



HISTORY\RECORDS

## **CURVE IN MLB**

Willy Garcia, OF Jose Osuna, 1B/OF	2014-15 2015-16	4/14/2017 4/18/2017	Chicago-AL ('17) Pittsburgh ('17-20)
Dovydas Neverauskas, RHP	2016	4/24/2017	Pittsburgh ('17-20)
Gift Ngoepe, INF	2013-15, '19	4/26/2017	Pittsburgh ('17), Toronto ('18)
Edgar Santana, RHP	2016	6/10/2017	Pittsburgh ('17-18), Atlanta ('21)
Jordan Luplow, LF	2017	7/28/2017	Pittsburgh ('17-18), Cleveland ('19-21), Tampa Bay ('21)
Angel Sanchez, RHP	2014-15	8/24/2017	Pittsburgh ('17)
Clay Holmes, RHP	2014	4/6/2018	Pittsburgh ('18-21), New York-AL ('21)
Nick Kingham, RHP	2013-14, '16, '18	4/29/2018	Pittsburgh ('18-19), Toronto ('19)
Brandon Mann, LHP	2014	5/13/2018	Texas ('18)
Austin Meadows, OF	2015-16	5/18/2018	Pittsburgh ('18), Tampa Bay ('18-21)
Robert Stock, RHP	2015	6/24/2018	San Diego ('18-19), Boston ('20), Chicago-NL ('21), New York-NL ('21)
Tanner Anderson, RHP	2017	7/2/2018	Pittsburgh ('18, '21), Oakland ('19)
Jeremy Bleich, LHP	2015	7/13/2018	Oakland ('18)
Alex McRae, RHP	2016-17	8/1/2018	Pittsburgh ('18-19), Chicago-AL ('20-21)
Kevin Newman, SS	2016-17	8/16/2018	Pittsburgh ('18-21)
Daniel Zamora, RHP	2017	8/17/2018	New York-NL ('18-19), Seattle ('21)
Pablo Reves, UTIL	2017-18	9/2/2018	Pittsburgh ('18-19), Milwaukee ('21)
Kevin Kramer, 2B	2017	9/5/2018	Pittsburgh ('18-19)
Reese McGuire, C	2016	9/6/2018	Toronto ('18-21)
Nick Burdi, RHP	2018	9/11/2018	Pittsburgh ('18-20)
Connor Joe, OF	2017	3/28/2019	San Francisco ('19), Colorado ('21)
Jason Martin, OF	2018	4/6/2019	Pittsburgh ('19-20), Texas ('21)
Cole Tucker, SS	2017-18	4/20/2019	Pittsburgh ('19-21)
Bryan Reynolds, OF	2018	4/20/2019	Pittsburgh ('19-21)
Taylor Hearn, LHP	2018	4/25/2019	Texas ('19-21)
Montana DuRapau, RHP	2015-18	5/9/2019	Pittsburgh ('19)
Harold Ramirez, OF	2016	5/11/2019	Miami ('19-20), Cleveland ('21)
Geoff Hartlieb, RHP	2018	5/18/2019	Pittsburgh ('19-21), New York-NL ('21)
Josh Smith, LHP	2015-16	5/25/2019	Cleveland ('19), Miami ('19-20)
Mitch Keller, RHP	2017-18	5/27/2019	Pittsburgh ('19-21)
Dario Agrazal, RHP	2017-19	6/15/2019	Pittsburgh ('19)
Luis Escobar, RHP	2018	7/13/2019	Pittsburgh ('19)
James Marvel, RHP	2018-19	9/8/2019	Pittsburgh ('19)
JT Brubaker, RHP	2017-18	7/26/2020	Pittsburgh ('20-21)
Cody Ponce, RHP	2019	8/2/2020	Pittsburgh ('20-21)
Nick Mears, RHP	2019	8/8/2020	Pittsburgh ('20-21)
Brandon Waddell, LHP	2016-2019	8/14/2020	Pittsburgh ('20), Minnesota ('21), Baltimore ('21), St. Louis ('21)
Will Craig, 1B	2018	8/27/2020	Pittsburgh ('20)
Wyatt Mathisen, INF	2017-2018	9/7/2020	Arizona ('20-21)
Blake Cederlind, RHP	2019	9/15/2020	Pittsburgh ('20)
Jared Oliva, OF	2019	9/21/2020	Pittsburgh ('20-21)
Jake Brentz, LHP	2019 2019	4/3/2021	Kansas City ('21)
Hunter Owen, INF Max Kranick, RHP	2019	5/5/2021 6/27/2021	Pittsburgh ('21) Pittsburgh ('21)
Roansy Contreras	2021	9/29/2021	Pittsburgh ('21)
Oneil Cruz, INF	2019	10/2/2021	Pittsburgh ('21)
cher of uz, nu	2017	10/2/2021	1 (Cobargin (21)

### **MLB BEFORE ALTOONA**

Listed below are the players who had previous major league experience prior to playing for the Altoona Curve (not including players assigned to Altoona on a major league rehab assignment).

	Altoona on a major league rehab assignment).	
PLAYER ALT YRS PREV. MLB	PLAYER ALT YRS PREV. MLB	PLAYER ALT YRS PREV. MLB
Steve Bieser, C 1999 NYM, PIT	David Lundquist 2004 CWS, SD	Dan Reichert, RHP 2008 KC, TOR
Enrique Burgos, RHP 1999 KC, SF	Donaldo Mendez 2004 SD	Miguel Perez, C 2008-09, 12-13 CIN
Matt Dunbar, LHP 1999 FLA	Mike Moriarty, INF 2004 BAL	Pedro Lopez, INF 2009 CWS, CIN
Todd Dunn, OF 1999 MIL	Scott Sheldon, INF 2004 OAK, TEX	Anderson Machado 2009 PHI, CIN, COL
Joey Long 1999 SD	Blake Stein, RHP 2004 OAK, KC	Hector Gimenez, UTL 2009-10 HOU, LAD, CWS
Mike Robertson 1999 CWS, PHI, ARI	Tom Evans, INF 2004-05 TOR, TEX	Craig Hansen, RHP 2010 BOS, PIT
Mel Rosario, C 1999 BAL	Jose Bautista, 3B 2005 BAL, TB, KC, PIT	Brandon Jones, OF 2010 ATL
John Wehner, INF 1999, 01 PIT, FLA	Howie Clark, OF 2005 BAL, TOR	Anthony Claggett, RHP 2010-11 NYY
Jimmy Anderson, LHP 2000 PIT	Hansel Izquierdo, RHP 2005 FLA	Chris Leroux, RHP 2011 FLA, PIT
Keith Williams, OF 2000 SF	Justin Kaye, RHP 2005 SEA	Josh Rodriguez, INF 2011 PIT
Mike Garcia, RHP 2001 PIT	Jason Roach 2005-07 NYM	Brett Sinkbeil, RHP 2011 FLA
Scarborough Green, OF 2001 STL, TEX	Rich Thompson, OF 2005-06 KC, TB	Donnie Veal, LHP 2011 PIT
Shane Monahan, OF 2001 SEA	Travis Champman, OF 2006 PHI	Logan Kensing, RHP 2012 FLA, WSH
Chris Peterson, INF 2001 COL	Brandon Knight, RHP 2006 NYY	Shairon Martis 2012 WSH
Jason Phillips, RHP 2001 PIT	Blaine Neal, RHP 2006 FLA, BOS, COL	Aaron Poreda, RHP 2012 CWS, SD
Jim Dougherty, RHP 2002 HOU, OAK, PIT	Simon Pond 2006 TOR	Jose Contreras, RHP 2013 NYY, CWS, COL, PHI, PIT
Brian Looney, LHP 2002 MTL, BOS	Nerio Rodriguez, RHP 2006 BAL, TOR, CLE, STL	Ali Solis, C 2013 SD
Kevin Sefcik, INF 2002 PHI, COL	Jorge Vasquez, RHP 2006 KC	Collin Balester, RHP 2015 WSH, DET
Ryan Vogelsong, RHP 2002 SF, PIT	Peter Bergeron, OF 2007 MTL	Johnny Hellweg, RHP 2017 MIL
Tom Fordham 2003 CWS	Dewon Brazelton, RHP 2007 TB, SD	Jackson Williams, C 2017-18 COL, SF
Chan Perry, INF 2003 CLE, KC	Russ Johnson, INF 2007 HOU, TB, NYY	John Bormann 2018 PIT
Kevin Nicholson, INF 2003-04 SD	Jose Paniagua, RHP 2007 MTL, SEA, DET, CWS	Vicente Campos 2019 ARI
Mike Crudale, RHP 2004 STL, MIL	Alay Soler, RHP 2007 NYM	Tom Koehler 2019 MIA, TOR
Tomas de la Rosa 2004 MON	Chris Truby, INF 2007 HOU, DET, MTL, TB	Darnell Sweeney 2019 PHI, TOR
Andrew Lorraine, LHP 2004 CAL, CWS, OAK, SEA, CHC	Melvin Dorta, INF 2008 WSH	Rodolfo Castro 2021 PIT

KEY: BOLD - MLB Experience | +++ - MLB Experience before joining Curve | \*\*\* - MLB Rehab Assignment | ^ - Year of MLB Rehab

KEY: <b>BOLD</b> - MLB Experience	e   +++ - MLB Experience before joir	ning Curve   *** - MLB Rehab Assign	ment   ^ - Year of MLB Rehab
ACAMENNONE Brandon (PHD)	-A- 2004	CARRASCO, D.J. (RHP)	2000-01 2002-02
AGAMENNONE, Brandon (RHP) AGRAZAL, Dario (RHP)	2004 2017-19	CARUSO, Joe (INF) CASE, Brad (RHP)	2002-03 2021
AGUERO, Ramon (RHP)	2009-10	CASEY, Sean (1B)***	2006^
AH YAT, Paul (LHP)	1999 <b>2006</b>	CASTILLO, Diego (INF)	2021 <b>2003</b>
ALBALADEJO, Jonathan (RHP) ALCALA, Jason (RHP)	2008	CASTILLO, Jose (INF) CASTORRI, Christian (RHP)	2003
ALDERSON, Tim (RHP)	2009-13	CASTRO, Orlando (LHP)	2014
ALEMAIS, Stephen (INF)	2018-19 2021	CASTRO, Rodolfo (INF)+++	2021 <b>2019</b>
ALLDRED, Cam (LHP) ALLIE, Stetson (1B/OF)	2014-16	CEDERLIND, Blake (RHP) CERVELLI, Francisco (C)***	2018^, 19^
ALVARADO, Carlos (RHP)	2000-01	CESAR, Joel (RHP)	2019
ALVAREZ, Pedro (3B) ALVAREZ, Rafael (OF)	<b>2009</b> 2006	CEVETTE, Dan (LHP) CHALK, Brad (OF)	2013 2011
ALVAREZ, Tony (OF)	2001-02	CHAMBERS, Evan (QF)	2012
ALVAREZ, Tony (OF) ALVAREZ, Victor (3B)	2008	CHANEY, Mike (LHP)	2001
AMARAL, Daniel (OF) ANDERSON, Jimmy (LHP)+++	2021 2000	CHANG, Ray (INF) CHAPMAN, Travis (3B)+++	2008-09 <b>2006</b>
ANDERSON, Janner (RHP)	2000 2017	CHAVES. Brandon (INF)	2008
ANTELO, Derek (RHP)	2008	CHAVES, Brandon (INF) CHAVEZ, Zane (C)	2017
ARROYO, Bronson (RHP)	<b>1999</b> 1999	CHEN, Yung-Chi (INF/OF) CHIAFFREDO, Paul (C)	2010 2005
ASCHE, Mike (OF) ASTACIO, Olivo (RHP)	2007	CHIAVACCI, Ron (RHP)	2003
AYERS, Mike (LHP)	1999-01	CHRISTIANSEN, Jason (LHP)***	1999^
RAE II HWOD (INE/OE)	-B-	CHRYSLER, Clint (LHP)	2001-03
BAE, Ji-Hwan (INF/OF) BAKER, Nathan (LHP)	2021 2012-14	CITTA, Brendt (INF) CLAGGETT, Anthony (RHP)+++	2021 <b>2010-11</b>
BALESTER, Collin (RHP)+++	2014-15	CLARK, Howie (OF)+++	2005
BARMES, Clint (SS)***	2014^	CLONTZ, Brad (RHP)+++	2000
BARNES, Barrett (OF) BARNS, B.J. (OF)	2015-16 2001, 03	COCKRELL, Mike (INF) COFIELD, Kyle (RHP)	2004 2012
BARON, Jim (RHP)	1999	COLE, Gerrit (RHP)	2012
BARRIOS, Yhonathan (RHP)	2015	COLEY, Austin (RHP)	2017-19
BARTHMAIER, Jimmy (RHP) BASS, Jayson (OF)	<b>2008, 10</b> 2000-01	COLLA, Mike (RHP) CONNOLLY, Mike (LHP)	2010-12 2003-06
BAUTISTA, Jose (3B)+++	2005	CONTRERAS, Jose (RHP) +++	2013
BECKMAN, Ryan (RHP)	2012-14	CONTRERAS, Roansy (RHP)	2021
BEIMEL, Joe (LHP) BELISARIO, Ronald (RHP)	2000, 2011^ 2007-08	CORDOVA, Francisco (RHP)*** CORLEY, Brad (OF)	<b>1999^, 2001^</b> 2007-09
BELL, Josh (OF/1B)	2014-15	CORSALETTI, Jeff (OF)	2009
BELTRAN, Alonso (RHP)	1999	CORTES, Jorge (OF)	2004-05
BENEDICT, Matt (RHP) BENNETT, Jeff (RHP)	2014-15 <b>2001, 03</b>	COTA, Humberto (C) COX, Tyler (LHP)	<b>2000</b> 2011
BENSON, Kris (RHP)***	2002^	CRAIG, Will (1B)	2018
BERGERON, Peter (OF)+++	2007	CREASY, Jason (RHP)	2015-16
BIDO, Osvaldo (RHP) BIESER, Steve (C)+++	2021 1999	CROTTA, Mike (RHP) CRUDALE, Mike (RHP)+++	2007, 2009-11 2004
BIMEAL, Matt (RHP)	2004	CRUZ. Ivan (1B)***	1999^
BINS, Carter (C)	2021	CRUZ, Juan (RHP)*** CRUZ, Luis (INF)	2012^
BISSONETTE, Josh (INF) BIXLER, Brian (SS)	2021 2006	CRUZ, LUIS (INF) CRUZ, Omar (LHP)	<b>2008</b> 2021
BLACK, Vic (RHP)	2012	CRUZ, Omar (LHP) CRUZ, Oneil (SS)	2019-21
BLACKWELL, Chad (RHP)	2006	CUMPTON, Brandon (RHP)	2012-13, 2017
<b>BLEICH, Jeremy (LHP)</b> BLOOM, Kyle (LHP)	<b>2015</b> 2007-09	CUNNINGHAM, Jarek (2B/3B) CURRY, Matt (1B)	2012-14 2011-14
BOEVE, Adam (OF)	2005-07	CUTLER, Charlie (C)	2011-14
BOLESKA, Tom (RHP)	2010-11		-D-
BOLTON, Cody (RHP) BONIFAY, Josh (OF)	2019 2003-05	DANIELS, David (RHP) d'ARNAUD, Chase (2B/SS)^	1999 <b>2010, 2013^</b>
BOONE, James (OF)	2003-03 2008-09	DAVIDSON, Dave (LHP)	2006-08
BORDEN, Buddy (RHP)	2017	DAVIS, J.J. (OF)	2001-02
BORMANN, John (C)+++ BORNER, Brady (LHP)	<b>2018</b> 2003-06	DAVIS, Jonah (ÓF) DAVIS, Kane (RHP)	2021 <b>1999</b>
BOUKNIGHT, Kip (RHP)	2003-00 2007	DAVIS, Rajai (OF)	2005
BOWERS, Jason (INF)	2007-08	de CASTER, Yurendell (INF)	2004
BRADLEY, Bobby (RHP)	2004 2019	DeHAAN, Kory (OF) DELANEY, Jason (1B/OF)	<b>1999</b> 2007-09
BRADY, Sean (LHP) BRAULT, Steven (LHP)	2017	de la ROSA, Tomas (INF)+++	2007-07
BRAZELTON, Dewon (RHP)+++	2007	DE LOS SANTOS, Yerry (RHP)	2021
BRENTZ, Jake (LHP)	<b>2017-19</b> 2007-08	DELAY, Jason (C) de LEON, Emmanuel (RHP)	2019-21 2014
BRESNEHAN, Patrick (RHP) BROMBERG, David (RHP)	2007-08	de los SANTOS, Jose (INF)	2014
BROOKS, Frank (LHP)	2003	DEROSSO, Tony (INF)	2002
BROWN, Adrian (OF)***	2000^, 2001^	DESCHENES, Marc (RHP)	2002
BROWN, Alvin (RHP) BROWN, Jason (C)	1999 2002	DIAZ, Christopher (INF) DIAZ, Elias (C)	2016-17 <b>2014, 2016^</b>
BROWN, Kelson (IF)	2012-14	DICKERSON, Alex (OF)	2013
BROXTON, Keon (OF)	2014-15 2017-18	DICKSON, Cody (LHP)	2016-17
BRUBAKER, J.T. (RHP) BRUCE. Mo (INF)	2017-18	DIORIO, Mike (RHP) DODSON, Zack (LHP)	2001 2013-15
BRUCE, Mo (INF) BRYANT, Matt (OF)	1999	DONALDSON, Bo (RHP)	2001
BULLINGTON, Bryan (RHP) BURDI, Nick (RHP)***	2004 2018^	DONNELLY, Brendan (RHP) DORTA, Melvin (INF) +++	1999 2008
BURGOS, Enrique (RHP)+++	1999	DOUGHERTY, Jim (RHP)+++	2008
BURNETT, Sean (LHP)	2003	DOUGHERTY, Tony (RHP)	1999
BURNSIDE, Adrian (LHP)	2001-02	DOUMIT, Ryan (C)	<b>2001, 04, 06^, 08^</b> 2009-11
BURTON, Darren (OF) BUSBY, Dylan (INF)	2000-01 2021	DUBEE, Michael (RHP) DUFF, Matt (RHP)	2009-11 <b>1999-00</b>
BUTTLER, Vic (OF)	2005-07	DUFFY, Chris (OF)	2003-04, 08^
CABRERA, Ramon (C)	-C- 2012 14	DUKE, Zach (LHP) DUMATRAIT, Phil (LHP)***	2004, 10^ 2009^
CAMP, Shawn (RHP)	2012, 14 2001, 03	DUNBAR, Matt (LHP)+++	1999
CAMPOS, Vicente (RHP)+++	2019	DUNCAN, Frank (RHP)	2016
CANDELÀRIO, Eddi (RHP) CAPPS, Matt (RHP)	2004-05 <b>2005, 08^</b>	DUNN, Todd (OF)+++ DuRAPAU, Montana (RHP)	1999 2015-18
era roj nav (nin )	2003,00	sana ay nontana (nin )	2013-10

Curve

**HISTORY\RECORDS** 



HISTORY\RECORDS

# ALL-TIME ROSTER: ALPHABETICAL

DURHAM, Miles (OF/1B)		2009-12	HOLT, Brock (2B/SS)		2011-12
FORELMAN Mett (DUD)	-E-	2010 10	HOUSE, J.R. (C)		2001-03
ECKELMAN, Matt (RHP) ECONOMOS, Nicholas (RHP)		2018-19 2019	HOWARD, Justin (1B/OF) HUGHES, Jared (RHP)		2013-14 2008-11, 2013^
ELDRED, Brad (1B)		2004-05	HUGHSTON, Casey (OF)		2017
ELLIOTT, Justin (C)		2007	HYZDU, Adam (OF)		1999-00
EMSLEY-PAI, Kawika (C) EPPLER, Tyler (RHP)		2014 2015-16	IGLESIAS, Luis (INF)	-1-	1999
ESCOBAR, Elivs (OF/LHP)		2016-19	INMAN, Jeff (RHP)		2012-15
ESCOBAR, Luis (RHP)		<b>2018</b> 2016-17	IRWIN, Phil (RHP)		2011-12 2005
ESPINAL, Edwin (1B) EVANS, Lee (C)		2000-01	IZQUIERDO, Hansel (RHP)+++	-J-	2005
EVANS, Tom (INF)+++	_	2004-05	JACKSON, Bralin (OF)		2018-19
FALCON, Omar (C)	-F-	2007	JACOBSEN, Landon (RHP) JACQUES, Joe (LHP)		2003-06 2019
FARRELL, Jeremy (3B)		2011-12	JENNINGS, Steven (RHP)		2021
FELIZ, Anderson (INF/OF)		2016-17	JHANG, JIN-De (CJ		2016-18
FERNANDEZ, Alex (OF) <b>FIGUEROA, Luis (INF)</b>		2007 1999-00	JIMENEZ, Joe (C) JOE, Connor (1B/OF)		2021 2017
FINEGAN, Brian (INF)		2008	JOHNSON, Blair (RHP)		2008
FINOL, Claudio (INF)		2021	JOHNSON, James (LHP)		2005-06
FORD, Shelby (INF) <b>FORDHAM, Tom (LHP)+++</b>		2008-11 <b>2003</b>	JOHNSON, Kris (LHP) JOHNSON, Russ (INF)+++		2012 2007
FOSTER, Zach (RHP)		2012	JOHNSTON, Mike (LHP)		2003
FRANCE, Aaron (RHP)		1999-01 2021	JONES, Brandon (OF)+++		2010
FRAIZER, Matt (OF) FRAZIER, Adam (SS/OF)		2015	JONES, JaCoby (SS) JORGENSEN, Tim (INF)		<b>2015</b> 1999
FRIDAY, Brian (SS)		2009		-K-	
FRYER, Eric (C) FURNISS, Eddy (1B)		<b>2011</b> 2000	KAISER, Connor (INF) KAMINSKA, Kyle (RHP)		2021 2012
	-G-	2000	KARSTENS, Jeff (RHP)***		2012^, 13^
GAFFNEY, Tyler (OF)		2018	KASPAREK, Kenn (RHP)		2013-14
GALVEZ, Randy (RHP) GAMACHE, Dan (INF)		2001 2014-15	KAYE, Justin (RHP)+++ KELLER, Mitch (RHP)		2005 2017-18
GARCIA, AL (RHP)		1999	KELLEY, Christian (C)		2018
GARCIA, Mike (RHP)+++		2001	KENSING, Logan (RHP)+++		2012
<b>GARCIA, Willy (OF)</b> GARCIA, Yeudy (RHP)		<b>2014-15</b> 2017-19	KEPPINGER, Jeff (INF) KESELICA, Sean (LHP)		<b>2004</b> 2017-19
GARDNER, Will (RHP)		2021	KING, Brad (C)		2002
GARRETT, Shawn (OF) GEORGE, Jordan (1B/OF)		2002-03 2017-18	KINGHAM, Nick (RHP) KIRBY, Nathan (LHP)		2013-14, 16, 18 2021
GERMAN, Angel (RHP)		2019	KNIGHT, BRANDON (RHP)+++		2006
GIARD, Ken (RHP)		1999	KOCH, Grant (C)		2021
GIMENEZ, Hector (C/UTL)+++ GLASNOW, Tyler (RHP)		2009-10 2015, 2016^	KOEHLER, Tom (RHP)+++ KRAMER, Kevin (INF)		2019 2017
GLENDINNING, Robbie (INF)		2019	KRANICK, Max (RHP)		2021
GONZALEZ, ANGEL (INF) GONZALEZ, ELEVIUS (INF)		2008-09 2012	KRAUSE, Kevin (OF) KREBS, Eric (RHP)		2018 2009
GONZALEZ, Angel (INF) GONZALEZ, Elevys (INF) GONZALEZ, Felipe (RHP)		2015	KROL, Noah (RHP)		2011
GUNZALEZ, MIKE (LHP)		1999, 01-03 2004-05	KUCHNO, John (RHP)		2015-17 <b>2015</b>
GORZELANNY, Tom (LHP) GRABOW, John (LHP)		2000-03	KUHL, Chad (RHP)	-L-	2013
GRAVELLE, Nick (LHP)		2002	LAKIND, Jared (LHP)		2016-17
GREEN, Scarborough (OF)+++ GRILLI, Jason (RHP)***		2001 2013^	LAMBO, Andrew (OF) LANGSTON, Jay (INF)		<b>2010-13</b> 2001
GROSSMAN, Robbie (OF)		2012	LANKFORD, Derrick (OF)		2000-01
GUERRERO, Emilis (RHP) GUY, Brad (RHP)		2008 2000-03	LATIMORE, Quincy (OF) LEACH, Brian (RHP)		2011-12 2011
GUZMAN, Javier (INF)		2005-07	LEE, Taber (INF)		2005-07
GUZMAN, Wilson (LHP)	-н-	2000	LEMONIS, Chris (INF)		2002 2011
HAAD, Yamid (C)	-11-	1999-01	LEROUX, Chris (RHP)+++ LERUD, Steve (C)		2008-09
HAGUE, Matt (1B)		2010	LILLIBRIDGE, Brent (INF)		2006
HALEY, Trey (RHP) HAMMAN, Corey (LHP)		2016 2008-10	LINCOLN, Brad (RHP) LIRANZO, Jesus (RHP)		<b>2009</b> 2018-19
HANKINS, Derek (RHP)		2007-10	LIRIANO, Francisco (LHP)***		2013^
HANSEN, Craig (RHP)+++ HANSON, Alen (SS/2B)		2010 2013-14	LOCKE, Jeff (LHP) LOISELLE, Rich (RHP)***		2010-11 2000^
HARLAN, Tom (LHP)		2014-15	LONG, Garrett (OF)		1999-00
HARRISON, Josh (2B/3B) HARTLIEB, Geoff (RHP)		2010, 2018^ 2018	LONG, Joey (RHP)+++ LOONEY, Brian (LHP)+++		1999 2002
HARTS, Jeremy (LHP)		2004-05	LOPEZ, Jose (RHP)		2001-02
HARVEY, Kris (RHP)		2012	LOPEZ, Jose (RHP) LOPEZ, Junior (RHP)		2016
HAVERBUSCH, Kevin (INF) HAYES, Ke'Bryan (3B)		1999-02 <b>2018</b>	LOPEZ, Pedro (INF)+++ LOREE, Mike (RHP)		<b>2009</b> 2011
HEARN, Taylor (LHP)		2018	LORENZANA, Luis (INF)		1999-00
HEINTZ, Chris (C) HELLWEG, Johnny (RHP)+++		2003 2017	LORENZO, Matt (RHP) LORRAINE, Andrew (LHP)+++		2006 <b>2004</b>
HELTON, Bret (RHP)		2018	LUDWIG, Pat (RHP)		2014
HENRIQUEZ, Ralph (C)		2014 2017	LUNDQUIST, Dave (RHP)+++		2004 2017
HEREDIA, Luis (RHP) HERNANDEZ, Alex (OF)		1999-00	LUPLOW, Jordan (OF) LYTLE, Chaz (OF)		2005-06
HERNANDEZ, Chris (RHP)		2006-08		-M-	
HERNANDEZ, Jose (OF)		2009-10 2011	MacGREGOR, Travis (RHP) MACHADO, Anderson (INF)+++		2021 2009
HERNANDEZ, Alex (OF) HERNANDEZ, Chris (RHP) HERNANDEZ, Corkys (OF) HERNANDEZ, Jose (OF) HERNANDEZ, Raul (C) HERNANDEZ, Raul (C)		2021	MACHI, Jean (RHP)		2009
nerrera, tosian (rnP)		2007-09 2009	MACKOWIAK, Rob (INF) MADRIS, Bligh (OF)		<b>1999-00</b> 2019-21
HERRON, Tyler (RHP) HIGHTOWER, Scooter (RHP)		2018-19	MAFFEI, Justin (OF)		2016-17
HILL, Josh (RHP) HILL, Logan (OF/1B)		2008-09 2017-19	MAGGI, Drew (IF)		2012-14 2005
HIRSCH, Henry (RHP)		2016	MAHOLM, Paul (LHP) MALDONADO, Carlos (C)		2005
HOLDZKOM, John (RHP)		2014	MANASA, Alex (RHP)		2021
HOLDZKOM, Lincoln (RHP) HOLLIDAY, Brian (LHP)		2009 2008	MANN, Brandon (LHP) MANN, Derek (INF)		<b>2014</b> 2001
HOLLINGSWORTH, Ethan (RHP)		2013	MANZUETA, Roberto (RHP)		2000-01
HOLMES, Clay (RHP)		2016, 2019^	MARRERO, Christian (OF)		2012

## **ALL-TIME ROSTER: ALPHABETICAL**

MARTE, Starling (OF) MARTIN, Greg (LHP) MARTIN, Jason (OF) MARTIN, Jeth (RHP) MARTIN, Justin (INF) MARTIN, Mason (INF) MARTIN, Ansona (INF)	
MARTIN, Greg (LHP)	
MARTIN, Jason (UF) MARTIN Jeff (RHP)	
MARTIN, Justin (INF)	
MARTIN, Mason (INF)	
MARTINEZ, Anastacio (RHP) MARTINEZ, Javier (RHP)*** MARTINEZ, Octavio (C) MARTIS, Shairon (RHP)+++ MAPVEL Jamee (BHP)	
MARTINEZ, Octavio (C)	
MARVEL, James (RHP)	
MARTIS, Shallon (RHP) MARVEL, James (RHP) MATEO, Juan (RHP)+++ MATHEWS, Del (LHP) MATHISEN, Wyatt (3B) MATTSON Dob (DHP)	
MATHEWS, Del (LHP)	
MATHISEN, Wyatt (3B) MATTSON, Rob (RHP) McCONNELL, Sam (LHP) McCONNELL, Sam (LHP) McDADE, Neal (RHP) McDONALD, James (RHP)*** McGOUGH, Trey (LHP) McGUIRE, Reese (C) McKINNEY, Brett (RHP) McLOUTH, Nate (OF) McPHERSON, Kyle (RHP) McRAE, Alex (RHP) McSWAIN, Matt (RHP) MEADOWS, Austin (OF) MEADOWS, Austin (OF) MEARS, Nick (RHP)	
McCONNELL, Sam (LHP)	
MCCUICHEN, Andrew (UF) MCDADE Neal (RHP)	
McDONALD, James (RHP)***	
McGUUGH, Trey (LHP)	
MCKINNEY, Brett (RHP)	
McLOUTH, Nate (OF)	
MCPHERSON, Kyle (RHP)	
McSWAIN, Matt (RHP)	
MEADOWS, Austin (OF)	
MEADOWS, Randy (INF) MEARS, Nick (RHP)	
MEATH, Matt (OF)	
MEADOWS, Randy (INF) MEARS, Nick (RHP) MEATH, Matt (OF) MEDRANO, Jesse (3B) MEER, Evan (RHP)+++ MEIRER, Dani (OF) MELENDEZ, Cristofer (RHP) MENDEZ, Donaldo (INF)+++ MERCEDES, Victor (INF) MERCEDES, Victor (INF) MERCER, Jordy (3B/SS/2B) MILLER, Adam (RHP) MILLER, Jeff (RHP)	
MEEK. Evan (RHP)+++	
MEIER, Dan (OF)	
MELENDEZ, Cristofer (RHP) MENDEZ, Donaldo (INE)+++	
MERCEDES, Victor (INF)	
MERCER, Jordy (3B/SS/2B)	
MILLER, Adam (RHP) MILLER Leff (RHP)	
MILLER, Quinton (RHP)	
MITCHELL, Cal (OF)	
MERCEH, Jordy (38/SS/28) MILLER, Jordy (38/SS/28) MILLER, Adam (RHP) MILLER, Jeff (RHP) MICHELL, Cal (0F) MOEVES, Derrik (RHP) MONTGOMERY, Matt (RHP) MONTGOMERY, Matt (RHP) MORTGOMERY, Matt (RHP) MORENO, Diego (RHP) MORENO, Diego (RHP) MORENO, Diego (RHP) MORRIS, AJ. (RHP) MORRIS, AJ. (RHP) MORRIS, Matter (18) MORTION, Charlie (RHP)*** MOSKOS, Daniel (LHP) MUNZ, Chase (0F) MURRAY, Chase (0F) MURRAY, Chase (0F) MURRAY, Shea (RHP) MUSGROVE, Joe (RHP)*** MUSGROVE, Joe (RHP)***	
MONAHAN, Shane (OF)+++	
MONTGOMERY Matt (RHP)	
MORALES, Tomas (C)	
MORENO, Diego (RHP) MORGAN, Nyjer (OE)	
MORIARTY, Mike (INF)+++	
MOROFF, Max (IF)	
MORRIS, A.J. (RHP) MORRIS, Bryan (RHP)	
MORRIS, Hunter (1B)	
MORTON, Charlie (RHP)*** MOSKOS, Daniel (LHP)	
MULHOLLAND, Terry (LHP)***	
MUNOZ, Luis (RHP)	
MURRAY, Shea (RHP)	
MUSGROVE, Joe (RHP)***	
NANNINI Mike (RHP)	-N-
NAVARRETE, Ray (INF)	
NAVARRO, Eliecer (LHP)	
NEGRYCH, Jim (INF)	
NESTOR, Scott (RHP)	
NEUBERGER, Scott (OF)	
NEVERAUSKAS, Dovydas (RHP)	
NEWMAN, Kevin (SS)	
NEWSOM, Randy (RHP) NGOEPE. Gift (INF)	
NICHOLSON, Kevin (INF)+++	
NORMAN, Anthony (OF)	
NUNEZ, Gustavo (IF)	
NANNINI, Mike (RHP) NAVARRETE, Ray (INF) NAVARRETE, Ray (INF) NEAL, Blaine (RHP)+++ NEGRYCH, Jim (INF) NEUBERGER, Scott (OF) NEVAREZ, Matt (RHP) NEVERAUSKAS, Dovydas (RHP) NEVERAUSKAS, Dovydas (RHP) NEWMAN, Kevin (SS) NEWSOM, Randy (RHP) NGOEPE, Gift (INF) NICHOLSON, Kevin (INF)+++ NORMAN, Anthony (OF) NOTTINGHAM, Shawn (LHP) NUNEZ, Gustavo (IF) NUNEZ, Gustavo (IF)	~
O'BRIEN Patrick (RHP)	-0-
O'BRIEN, Patrick (RHP) O'CONNOR, Brian (LHP)	
O'REILLY, John (RHP)	
OLIVA, Jared (OF)	
OQUENDO (SNELL), Ian (RHP)	
OSTEEN, GAVIN (LMP) OSUNA, Jose (1B/OF)	
OWEN, Hunter (3B)	
O'CUNNUK, Brian (LHP) O'REILLY, John (RHP) OULENDORF, ROSS (RHP)*** OULVA, Jared (OF) OQUENDO (SNELL), Ian (RHP) OSTEEN, Gavin (LHP) OSUNA, Jose (18/OF) OWENS, Rudy (LHP) OWENS, Rudy (LHP) OZIAS, Todd (RHP)	
	-P-

PABST, Arden (C) PACHECO, Jonel (OF) PACHOT, John (C) PADUA, Geraldo (RHP)

2011	PALMA, Rick (LHP)	2002-03
2005 <b>2018</b>	PANIAGUA, Jose (RHP)+++	<b>2007</b> 2006-07
2000	PARRISH, Dave (C) PASSANTINO, Jeff (RHP)	2000-07
2001	PATTERSON, Jarrod (INF)	2000
2021	PATTERSON, Jarrod (INF) PATZKE, Jeff (INF)	1999
2003	PAUL, Ethan (INF)	2021
<b>1999^</b> 2006	PAULINO, Carlos (C)	2013-14 <b>2003-05</b>
2008	PAULINO, Ronny (C) PAVLOVICH, Tony (RHP)	2003-05
2018-19	PAZ, Richard (INF)	2001
2008-09	PEARCE, Steven (OF)	2007
1999	PEARSON, Kyle (RHP)	2008
2017-18	PENA, Alex (RHP)	1999
2000 <b>1999-00</b>	PENA, Rudy (C) PEREZ Clario (RHP)	2004 2015
2006-07	PEREZ, Clario (RHP) PEREZ, Franklin (RHP)	2013
2001-04	PEREZ, Miguel (C)+++	2008-09, 2012-13
2013^	PERRY, Chan (INF)+++	2003
2021	PETERSEN, Chris (INF)+++	2001
2016	PETERSON, Brian (C)	2007 2004-07
2015-16 <b>2004</b>	PETERSON, Matt (RHP) PEURIFOY, Ryan (OF)	2004-07
2011-12	PHILLIPS, Jason (RHP)+++	2001
2016-17	PICART, Greg (INF)	2011-12
2011-12	PICKFORD, Kevin (LHP)	2000
2015-16	PIMENTEL, Stolmy (RHP)	2013, 2014^
2002 <b>2019</b>	POINTER, Corey (OF) POLANCO, Gregory (OF)	2000 <b>2013</b>
2005, 07	PONCE, Cody (RHP)	2019
2015-16	POND, Simon (1B/OF)+++	2006
2019	POPE, Brett (INF)	2019
2008	POREDA, Aaron (RHP)+++	2012
2001-02 2021	POWELL, Pedro (OF)	2006, 08 2009
2021	PRASCH, Ed (INF) PRESLEY, Alex (OF)	2007 2010
2005	PRIBANIC, Aaron (RHP)	2011-12
2010-11		-R-
2015	RAMIREZ, Harold (OF)	2016
2004	RAMOS, Jhonathan (LHP)	2012-14
2013-14 2021	RATLEDGE, Logan (INF) RAYMUNDO, G.J. (INF)	2017-18 2005
2006	REDMAN, Tike (OF)	1999
2009-10	REDMOND, Todd (RHP)	2007
2001	REICHERT, Dan (RHP)+++	2008
2014 2002	REID, Justin (RHP)	2001-02, 04
2002	REYES, Alfredo (INF/OF) REYES, Milver (C)	2018-19 2006-09
2010-11	REYES, Pablo (INF/OF)	2017-18
2006	REYNOLDS, Bryan (OF)	2018
2004	RIOS, Armando (OF)***	2002^
2015	RIVERA, Carlos (1B)	2001-02
2014 2010-11	ROACH, Jason (RHP)+++	<b>2005-07</b> 2008
2015	ROBERTS, Kevin (RHP) ROBERTSON, Mike (1B)+++	1999
2013^, 2014^, 2015^	ROBLES, Domingo (LHP)	2019
2009-10	ROBLES, Moises (RHP)	2008-09
2001^	RODRIGUEZ, Frank (RHP)	2001
2007-08 2021	RODRIGUEZ, Joely (LHP)	2014 2011
2019-21	RODRIGUEZ, Josh (INF)+++ RODRIGUEZ, Nerio (RHP)+++	2006
2018^	RODRIGUEZ, Victor (INF)	2002
	RODRIGUEZ, Victor (INF) RODRIGUEZ, Wandy (LHP)***	2014^
2007	ROGERS, Brian (RHP)	2006, 08
2003-04 2013	ROJAS, Chris (RHP)	2006 2013-15
2013	ROJAS, JR., Mel (OF) <b>ROMAK, Jamie (1B)</b>	2008-09
2008-10	ROMERO, Enny (LHP)***	2018^
2009	RONEBERG, Brett (OF)	2003, 06-07
2005	ROSARIO, Mel (C)+++	<b>1999</b>
2014 <b>2016</b>	ROSARIO, Miguel (RHP) ROSENGREN, John (LHP)	2016-17 2000
2016-17	RUIZ, Randy (1B)	2000
2009	RUNION, Tony (RHP)	1999
2013-15, 19		-S-
2003-04	SADLER, Casey (RHP)	2013, 17
2010-12 2009	SADLER, Ray (OF)	<b>2003-06</b> 2000
2009	SAK, Jim (RHP) SALCEDO, Edward (INF/OF)	2000 2015
2021	SAMPLE, Tyler (RHP)	2014-15
	SAMPSON Adrian (RHP)	2014
2004	SANCHEZ, Angel (RHP)	2014-15
<b>1999-00, 02</b> 2019-21	SANCHEZ, Angel (RHP) SANCHEZ, Romulo (RHP) SANCHEZ, Tony (C) SANCHEZ, Yunesky (3B/1B) SANDERS, Tracy (INF) SANTENA Edear (BHD)	2005-07 2011-13
2010^, 2011^	SANCHEZ, Yunesky (3B/1B)	2011-13
2019	SANDERS, Tracy (INF)	2000
2003-04	SANTANA, EUYAT (KITP)	2016
2000	SANTOS, Adalberto (OF)	2012-13
2015-16 2019	SANZ, Luis (RHP) SCAHILL, Rob (RHP)***	2013 <b>2015</b> ^
2010	SCHMIDT, Jason (RHP)***	2001^
2003	SCHMIDT, Jason (RHP)*** SCHWIND, Jonathan (OF)	2015-17
0010.01	SCIUNEAUX, Tate [RHP]	2017-19
2018-21	SCUTT, TRAVIS (C)	2011 1999, 01
2008-09 2002	SCOTT, Travis (C) SECRIST, Reed (C) SEFCIK, Kevin (INF)+++	2002
2002-01	SENDELBACH, Logan (RHP)	2018

Curve

91

# ALL-TIME ROSTER: ALPHABETICAL

ltoona

HISTORY\RECORDS

SERRANO, Elio (RHP) SHAFFAR, Ben (RHP)	2004 2002-05	WILSON, Andy (OF) WILSON, Craig (C/1B)	2005 <b>1999</b>
SHARPE, Chris (OF)	2019	WILSON, Jack (SS)	2000, 2008^
SHARPLESS, Josh (RHP) SHELDON, Scott (INF)+++	2005-06 2004	WILSON, Justin (LHP) WIMBERLY, Larry (LHP)	<b>2010</b> 2000-02
SHELTON, Chris (C)	2004	WIMMER, Chris (2B)	1999
SHORTSLEF. Josh (LHP)	2006-08	WOOD, Eric (3B)	2015
SILVA, Jose (RHP)*** SIMPSON, Chase (1B/3B)	2001^ 2017	WRIGHT, Ron (1B)	1999
SINKBEIL, Brett (RHP)+++	2011	-Y-	
SKELTON, James (C) SKREHOT, Shaun (INF)	2010 2000-04	YANG, Yao-Hsun (LHP) YOUMAN, Shane (LHP)	2014 <b>2004-06</b>
SMITH, Brian (RHP)	2000-04 2000-01	-Z-	2004-00
SMITH, Josh (LHP)	2015-16	ZAMORA, Daniel (LHP)	2017
SMITH, Sean (RHP) SMITH-NJIGBA, Canaan (OF)	2009 2021	-MANAGERS-	
SNELL (OQUENDO) Ian (RHP)	2003-04	BEASLEY, Tony	2004-05
SNIDER, Travis (OF)*** SNUSZ, Chris (C)	<b>2013^</b> 2003-05	BROWN, Marty CORA, Joey	1999-00 2016
SOLER, Alay (RHP)+++	2007	FORBES, P.J.	2011-12
SOLIS, Ali (C)+++ SOSA, Junior (OF)	<b>2013</b> 2014-15	GARCIA, Carlos LEIPER, Tim	2013-14 2006-08
SPARKS, Stephen L. (RHP)	2014-15 2000-01	PEREZ, Miguel	2008-08
SPURLING, Chris (RHP)	2001-02	PRINCE, Tom	2015
STAFFORD, Deon (C/OF) STALLINGS, Jacob (C)	2021 2012, 15	RYAN, Michael SVEUM, Dale	2017-19 2001-03
STANSBERRY, Craig (INF)	2005-06	WALBECK, Matt	2009-10
STARLING, Wardell (RHP) STEIN, Blake (RHP)+++	2006-07 <b>2004</b>	-COACHES-	
STEWART, Chris (C)***	2015^, 2016^	ANDREWS, Jeff (Pitching)	2003-05
STEWART, Paul (RHP)	2005 <b>2015</b>	BENES, Drew (Pitching)	2021 2018
STOCK, Robert (RHP) STONER, Mike (INF)	2013	DE RENNE, Keoni (Hitting) DURHAM, Miles (Coach)	2018
STRATTON, Hunter (RHP)	2021	FILER, Tom (Pitching)	2010
STREET, Sam (RHP) STRICKLAND, Hunter (RHP)	2018 <b>2012</b>	GREEN, Gary (Bench) HANRAHAN, Joel (Pitching)	2021 2019
SUCHY, Michael (OF)	2017	HICKERSON, Bryan (Pitching)	2017-18
SUES, Jeff (RHP) SUITER, Jerrick (1B/OF)	2008-10 2017, 2019	HOLMAN, Brad (Pitching) JOHNSON, Jeff (Pitching)	2008 2012
SULSER, Beau (RHP)	2017, 2017	KYLES, Stan (Pitching) LITTLE, Scott (Bench)	2012-14
SUWINSKI, Jack (OF) SWEENEY, Darnell (INF/OF)+++	2021 2019	LITTLE, Scott (Bench)	2001 1999-00
SWEER, Jonathan (C)	1999	LIVESEY, Jeff (Hitting) LONG, Ryan (Hitting)	2009-10, 2012-14
-T-	2000.00	LOVEKAMP, Scott (Pitching)	1999, 01
TABATA, Jose (OF) TAILLON, Jameson (RHP)	2008-09 2012-13, 2017^	LOVIGLIO, Jay (Bench) McCLUNE, Austin (Coach)	2002 2013
TASCHNER, Jack (LHP)***	2010^	MECCAGE, Justin (Pitching)	2015-16
TEJEDA, Oscar (IF/OF) THOMAS, Gary (OF)	2012-13 2004	MILACKI, Bob (Pitching) MOORE, Brandon (Hitting)	2002 2006-08, 2011
THOMPSON, Aaron (LHP)	2011	MORALES, Stephen (Coach)	2000 00, 2011
THOMPSON, Rich (OF)+++	<b>2005-06</b> 2013	NEWHAN, David (Hitting)	2021 2019
THORNTON, Zack (RHP) TOLMAN, Mitchell (INF)	2013 2017, 2019	NUNNALLY, Jon (Hitting) PANIAGUA, Salvador (Coach)	2019
TORIBIO, Noe (RHP)	2021	PEREZ, Miguel (Coach)	2015
TOWNSEND, Jason (RHP) TRUBY, Chris (INF)+++	2012-14 <b>2007</b>	PICART, Greg (Coach) RIGGS, Kevin (Hitting)	2017 2015-17
TUCKER, Cole (SS)	2017-18	RYAN, Michael (Bench)	2012
TURGEON, Erik (RHP) -U-	2012	SEARAGE, Ray (Pitching) TANNER, Bruce (Pitching)	2006-07 2000
UST, Brant (INF)	2006	TREANOR, Dean (Pitching)	2009
UVIEDO, Ronald (RHP) -V-	2010	WEHNER, John (Bench/Hitting) WHITEHURST, Wally (Pitching)	2003-04 2011
VACLAVIK, Justin (RHP)	2007	WINTERS, Matt (Hitting)	2005
VALDES, Ryan (RHP) VALDEZ, Jesus (INF)	2019 2021	-TRAINERS-	
VALERIO, Adrian (INF)	2021	AHRENS, Justin	2017-19
VALLE, Sebastian (C)	2015	BROOKS, Tyler	2021
VAN BENSCHOTEN, John (RHP) VASQUEZ, Andy (QF)	2003, 2006^ 2012-15	HOUSAND, Bryan PALMER, Jason	2010 2003-05
VASQUEZ, Jorge (RHP)+++	2006	PRIBYL, Thomas	2006-09
VASQUEZ, Pedro (RHP) VEAL, Donnie (LHP)+++	2018-19 2009^, 2011	SANDOVAL, Mike SCOTT, Dru	1999-00 2015-16
VERA, Eduardo (RHP)	2018	SENFTEN, Dave	2001-02
VIEAUX, Cam (LHP) VOGELSONG, Ryan (RHP)***	2018-21 2002^, 2016^	ZALNO, Mike	2011-14
-W-		-STRENGTH COACHES-	
WADDELL, Brandon (LHP) WALDRON, Tyler (RHP)	<b>2016-19</b> 2012-14	BURR, Alan CRANCE, Orlando	2014, 2016 2021
WALKER, Neil (C/3B)	2006-07, 2013^	DESTRO, Jared	2005
WARD, Turner (OF)*** WASHINGTON, Rico (INF)	1999^ 2000-02	HAGEDORN, Brian HILL, Ty	2003 1999-00
WATSON, Tony (LHP)	2009-10	KNUTSON, Aaron	2002
WATTS, Kris (Č) WEBSTER, Anthony (OF)	2008, 10-11 2008	LEVA, Furey McDANIEL, Brandon	2015 2008-09
WEHNER, John (INF)+++	1999, 01	SCHLESINGER, Joe	2017-19
WEICHARD, Paul (OF)	2002	SHORT, Chad	2007
WEIMAN, Blake (LHP) WEISS, Erich (2B)	2018-19 2015-16	UIHLEIN, Chad WHITE, Ricky	2010 2011-13
WELCH. Stefan (IF)	2012-13	ZAFFINO, Frank	2004
WELLS, Kip (RHP)*** WELKER, Duke (RHP)	2006^ 2011-12		
WHITEHEAD, David (RHP)	2016		
WILKINS, Marc (RHP)*** WILLIAMS, Brandon (RHP)	<b>1999^</b> 2007		
WILLIAMS, Dave (LHP)	2001		
WILLIAMS, Jackson (C)+++ WILLIAMS, Keith (OF)+++	2017-18 2000		
	2000		

- 2 -	
Tike Redman	
Mel Rosario	
Nate McLouth	
Matt Meath	
Pedro Powell	
Jim Negrych	
Yung Chen Brandon Moore (Hitting Coach)	
Brandon Moore (Hitting Coach)	
Brock Holt	
Gustavo Nunez	
Andy Vasquez	2013-15
Gift Ngoepe	
JaCoby Jones	
Anderson Feliz	
Kevin Newman	
Anderson Feliz	
Mitchell Tolman	
Pablo Reyes Stephen Alemais	2010 2010
Austin Coley	2010-17
Adrian Valerio	2017 2017 2017
Ji-Hwan Bae	
	ZUZ I

#### - 3 -

Kevin Haverbusch	1999
Tracy Sanders	
Shane Monahan	2001
Randy Meadows	2002
Randy Meadows Ian Oguendo (Snell)	2003
Matt Peterson	
Brandon Chaves	
Melvin Dorta	
James Boone	
Gorkys Hernandez	
Shelby Ford	
Shelɓy Ford Matt Curry	
Robbie Grossman	
Drew Maggi	
Mel Rojas Jr	2013-14
Ralph Henriquez	
Eric Wood	
Chris Diaz Logan Ratledge Cole Tucker	
Logan Ratledge	
Cole Tucker	2017-18
Brett Pope	
Trey McGough	
Ethán Paul	

#### - 5 -

Luis Figueroa	1999
Jack Wilson	2000
Shaun Skrehot	
Andy Wilson	
Taber Lee	2005-06
Matt Meath	2007
Shelby Ford	
Jack Wilson	2008
Brian Friday	2009
Brian Friday Jim Negrych	2010
Jose De Los Santos	2010
Jose De Los Santos Jordy Mercer	2011
Josh Rodriguez	
Andy Vasquez	2012
Elevyz Gonzalez	2012
Tony Sanchez	2013
Gift Ngoepe	2013
Dan Gamache	2014
Max Moroff	

Joey Cora (Manager) Wyatt Mathisen	
Wvatt Mathisen	2017-18
Josh Harrison	
Bryan Reynolds	2018
Bralin Jackson	
Cal Mitchell	

#### - 6 -

Garrett Long
Shawn Garrett
Chris Duffy2003-04
Vic Buttler
Howie Clark
Chaz Lytle
Justin Elliott
Pat Bresnahan
Jeff Corsaletti
Chase d'Arnaud
Starling Marte 2011
Kelson Brown
Adam Frazier
Chris Diaz
Connor Joe 2015
Jackson Williams 2018
Logan Batledge
Rvan Peurifov
Ryan Peurifoy
Daniel Amaral

#### - 7 -

Del Matthews	
Rob Mackowiak	
Rich Paz	
Victor Rodriguez	
Victor Rodriguez	
Jeff Keppinger	
Jeff Keppinger G.J. Raymundo Brandon Moore (Hitting Coach)	
Brandon Moore (Hitting Coach)	
Matt Walbeck	
P.J. Forbes	
Drew Maggi	
Jonathan Schwind	
Reese McGuire	
Elvis Escobar	
Chase Simpson	
Casey Hughston	
Justin Maffei	2017
Keoni De Renne (Hitting Coach)	
Bligh Madris	
Carter Bins	
Jesus Valdez	

#### - 10 -

Matt Dunbar	
Rico Washington	
Victor Mercedes	
Rich Thompson	
Vic Buttler	
Carlos Maldonado	
Andrew McCutchen	
James Boone	
Pedro Lonez	2009
Shelby Ford	
Josh Harrison	
Brad Chalk	
Adalberto Santos	
Gift Ngoepe	
Dan Gamache	
Austin Meadows	

## **PIRATES' RETIRED NUMBERS**

The Pittsburgh Pirates have retired 10 uniform numbers at the Major League level. It is Pirates' policy that those numbers are not to be worn by any of their players in the minors throughout the farm system. Those numbers are:



Curve



Erich Weiss	2017 2017 2017 2018 2018 2018 2019 2019 2021 2021 2021 2021

### - 11 -

Bronson Arroyo	
Shaun Skrehot	
Larry Wimberly	
Joe Caruso	
Rav Navarrete	
Rajai Davis	
Brandon Knight	
Vic Buttler	

#### - 12 -

Chris Wimmer	
Joe Beimel	
Tony Alvarez	
Ray Navarrete	
Michael Cockrell	
David Davidson	
Taber Lee	
Derek Hankins	
Anderson Machado	
Brock Holt	
Austin McClune (Coach)	
Adrian Sampson	
Clint Barme's	2012
Michael Ryan (Manager)	
Josh Bissonette	

## - 13 -

Javson Bass	
Jayson Bass Neal McDade	
Donaldo Mendez	
Craig Stansberry	
Javier Guzman	
Luis Cruz	
Jim Negrych	
Pedro Alvarez	
Matt Hague	
Jeremy Farrell	
Jeremy Farrell Tyler Waldron Greg Picart	
Greg Picart	
Gerrit Lole	/////
Carlos Garcia (Manager)	
Stetson Allie	
Elvis Escobar	
Alfredo Reves	2018-19
Stephen Alemais	
Adrian Valerio	
Darnell Sweeney	
Oneil Cruz	2019-21

#### - 14 -

- 14 -	
Paul Ah Yat	1999
Danny Carrasco	2000
Lee Evans	2001
Clint Chrysler	2002
Jose Castilo	2003
Ryan Doumit	2004
Scott Neuberger	2005
Adam Boeve	2005
Travis Chapman	2006
Neil Walker	2006
Kip Bouknight	2007
Derek Hankins	2007
Anthony Webster	2008
Jason Delanev	2009
Jordy Mercer Jeremy Farrell	2010
Jeremy Farrell	2012
Carlos Paulino	2013
Joely Rodriguez	2014
Keoń Broxtón Tom Prince (Manager)	2015
Tom Prince (Manager)	2015
Edwin Espinal	2016-17
Edwin EspinalJonathan Schwind	2017
Ke'Bryan Hayes	2018
Bralin Jacksón	
Jason Delay	2019
Jonah Daviś	2021
Matt Fraizer	2021
15	
- 15 -	

	15
Ken Giard	
Bruce Tanner (Pitching Coach	)

Alex Pena	2000
Carlos Rivera	
Brian O'Connor	
Rick Palma	
Jeremy Harts	
Octavio Martinez	2004
Demula Canaban	
Romulo Sanchez	
Jimmy Barthmeier	
Steve Lerud	
James Skelton	2010
Bryan Morris	2010
Anthony Claggett	2011
Anthony Claggett Ryan Beckman	2011
Ryall Deckillall	
Jose Contreras	
Charlie Morton	
Alen Hanson	2013
Carlos Paulino	2014
Chad Kuhl	
Austin Meadows	
Travis MacGregor	
1/	
- 16 -	

(Retired - 2000)

Adam Hyzdu .....

#### - 17 -

	1000
Kane Davis	
Brad Guy	
Brad Guy Brett Roneberg	2003
Chris Snusz	
Rudy Pena	
Paul Maholm	
Jason Roach	2005
Brett Roneberg	
David Davidson	2008
Jamie Romak	
Tyler Herron	
Eric Krebs	2009
Kris Watts	2010-11
Matt Curry	2012-14
Ali Solis	
Chase d'Arnaud	2013
Neil Walker	2013
Orlando Castro	2014
Orlando Castro Stan Kyles (Pitching Coach)	2014
Barrett Barnes	2015-16
Austin Coley	2017
Yeudy Garica	
Shea Murray	2021
Shea Martay	

### - 18 -

Mike Asche Carlos Alvarado	2000
Carlos Alvarado	2000
	0000
Sean Burnett	2003
Gary Thomas	2004
Brant Ust	2006
Justin Vaclavik	2007
Brian Finegan	2008
Brad Lincoln	2009
Miles Durham	
Aaron Thompson	2011
Anthony Norman	2012
Jeff Karstens	2012
Jeff Inman	2012
Justin Howard20	
Zack Dodson20	
Jose Osuna	
Elias Diaz	2016
Tate Scioneaux	017-19
Sean Brady	2019
Sean Brady Gary Green (Bench Coach)	2021

#### - 19 -

Alexander Hernandez	1999
Alexander Hernandez Dan Meier	2002
Chad Lytle	2002
lose Bautista	2005
Jose Bautista Ray Searage (Pitching Coach)	2005
Ray Sadler	2000
Jason Bowers	2007 00
Victor Alvarez	2007-08
Yoslan Herrera	
loromy Parthmaian	
Jeremy Barthmaier	
Bryan Marris	
Kris Johnson	
Miles Durham	
Erik Turgeon	
Jhonathan Ramos	
Junior Sosa	
Angel Sanchez	
Brett McKinney	
Frank Duncan	
Kevin Newman	
Kevin Riggs (Hitting Coach)	
Jesus Liranzo	

#### - 22 -

- 22 -	
Armando Rios	
Jeff Andrews (Pitching Coach)	
Nyjer Morgan	
Mike Connolly	
Jonel Pacheco	
Angel Gonzalez	
Quincy Latimore	2011-12
Eliecer Navarro	
Stefan Welch	
Alen Hanson	
Tyler Glasnow	
Erich Weiss	
Justin Maffei	
Jake Brentz	

#### - 23 -

- 23 -	
Jeff Livesey (Hitting Coach)	
Jose Lopez	
Jose Lopez Kevin Nicholson	
Chris Snusz	2005
Craig Stansberry	2006
Brian Bixler	2006
Wardell Starling	2007
Brad Corley	2008
Milver Reyes	
Hector Gimenez	
Tom Boleska	
Greg Picart	
Greg Picart Jeff Johnson (Pitching Coach)	
Matt Benedict	
Collin Balester	
Harold Ramirez	
Chris Stewart	
Jordan Luplow	
Jordan Luplow Logan Hill	
Jonathan Schwind	
Jason Martin	
Elvis Escobar	
Robbie Glendinning	
Mason Martin	

#### - 24 -

Matt Pryant	1000
Matt Bryant Matt Duff	2000
Darren Burton	2000
Kevin Sefcik	
Marc Deschenes	
Mike Connolly	
Paul Chiaffredo	2005 05
Simon Pond	2005
Neil Walker	
Jonel Pacheco	
Pedo Alvarez	
Brandon Jones	
Alex Presley	
Andrew Lambo	
Brian Leach	
Kyle McPherson	
Járek Cunningham	
Willy Garcia	2014-15
Mel Rojas Jr	
Hunter Morris	
Jonathan Schwind	
Ryan Vogelsong	
Tanner Anderson	
Bryan Reynolds	
Jordan George	
Scooter Hightower	
Gift Ngoepe	
Elvis Escobar	
Joe Jacques Canaan Smith-Njigba	
Canaan Smith-Njigba	

#### - 25 -

	1000
Alonso Beltran	
Darren Burton	
Carlos Rivera	
Chan Perry	
Ray Sadler	
Justin Kaye	
Rich Thompson	
Dave Parrish	
Brian Peterson	
Miguel Perez	
Craig Hansen	
Eric Frver	
Eric Fryer Andrew Lambo	
Oscar Teheda	
Kyle Cofield	
Gregory Polanco	
Jerek Cunningham	

Sebastian Valle	
Josh Smith	
Nick Kingham	
Michael Suchy	
Will Craig Jon Nunnally (Hitting Coach) Jeff Passantino	
Jon Nunnally (Hitting Coach)	
Jeff Passantino	

#### - 26 -

Sam McConnell	
J.J. Davis	
Ronny Paulino	
Josh Sharpless	
Josh Sharpless Ray Searage (Pitching Coach)	
Dewon Brazelton	2007
Randy Ruiz	
Jason Delaney	
Jose Tabata	2008
Jose Tabata Ryan Long (Hitting Coach)	2009-10 2013-14
Tony Sanchez	2011-12
Josh Smith	2015
Brett McKinney	
Pedro Vasquez	
James Marvel	2018
Cristofer Melendez	

#### - 27 -

- 21 -	
David Daniels	
Humberto Cota	
Tony Derosso	
B.J. Barnes	
Scott Sheldon	
Ben Shaffar	
David Lundquist	
Javier Guzman	2004
Hansel Izquierdo	2005
Matt Lorenzo	2005
Adam Boeve	2006-07
Vaclan Harrara	2000
Dean Treanor (Pitching Coach) Michael Ryan (Coach)	2000
Michael Pyan (Coach)	2007
Zack Thornton	2012
Zack Dodson	
Jeff Inman	
Wandy Rodriguez	
Tyler Waldron	
Kawika Emsley-Pai Jason Creasy	2015 14
Dable Davies	2013-10
Pablo Reyes	
Joe Musgrove	
Eduardo Vera	
Beau Sulser David Newhan (Hitting Coach)	
David Newhan (Hitting Coach)	
22	

#### - 28 -

- 28 -	
Reed Secrist	
John Grabow	
Josh Bonifay	
Chris Hernandez	2006-08
Jeff Sues	
Brad Corley	
Sean Smith	2009
Miles Durham	
Travis Scott	2011
Vic Black	2012
Miguel Perez	
Miles Durham (Coach)	2016
Stetson Allie	2015
Jared Lakind	
Alex McRae	
Jake Brentz	
Dario Agrazal	2010
Adrian Valerio	
Nicholas Economos	

#### - 29 -

Tracy Sanders	
John Pachot	
Clint Chrysler Tony Beasley (Manager)	
Tony Beasley (Manager)	2004-05
Chad Blackwell	
Jason Roach	
Kip Wells	
Sean Casey	
Brad Corley	
Brad Corley Tim Leiper (Manager)	
Randy Newsom	
Ray Chang	
Tyler Cox	
Joe Beimel	
Brandon Cumpton	2012
Oscar Tejeda	
Tim Alderson	
Jeff Karstens	
Elias Diaz	
Tom Harlan	
Buddy Borden	
Kevin Kramer	

Curve

Geoff Hartlieb Francisco Cervelli James Marvel John O'Reilly Miguel Perez (Manager)	
- 30 -	2001

J.R. House	2001
Jason Brown	
Chris Heintz	
Brady Borner	
Brian Rogers	
Ryan Doumit	2006
Milver Reves	
Matt Capps	
Evan Meek	2008
Prion Holliday	2000
Brian Holliday Kyle McPherson Dustin Molleken	
Kyle McPherson	
Dustin Molleken	2009-10
Yunesky Sanchez	2011
Diego Moreno	2011
Chris Leroux	2011
Phil Irwin	2012
Zachary Foster	2012
Jameson Taillon	2012
Alex Dickerson	2012
Nathan Baker	
Jhondaniel Medina	2015-16
Jared Lakind	
Matt Eckelman	2018
Joel Cesar	2019
Shea Murray Noe Toribio	2019
Noe Toribio.	2021
- 31 -	
Craig Wilson	1999
Brian O'Connor	2000
Shawn Camp	
Ben Shafar	2002-03
Chris Shelton Brandon Agamennone	2003
Brandon Agamennone	2004
Zach Duke2	004, 2010
Yurendell De Caster	2005
Chris Truby Carlos Maldonado	2007
Carlos Maldonado	2007
Ronald Belisario	2007-08
Jose Tabata	

 Ronald Belisario.
 2007-08

 Jose Tabata
 2009

 Jeff Locke.
 2010-11

 Brett Sinkbell
 2011

 Ryan Long (Hitting Coach).
 2012

 Luis Sanz
 2013

 John Holdzkom
 2014

 Clario Perez
 2015

 Jerrick Suiter
 2017

 Nick Burdi
 2018

 Omar Cruz
 2021

Derek Antelo...... 2008

Shawn Nottingham	
Shawn Nottingham Phillip Dumatrait	
Tim Álderson	
Miguel Perez	
Kyle Kaminska	
Duke Welker	
Brandon Cumpton	
Quinton Miller	2013-14
Jacob Stallings	
Brandon Waddell	
Dario Agrazal	
Tyler Gaffney	
Angel Germán	
Rodolfo Castro	
Chase Murray	
Diego Castilló	

#### - 34 -

Brian O'Connor	
Mike Ayers	
Kevin Haverbusch	
Paul Weichard	
Rick Palma	
Jeff Bennett	2003
Ray Sadler	2003
Ian Snell	
Ben Shaffar	
Russ Johnson	
Todd Redmond	
Michael Nannini	
Rav Chang	
Corey Hamman	
Ramon Aguero	
Michael Dubee	2010-11
Mike Cola	
Jeff Inman Nick Kingham	
Nick Kingham	2013, 2018
J.T. Brubaker	
Montana DuRapau	
Scooter Hightower	
Vicențe Campos	
Cam Vieaux.	
Will Gardner	

#### - 35 -

Scott Lovekamp (Pitching Coach) Keith Williams	
J.R. House	
Anastacio Martinez	
Frank Brooks	
Tomas De La Rosa	
Jason Alcala	
Jorge Cortes	
Wardell Starling	
Chris Rojas	
Kevin Róberts	
Ramon Aguero	
Phil Irwin	
Jose Hernandez	
Tim Alderson	
Ethan Hollingsworth	
Yao-Hsun Yang	
Brandon Mann	

## **CURVE AROUND THE GLOBE**

### ALL-TIME CURVE PLAYERS BY BIRTH STATE

California Texas Florida Pennsylvania New York Ohio Illinois Washington Georgia, New Jersey	
Georgia, New Jersey Tennessee	

Alabama, Indiana, Michigan	9
Massachusetts, North Carolina	9
Missouri, Oklahoma, Virginia	8
Colorado, Kentucky, Louisiana	7
Mississippi, Wisconsin, Kansas	6
Arizona, Connecticut	5
Iowa, Maryland	4
Hawaii, Nevada	3
South Carolina, Utah	3
West Virginia	3

Rhode Island, D.C2
Delaware, Arkansas2
Alaska, Idaho1
Minnesota, Nebraska1
New Hampshire, New Mexico
Oregon, South Dakota, Vermont 1
Maine, Montana0
North Dakota, Wyoming0

#### ALL-TIME CURVE PLAYERS BY BIRTH COUNTRY

United States494	Australia7	Belgium1
Dominican Republic70	Cuba5	Saudi Arabia1
Venezuela	Colombia 5	Honduras1
Mexico	Panama4	South Africa1
		Lithuania1
Canada8	Curacao2	South Korea1

Josh Bell	
John Kuchno	
Miguel Rosario Mitch Keller	
Arden Pabst	2018
Jake Brentz	
Blake Cederlind	
Diego Castillo John O'Reilly	

#### - 36 -

Wilson Guzman	
Brian Looney	2002
Mike Gonzalez	2002
Todd Ozias	
Josh Shortslef	2006
John Van Benschoten	2006
John Van Benschoten Ray Searage (Pitching Coach)	2006
lose Depieque	2000
Jose Paniagua	
David Davidson	
Scott Nestor	
Anthony Norman	
Matt McSwain	2011-12
Christian Marrero	2012
Juan Cruz	
Nathan Baker	
Nick Kingham	
Jhonathan Ramos	
Angel Sanchez	
Adam Miller	2015
Tyler Eppler	2015-16
Montana DuRapau Brandon Cumpton	
Brandon Cumpton	
Logan Sendelbach	2018
Logan Sendelbach Cam Vieaux	2019
Domingo Robles	2017
Arden Pabst	

#### - 37 -

- 37 -	
Lee Evans	
Matt Montgomery	
Matt Montgomery Mike Johnston	
Brvan Bullington	
Tom Gorzelaňny	
Jorge Vasquez	
Tom Gorzelanny Jorge Vasquez Yoslan Herrera	
Jett Sues	
Corey Hamman Anthony Claggett Jared Hughes Anthony Norman	
Anthony Claggett	
Jared Hughes	2011, 2013
Anthony Norman	
Charlie Cutler	
Tom Harlan	
Chris Stewart	
Jose Osuna	
Kevin Kramer Stephen Morales (Coach)	
Stephen Morales (Coach)	
Sean Brady	
Cody Ponce	
Tom Koehler	
Deon Stafford	
Nathan Kirby Ethan Paul	
Ethan Paul	

#### - 38 -

50	
Tony Pavlovich	
Joe Caruso	
Eddie Candelario	
Matt Bimeal	2004
Shane Youman	2005
Josh Sharpless	
Alex Fernandez	2000
Dan Reichert	2007
Dan Reichert Brad Holman (Pitching Coach)	2000
Tony Watson	2009_10
Tony Watson Ramon Cabrera	2012 2016
lacob Stallings	2012, 2014
Jacob Stallings	2012
Casey Salder Stan Kyles (Pitching Coach) Yhonathan Barrios	2013
Vhopathan Parries	2014
Montana DuBanau	2015
Montana DuRapau	2013
Edgar Santana	2017
Yeudy Garcia	2010
John Bormann	
Enny Romero Dario_Agrazal	2010 10
Dario Agrazal	2018-19
Luis Escobar	
Joel Cesar	
Max Kranick	
Jason Delay	
Dylan Busby	
Joe Jimenez	
20	

#### - 39 -

57	
Jim Baron 1	999
Steve Sparks	2000

Chris Lemonis Brad King John Wenner (Hitting Coach) Bobby Bradley Matt Capps Greg Martin Jonathan Albaladejo	
Peter Bergeron Michael Crotta	2007 2009-10
Steve Pearce	
Corey Hamman Moises Robles	
Diego Moreno Aaron Pribanic	
Aaron Pribanic Shairon Martis	
Evan Chambers	
David Bromberg	
Stetson Allie	
Sean Keselica	
Austin Coley	
Chris Sharpe Blake Cederlind	
Blake Cederlind Cody Ponce	
Claudio Finol Jack Suwinski	
Jdck Suwiiiski	

#### - 41 -

Aaron France	
John Grabow	
Mike Moriarty	
Ray Sadler	
Milver Reyes	
Ryan Doumit	
Christian Castorri	
Daniel Moskos	
Noah Krol	
Kris Harvey	
Jason Townsend	
Emmanuel De Leon	
Kevin Riggs (Hitting Coach)	2015-16
Bryan Hickerson (Pitching Coach)	
Jared Oliva	

#### - 43 -

- 43 -	
Marty Brown (Manager) Justin Reid	
Justin Reid	
Tom Fordham	
Jeff Miller	
Carlos Maldonado	
Romulo Sanchez	
Derrik Moeves	
Omar Falcon	
Brandon Williams	
Kris Watts	
Blair Johnson	
Chris Duffy Jamie Romak	2000
Gorkys Hernandez	2007
Mike Colla	2010-11
Nathan Baker	
Jason Grilli	
Pat Ludwig	
Jeff Inman	
Cody Dickson	
Sam Street	
Stephen Alemais Cam Vieaux	
Cam Vieaux	
Sean Keselica	
Ryan Valdes	
Cody Bolton	
Brad Case	

#### - 44 -

<b>D</b>	1000
Ron Wright	
Derrick Lankford	
Ryan Vogelsong	
Shawn Camp	
Brad Guy	2003
Elio Serrano	2004
Matt Peterson	2005-07
Kyle Bloom	
Justin Wilson	2010
Aaron Poreda	
Stefan Welch	
Jameson Taillon	
Dan Cevette	
Taylor Hearn	
Blake Weiman	
Jerrick Suiter	
Oneil Cruz	
Osvaldo Bido	

### - 45 -

Eddy Furniss	)0
Jim Dougherty	Ĵ2

Curve

2002

Nick Gravelle	
Brad Guy Kris Benson	
John Van Benschoten	
Tom Evans	
Yurendell De Caster	
Paul Stewart	
Tim Leiper (Manager)	
Luis Munoz	
Joshua Hill	
Jared Hughes	
Ronald Uviedo	
Kyle McPherson	
Gérrit Cole	
Stolmy Pimentel	
Johnny Hellweg	
Cody Bolton	

#### - 46 -

Enrique Burgos	
Enrique Burgos Dale Sveum (Manager)	2001-2003
John Wehner	
Tom Evans	
Rafael Alvarez	
Pat Bresnahan	
Olio Astacio	
Olio Astacio Ray Searage (Pitching Coach)	
Milver Reves	
Milver Reyes Eddie Prasch	
Jared Hughes	
Rudy Owens	
Miké Loree	
Miké Loree Mike Crotta	
Jhonathan Ramos	
Andrew Lambo	
Kenn Kasparek	
Kenn Kasparek Tom Prince (Manager)	
Kevin Krause	
Nick Mears	
Nick Mears Steven Jennings	
5	

an Dumaida

#### - 47 -

Aaron Burnside	
Landon Jacobsen	
Ron Chiavacci	
Tim Leiper (Manager)	
Brian Rogers	
Jared Hughes	
Lincoln Holdzkom	
Michael Dubee	
Tom Filer (Pitching Coach)	
Wally Whitehurst (Pitching Coach)	
Rvan Beckman	
Josh Bell	
Jin-De Jhang	
Oddy Nunez	

#### - 48 -

Chris Spurling	
Blake Stein	
Patrick O'Brien	
Brad Eldred	
Romulo Sanchez	
Blaine Neal	
Jason Roach	
Juan Mateo	
Jena Machi	
Rudy Owens	
Jason Townsend	
Logan Kensing	
Tyler Waldron	
Francisco Liriano	
Miguel Perez (Coach)	
Clay Holmes	
Grant Koch	

•	4	9	-	

Joan Montero	
Collin Balester	
Charlie Morton	
Steven Brault	
Dovvdas Neverauskas	
Tomas Morales	2016-17
Christian Kelley	
Sean Brady	2019
Robbie Glendinning	
Yerry De Los Santos	
) == === ==	

#### - 50 -

A.J. Morris	2014
Charlie Morton	2014
Tyler Sample	2014
Justin Mecage (Ptitching Coach)	2015
David Whitehead	2016
Luis Heredia	
Jameson Taillon	
Bret Helton	
Roansy Contreras	

#### - 51 -

Justin Meccage (Pitching Coach) ...... 2016

#### - 52 -

.....

Jason Townsend	
Matt Nevarez	
Tyler Sample	
Clav Holmes	
fyler Sample Clay Holmes John Kuchno	
Joel Hanrahan (Pitching Coach)	2019

#### **- 53 -**

Stan Kyles (Pitching Coach)	
James McDonald	2013
Keon Broxton	2014
Jeremy Bleich	2015
Rob Scahill	2015
Robert Stock	2015
Alex McRae	2016
Greg Picart (Coach)	2017
Logan Hill	2018
Arden Pabst	
Hunter Stratton	2021

#### - 54 -

Duke Welker	
Donnie Veal	
Hunter Strickland	
Stolmy Pimentel	

#### - 55 -

Blake Stein	
Matt Winters (Hittign Coach)	2005
Nerio Rodriguez	
Shane Youman	
Nerio Rodriguez	2007
Aiav Soler	
Ajay Soler Josh Shortslef	

#### - 56 -

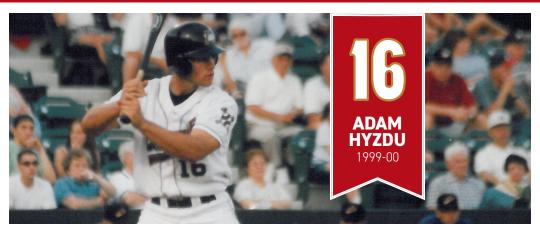
Andrew Lorraine	2004
Mike Crudale	2004
David Lundquist	2004
Franklin Perez	2006
Josh Shortslef	2007
Luis Munoz	2008

### **TRIPLE PLAY BASEBALL**

On May 27, 2010 in Akron, the Altoona Curve turned the second-ever triple play in franchise history. Previously, the lone triple play in team history occurred on May 2, 2001. In 2010, Chase d'Arnaud caught a line drive off the bat of John Drennen, stepped on second and threw to first to get an innings worth of work complete in a matter of moments. The first triple play came against Harrisburg, a 2-6-4 groundout, J.R. House to Shaun Skrehot to Chris Peterson.

## ADAM HYZDU





It didn't take long for the city of Altoona to show the critics who said the area was too small to support a professional baseball team that it has as knowledgeable and caring fans as anywhere minor league baseball is played. It didn't take Adam Hyzdu long to discover that fact either.

When the minor league veteran signed as a free agent with the Pirates shortly after being released by the Red Sox organization early in the 1999 season, Curve fans were just getting used to their new team and its beautiful new ballpark. Few probably even knew the names of the players they were cheering for. But soon, everyone knew about Hyzdu.

He was the club's Most Valuable Player during the inaugural 1999 season, batting .316 with 24 home runs and 78 RBI in just 91 games, before earning a late-season promotion to Triple-A. Most people thought they had seen the last of Hyzdu in a Curve uniform.

However, after a less-than-intent look from the Pirates in major league spring training, and much to the surprise of the fans of Altoona, Hyzdu returned to the Curve for the 2000 season. Although perhaps initially upset about returning to the Double-A level for the fifth time in his career, Hyzdu tore up Eastern League pitching and in return won the hearts of Curve fans. In 142 games for the 2000 Curve, he batted .290 with team records for home runs (31) and RBI (106) and earned the Eastern League's Most Valuable Player Award. By the middle of the season, the entire city of Altoona was campaigning for Hyzdu's promotion to the major leagues.

And just when it appeared as though Adam Hyzdu's 11th season as a professional baseball player would end without a major league at-bat, he had the week of his life. On September 4th, following a season-ending loss to Akron, his number 16 jersey was retired by the Curve—an honor not normally bestowed upon a minor league baseball player. Then, just four days later, Hyzdu received the call he had been waiting for—he was heading to the major leagues with the Pittsburgh Pirates! He singled in his first major league at-bat on September 8th and 12 days later hit his first major league home run against the Philadelphia Phillies at Veterans Stadium.

After returning to the minor leagues to open 2001, he was recalled by the Pirates in May and spent the majority of the season with the major league club. On July 4th that season, in his hometown of Cincinnati, Hyzdu hit two homers against the Reds, bringing his baseball playing career full circle from the days when he was belting home runs at Moeller High School.

After spending parts of the 2002 and 2003 seasons with Pittsburgh, Hyzdu left the Pirates' organization to join the Boston Red Sox system in 2004. After hitting .301 with 29 homers and 79 RBI for Triple-A Pawtucket, Adam was rewarded with a September call-up to the playoff-bound Boston Red Sox and had a chance to remain with the club as the Sox did the unthinkable and won the franchise's first World Series title since 1918.

In 2005, despite spending most of the season in the minor leagues with both the Padres and Red Sox organizations, Hyzdu appeared in 29 big league games between San Diego and Boston, marking the sixth season in which he had seen action in the major leagues. 2005 also brought a milestone in Adam's career as he appeared in a major league postseason game for the first time.

The 2006 season saw Hyzdu appear for his fourth major league team as he played in two games for the Texas Rangers after signing with the club as a minor league free agent in November 2005. Hyzdu spent the 2007 season in Japan before announcing his retirement at the end of the year, capping off an 18-year playing career.

HYZDU	ALTOONA	STATS
VD OI	110	

YR	CLUB	AVG	G	AB	R	н	2B	3B	HR	RBI	BB	S0	SB	CS	E
99	Altoona (AA)	.316	91	345	64	109	26	2	24	78	40	62	8	4	11
00	Altoona (AA)	.290	142	514	96	149	39	2	31	106	94	102	3	7	1

### THE LEGEND OF HYZDU

Adam Hyzdu's two-year stint in Altoona left quite a dent on the record books as he still holds the franchise's single-season marks in six different offensive categories:

Home Runs31	Runs96
RBI106	Extra-Base Hits72
Games played142	Slugging %612



HISTORY\RECORDS

## **POSTSEASON HISTORY**

			2003		
2003 SOUTH	ERN DIVISION	SERIES - Akron Ae	ros def. Altoona Cu	rve, 3 games to 1	
DATE September 3 September 4 September 5 September 6	SITE Akron Akron ALTOONA ALTOONA	RESULTWINNERL, 2-8Paul RigW, 4-3Mike JohL, 6-11Jose VarL, 0-8Kyle EvaAkron wins	don Landon Ja Inston Kazuhito T Igas John Van Ins Ian Oquen Best-of-Five Series, 3-1	adano Todo Benschoten Non	e 6,773 d Ozias 8,026 e 7,097
			2004		
2 <mark>004</mark> SOUTH	ERN DIVISION	SERIES - Altoona C	urve def. Erie Sea	Nolves, 3 games	to O
<b>DATE</b> September 9 September 10 September 11	<b>SITE</b> ALTOONA ALTOONA Erie	RESULTWINNERW, 14-2Zach DuW, 8-3Tom GorW, 14-4Bobby BAltoona win	ke Kyle Sleet zelanny Matt Rone	y Non en Non	e 4,869 e 5,221
2 <b>004 EL CHA</b>	MPIONSHIP SI	RIES - New Hamps	shire Fisher Cats d	ef. Altoona Curve	, 3 games to O
DATE September 14 September 15 September 18		shire wins Best-of-Five S	League Blake Stei ker Tom Gorze o Rosario Ian Snell Series, 3-0, to win Easter	elanny Jore Bra n League Championsh	dan DeJong 4,438 dan DeJong 4,093 ndon League 3,394 ip
	OSTSEASON BA	ATTING STATS 2B 3B HR RBI BB SC		STSEASON PITC	
Player Jorge Cortes Chris Duffy Brad Eldred Tom Evans Nate McLouth Mike Moriarty Kevin Nicholson Ronny Paulino Ray Sadler Shaun Skrehot Total	Avg         G         AB         H         H           318         6         22         2         7           407         6         27         8         11           231         6         26         5         6           435         6         23         2         10           320         6         25         5         8           250         6         24         5         6           000         1         0         0         348         6         23         6         8           273         6         22         2         6         8         22         6         8           381         6         23         2         16         8         327         22         6         8           327         214         44         7         14         47         7	$\begin{array}{cccccccccccccccccccccccccccccccccccc$	Bobby Bradley       1-0         Bryan Bullington       0-0         Eddi Candelario       0-0         Zach Duke       1-0         Tom Gorzelanny       1-1         Neal McDade       0-0         Jeff Miller       0-0         Ian Snell       0-1         Blake Stein       0-1         Shane Youman       0-0         Totals       3-3	ERA         G         GS SV         IP           5.40         1         1         0         5.0           7.20         1         1         0         5.0           9.00         1         0         0         1.0           2.25         2         2         0         1.2.1           1.00         2         2         0         0         9.0           9.00         1         0         0         1.0         9.0           9.00         1         0         0         1.0         1.0           9.00         1         0         0         1.0         1.0           0.00         1         0         0         1.2         1.0           0.00         1         0         0         1.2         1.2           0.00         1         0         0         1.2         1.2           0.00         1         0         0         1.2         1.2           0.00         1         0         0         1.0         3.40	$\begin{array}{cccccccccccccccccccccccccccccccccccc$
2005 SOUTH	FRN DIVISION	SERIES - Akron Ae	2005 ros def. Altoona Cu	rve. 3 games to 2	)
GAME 1 - Sept. 7 at		7-11 GAME 2 - Sept. 8			
ALT         3 0 0 0 0 0           AKR         5 1 1 0 1 1           WP: Jeremy Bower           HR: ALT - Stansberr           ATTENDANCE: 4,72           NOTES: ALT SP Edd	4 0 0 7 11 0 0 2 x 11 15 0 s <b>LP:</b> Eddi Candelario S y, Clark; AKR - Larkin, 0	ALT 00000 AKR 00030 SV: WP: Chris Coopr choa SV: Edward Muj HR: ALT - Boeve ight ATTENDANCE: 4 3-R NOTES: ALT tied by Adam Boeve, HR by Carlos Ma	3 1 0 0 4 10 1 0 3 0 x 6 11 2 er LP: Brady Borner ca , Maldonado	AKR 0 0 0 0 0 ALT 0 2 0 1 0 WP: Tom Gorzeli HR: ALT - Boeve, ATTENDANCE: 4 NOTES: ALT took in 2ndJosh Bon Gorzelanny threw Curve playoff hist	0 0 0 0 0 0 4 0 0 0 0 x 3 7 0 anny <b>LP</b> : Rafael Perez <b>SV</b> : Bonifay
GAME 4 - Sept. 10 \		6-3 GAME 5 - Sept.	1 at Akron L, 4	-6	
ATTENDANCE: 4,25 NOTES: ALT Carlos Guzman RBI 1B in 2 RBI 1B, Josh Bonifa closed within one ir	20 x 6 12 0 do LP: Jake Dittler KKR - Mulhern, Larkin 5 Maldonado RBI GO, Ja 2ndALT Craig Stansbe ny RBI 1B in 5thAKR ny Th with solo HRs by arkinALT Bonifay 2-R	SV: Edward Muj HR: ALT - Boeve ATTENDANCE: 3 NOTES: ALT Ada erry Boeve 2-R HR in tied score in 4th Ryan ALT took 4-3 leac HR AKR tied score ir	1 1 1 x 6 15 2 / LP: Justin Kaye ca 2	Tom Gorzelanny strikeout reco	y set the Curve's single-game ord with 13 in Game 3 of the 15 Division Series
	OSTSEASON BA			STSEASON PITCI	
Adam Boeve Josh Bonifay Howie Clark Jorge Cortes Tom Evans	AVG         G         AB         R         H           .368         5         19         5         7           .350         5         20         3         7           .211         5         19         2         4           .211         5         19         0         4           .385         5         13         5         5           .316         5         19         3         6           .263         5         19         2         5           .200         5         20         4         4           .318         5         19         2         5           .200         5         20         4         4           .318         5         170         24         49	$\begin{array}{cccccccccccccccccccccccccccccccccccc$	Player         W-L           Brady Borner         0-1           Eddi Candelario         0-1           Matt Capps         0-0           Tom Gorzelanny         1-0           James Johnson         0-0           Justin Kaye         0-1           Matt Petrson         0-0           Jason Roach         0-0           Ben Shaffar         0-0           Shane Youman         0-0           Totals         3-2	ERA         G         GS SV         IP           6.75         3         0         0         4.0           16.62         1         1         0         4.1           0.00         2         0         1         2.0           0.00         1         1         0         9.0           4.26         1         1         0         6.1           18.00         1         0         0         1.0           9.00         2         0         0         2.0           4.76         1         1         0         5.2           3.38         2         0         0         2.2           0.00         1         0         0         1.0           6.75         1         1         0         5.2           3.38         2         0         0         1.0           6.75         1         1         0.4         1.0           5.36         5         5         1         42	H         R         ER         HR         BB 50           5         3         3         0         0         5           12         8         2         1         3           1         1         0         0         1         1           4         0         0         0         13         13           5         3         3         2         0         2         2           3         2         2         0         2         2         3         2         1         3           6         3         3         0         1         3         3         0         1         3           5         1         1         0         1         1         3         3         0         1         3           5         1         1         0         1

100



**HISTORY**\RECORDS

#### 2006 2006 SOUTHERN DIVISION SERIES - Akron Aeros def. Altoona Curve, 3 games to 2 GAME 2 - Sept. 7 at Akron L, 0-12 GAME 3 - Sept. 8 vs. Akron W, 4-1 GAME 1 - Sept. 6 at Akror L. 10-12 ALT 000 000 000 0 9 AKR 000 001 000 1 8 0 ALT 010 002 007 10141 AKR 1101 000 000 12111 ΔΙΤ 02000101x 48 1 AKR 01125300x 12144 WP: Landon Jacobsen LP: Sean Smith WP: Aaron Laffey LP: Josh Shortslef SV: --WP: Adam Miller LP: Jason Roach HR: AKR - J. Sandberg, Barton SV: Brandon Knight SV: Jim Ed Warden ATTENDANCE: 7,688 HR: ALT - Sadler, Roneberg HR: AKR - Ochoa, Mulhern NOTES: AKR 11 runs in 1st inning...ALT SP ATTENDANCE: 4,508 ATTENDANCE: 7.800 Josh Shortslef 0.2 IP, 7 H, 8 ER...AKR SP NOTES: Ray Salder 2-R HR in 2nd...Brett Rone-NOTES: ALT Neil Walker 2-5, 2B, 3B, 3 RBI Aaron Laffey 6.0 IP, 6 H, 0 R, 0 BB, 9 SO berg solo HR in 6th...Landon Jacobsen 6 IP. 1 R GAME 4 - Sept. 9 vs. Akron L, 2-5 W, 3-1 GAME 5 - Sept. 10 at Akron AKR 000 000 100 1 5 2 AIT 000 011 000 2 10 0 200 001 00x AKR 100 300 10x 5 6 0 AIT 3 5 0 WP: Wardell Starling LP: Jensen Lewis SV: Blaine Neal WP: Tony Sipp LP: Nerio Rodriguez SV: Jim Ed Warden HR HR: ALT - Sadler; AKR - Snyder ATTENDANCE: 3.472 ATTENDANCE: 6,206 NOTES: ALT SP Wardell Starling 6.1 IP, 3 H, 1 R...ALT Simon Pond 1-3, BB, 2 RBI NOTES: AKR Brad Snyder 3-R HR in 4th 2006 POSTSEASON BATTING STATS 2006 POSTSEASON PITCHING STATS Player AVG G AB R Н 2B 3B HR RBI BB W-L ERA G GS SV IP н R ER HR BB SO S0 Player Brian Bixler 5 20 5 3 Õ 0 7 Mike Connolly 0-0 3 ō .250 3 2 13.50 1 0 0 2.0 4 3 1 0 2 Brandon Chaves 133 5 15 2 1 0 0 0 3 5 David Davidson 0-0 2.45 2 0 Ο 3.2 1 1 1 0 3 4 Javier Guzman .476 5 21 0 10 2 1 0 2 Chris Hernandez 0-0 10.80 2 0 0 3.1 3 4 4 1 2 2 ī ō Ó Ō ō 2 Ō 2 Ó Ó Ó 2 3 Taber I ee 000 1 ۵ Ω n Ω Brandon Knight 0-0 0.00 1 2.0 2 2 0 2 Brent Lillibridge .000 2 2 0 0 0 0 0 0 1 Blaine Neal 0-0 0.00 0 1 3.2 0 0 0 1 Octavio Martinez .250 2 4 0 1 0 0 0 0 0 2 Matt Peterson 0-0 5.40 1 0 0 1.2 5 5 1 0 0 1 5 22 3 4 Ō Ō Ō 4 10.80 5 Ã ŝ Ō A. McCutchen 182 1 1 Jason Roach 0-1 1 1 Ω 31 4 n 2 4 0-1 Simon Pond .200 5 20 1 0 0 4 5 Nerio Rodriguez 7.20 1 1 Ο 5.0 4 4 4 1 n 3 1 2 Pedro Powell .250 4 4 0 0 0 0 Josh Shortslef 0-1 108.0 1 1 Ó 0.2 7 8 8 1 1 1 Milver Reyes 154 5 13 Ω 2 1 Ω Ō 0 Ω 5 Wardell Starling 1-0 1.42 1 Ω 3 n 3 5 6.1 Brett Roneberg .389 5 7 2 0 1 4 3 4 J<u>orge Vasquez</u> 0.00 18 4 0-0 0 n Ω З 41 3 3 5 .267 4 15 4 0 2 0 16 23 Ray Sadler 5.79 5 44 31 27 Totals 2-3 5 2 42 5 Neil Walker 20 300 5 175 19 46 12 2 3 18 15 46 Totals .263 2010 2010 WESTERN DIVISION SERIES - Altoona Curve def. Harrisburg Senators, 3 games to 1 GAME 2 - Sept. 9 vs. Harrisburg GAME 3 - Sept. 10 at Harrisburg W, 7-2 GAME 1 - Sept. 8 vs. Harrisburg L. 5-10 W 6-4 HAR 050 000 050 10122 HAR 100 020 100 4 10 2 ΔΙΤ 003000220 7 12 0 672 2 6 ALT 300 000 002 572 ALT 01023000x HAR 000 000 002 1 WP: Tom Milone LP: Rudy Owens SV: --WP: Derek Hankins LP: Adrian Alaniz WP: Justin Wilson LP: Ryan Tatusko SV: --HR: ALT - Harrison SV: Daniel Moskos HR: ALT - Harrison, C. d'Arnaud; HAR - A. Fox ATTENDANCE: 3.099 HR: ATTENDANCE: 4 119 NOTES: ALT SP Justin Wilson 6.0 IP, 2 H, 0 NOTES: ALT Josh Harrison 2-R HR in 1st...HAR ATTENDANCE: 3.414 scored 5 runs in 2nd against ALT SP Rudy Owens NOTES: ALT Andrew Lambo 2-4, 2 2B, 3 RBI R, 7 SO...ALT Matt Hague 3-R go-ahead 2B in 3rd...ALT Chase d'Arnaud & Josh Harrison back-to-back solo HR in 7th GAME 4 - Sept. 11 at Harrisburg W, 10-5 ALT 034100110 10 5 570 HAR 020001020 WP: Tony Watson LP: Tanner Roark SV: Daniel Moskos HR: ALT - Durham, Mercer, Lambo, Gimenez, C. d'Arnaud; HAR - J. Solano, Marrero ATTENDANCE: 3.051 NOTES: ALT SP Tony Watson 6.2 IP, 4 H, 3

### EASTERN LEAGUE CHAMPIONSHIPS since 1999

Akron
Trenton
New Hampshire
Altoona
Binghamton1
Bowie
Harrisburg1

R, 2 ER...ALT Miles Durham 3-R HR in 2nd... ALT Jordy Mercer 2-R HR in 3rd...ALT Andrew Lambo 2-R HR in 3rd...Lambo 3-4, 2 R, HR, 3 RBI...Durham 2-4, R, HR, 3 RBI

New Britain*	
Norwich1	
Portland 1	
Reading*1	
Reading & New Britain were declared co-champions in 2001 due to a	

Since the Eastern League adopted its current postseason format in 1983, only four teams have swept their way through all six playoff games: the Albany-Colonie Yankees in 1991, the Trenton Thunder in 2013, the Altoona Curve in 2017 and the New Hampshire Fisher Cats in 2018. The Eastern League was known as the Double-A Northeast League for the 2021 season.



#### 2010 EL CHAMPIONSHIP SERIES - Altoona Curve def. Trenton Thunder, 3 games to 1

GAME 2 - Sept. 15 vs. Trenton

GAME	1 - Sep	ot. 14	vs. Tre	enton		L	, 2-3	(1
TRN	001	010	000	1	3	10	2	
ALT	101	000	000	0	2	7	0	
WP: A	ndrew	Brack	man L	P: Br	yan	Мо	rris	
SV:					-			

HR: ALT - C. d'Arnaud

ATTENDANCE: 5.501

NOTES: TRN SP Andy Pettitte (rehab) 5.0 IP, 6 H, 2 R, 2 ER. 1 BB. 4 SO...ALT Chase d'Arnaud lead-off HR in 1st... ALT SP Rudy Owens 5 IP, 2 R, 7 SO ... TRN Austin Romine go-ahead 1B in 10th...ALT Josh Harrison 2-5, RBI



Three-time American League All-Star Andy Pettitte started Game 1 of the 2010 ELCS for Trenton at Blair County Ballpark

#### 2010 DOCTCEACON DATTING CTATC

TRN	001	010	020	4	9	1	
ALT	104	$0\ 0\ 0$	0 1 x	6	5	1	
WP: J	eff Lock	ke LP:	Dellin B	etance	es		
SV: Da	niel M	oskos					
HR: Al	_T - Har	rrison,	Mercer	2; TRI	N	A. F	Romine,
Brewe							
	IDANCI						
			larrison				
	Mercer						
			1R in 3rd 7 IP, 2 R				
ALT SI	P Jeff L	.ocke 7		, 1 ER,		8B,	
ALT SI	P Jeff L 4 - Sep	.ocke 7 ot. 18	7 IP, 2 R	, 1 ER, on	2 E	8B,	8 SO
ALT SI GAME ALT	P Jeff L 4 - Sep 0 0 0	ocke 7 ot. 18 2 2 0	7 IP, 2 R at Trent	, 1 ER, on 5	2 E 10	8B, 0	8 SO
ALT SI GAME ALT TRN	P Jeff L 4 - Sep 0 0 0 0 0 1	ocke 7 ot. 18 2 2 0 0 0 0	7 IP, 2 R at Trent 0 1 0	, 1 ER, on 5 2	2 E 10 5	8B, 0 2	8 SO
ALT SI GAME ALT TRN WP: To	P Jeff L 4 - Sep 0 0 0 0 0 1	ocke 5 ot. 18 2 2 0 0 0 0 itson L	7 IP, 2 R at Trent 0 1 0 1 0 0	, 1 ER, on 5 2	2 E 10 5	8B, 0 2	8 SO
ALT SI GAME ALT TRN WP: To SV: Da	P Jeff L 4 - Sep 0 0 0 0 0 1 ony Wa	ocke 5 ot. 18 2 2 0 0 0 0 itson L oskos	7 IP, 2 R at Trent 0 1 0 1 0 0	, 1 ER, on 5 2	2 E 10 5	8B, 0 2	8 SO
ALT SI GAME ALT TRN WP: To SV: Da HR: TF	P Jeff L 4 - Sep 0 0 0 0 0 1 ony Wa aniel Me	ocke 5 2 2 0 0 0 0 itson L oskos blett	7 IP, 2 R at Trent 0 1 0 1 0 0 .P: Manr	, 1 ER, on 5 2	2 E 10 5	8B, 0 2	8 SO
ALT SI GAME ALT TRN WP: To SV: Da HR: TF ATTEN	P Jeff L 4 - Sep 0 0 0 0 0 1 ony Wa aniel Ma RN - Su IDANCI	Locke 5 2 2 0 0 0 0 itson L oskos blett E: 3,09	7 IP, 2 R at Trent 0 1 0 1 0 0 .P: Manr	, 1 ER, on 5 2 ny Ban	2 E 10 5 uel	0 2 os	8 SO W, 5-2

4th...ALT Matt Hague RBI 1B, Jim Negrych RBI 2B in 5th...ALT Chase d'Arnaud RBI 1B in 8th...ALT SP Tony Watson 6 IP, 5 H, 2 R, 2 BB, career-high 10 SO...ALT Jared Hughes 2 IP, 0 H, 0 R, 2 SO... ALT Daniel Moskos 1 IP, 0 H, 0 R, 1 BB, 2 SO

GAME	3 - Sep	ot. 17	at Tren	ton			W, 5-0				
ALT	010	030	100	5	8	1					
TRN	000	000	000	0	7	1					
WP: J	ustin W	lilson	LP: Ada	am War	ren						
SV: Da	aniel Mo	oskos									
HR: ALT - Lambo, Norman											
ATTEM	NDANCI	E: 3.35	1								

NOTES: ALT SP Justin Wilson 7 IP, 5 H, 0 R, 1 BB. 3 SO...ALT Andrew Lambo solo HR in 2nd... Josh Harrison 2-R 1B in 5th...Anthony Norman solo HR to lead off 7th...Rained out on 9/16



2010 DOCTCEACON DITCUINC CTATC

GAME 3 - Sept. 11 at Bowie

BOW 30012410x

HR: BOW - Latimore 2

ATTENDANCE: 2,781

020 000 100

000 000 000

WP: Chris Lee LP: Steven Brault SV: --

NOTES: ALT SP Steven Brault 4.2 IP, 9 H, 6 ER, 2 BB, SO...BOW Quincy Latimore 4-5, 3 R, 2

ALT

L. 3-11

3 9 1 11 14 2

0 3 0

3 5 0

1

15 24

0 Ω

42 28 24 6

2010 P	ZUTU PUSTSEASUN DATTING STATS											ZUTU PUSTSEASUN PITURING STATS												
Player	AVG	G	AB	R	н	2B	3B	HR	RBI	BB	S0	Player	W-L	ERA	G	GS	SV	IP	н	R	ER	HR	BB	SO
Yung Chi Chen	.400	3	5	2	2	0	0	0	0	1	1	Michael Colla	0-0	0.00	1	0	0	2.0	2	0	0	0	1	2
Chase d'Arnaud	.290	8	31	8	9	1	0	3	5	5	9	Michael Dubee	0-0	18.00	3	0	0	3.0	9	7	6	1	2	4
J. De Los Santos	.250	4	8	2	2	0	0	0	0	2	4	Derek Hankins	1-0	6.75	2	0	0	4.0	7	3	3	2	2	5
Miles Durham	.333	7	21	3	7	0	0	1	4	2	4	Craig Hansen	0-0	7.71	2	0	0	2.1	4	2	2	0	2	0
Hector Gimenez	.154	8	26	2	4	1	0	1	2	6	11	Jared Hughes	0-0	0.00	3	0	0	8.1	1	0	0	0	3	9
Matt Hague	.161	8	31	5	5	2	0	0	4	5	3	Jeff Locke	1-0	1.54	2	2	0	11.2	10	5	2	0	6	13
Josh Harrison	.297	8	37	6	11	2	0	3	7	1	3	Bryan Morris	0-1	3.00	2	0	0	3.0	4	1	1	0	1	5
Andrew Lambo	.281	8	32	6	9	2	0	2	7	3	7	Daniel Moskos	0-0	0.00	6	0	5	6.1	2	0	0	0	3	8
Jordy Mercer	.189	8	37	5	7	1	0	3	6	0	16	Rudy Owens	0-1	8.10	2	2	0	6.2	11	7	6	0	5	9
Jim Negrych	.348	6	23	3	8	2	0	0	3	2	5	Tony Watson	2-0	2.84	2	2	0	12.2	9	5	4	3	4	14
Anthony Norman	.286	5	14	4	4	0	0	1	3	3	6	Justin Wilson	2-0	0.00	2	2	0	13.0	7	0	0	0	6	10
Totals	.246	8	276	46	68	11	0	14	41	30	75	Totals	6-2	2.96	8	8	5	73.0	66	30	24	6	35	79

2015

#### 2015 WESTERN DIVISION SERIES - Bowie Baysox def. Altoona Curve, 3 games to 1

GAME 1 - Sept. 9 vs. Bowie W, 8-7 BOW 070 000 000 7 12 3 ALT 000140003 8 14 3 WP: Montana DuRapau LP: Andrew Triggs SV: --HR: ALT - Barnes, Meadows ATTENDANCE: 2,691 NOTES: ALT Barrett Barnes grand slam in 5th...ALT Austin Meadows tying 2-R HR in 9th...ALT Jacob Stallings walk-off single...ALT bullpen combined for 7.1 scoreless innings

GAME 2 - Sept. 10 vs. Bowie L	., 0-7										
BOW 100020013 7110											
ALT 00000000 081											
WP: Nick Additon LP: Tyler Eppler SV:											
HR: BOW - M. Yastrzemski											
ATTENDANCE: 2,359											
NOTES: BOW Corban Joseph 3-5, 2 R, RBI											
BOW SP Nick Additon 6 IP, 6 H, 0 R, 1 BB, 4 SO											
ALT SP Tyler Eppler 6 IP, 6 H, 3 ER, BB, 2 SO											
HR: BOW - M. Yastrzemski ATTENDANCE: 2,359 NOTES: BOW Corban Joseph 3-5, 2 R, RBI BOW SP Nick Additon 6 IP, 6 H, 0 R, 1 BB, 4	S0										

Totals

J. Medina

Clario Perez

Josh Smith

0-0

0-0

0-0

1-3 6.35

40.50 1

13.50 2 0.00 2 0 0 2.0 4 3 3 Ó

4



ember 9, 2015, Austin Meadows hit a game-tying, two-run homer in the acob Stallings hit a walk-off single two batters later to cap a comeback

#### 2015 POSTSEASON BATTING STATS

Player	AVG	G	AB	R	н	2B	3B	HR	RBI	BB	S0
Stetson Allie	.077	4	13	0	1	0	0	0	1	1	2
Barrett Barnes	.214	4	14	4	3	0	0	1	5	1	2
Adam Frazier	.294	4	17	1	5	0	0	0	0	1	2
Austin Meadows	.400	4	15	3	6	2	0	1	2	2	1
Max Moroff	.250	4	16	1	4	1	0	0	0	2	4
Jose Osuna	.111	4	18	1	2	0	0	0	0	0	6
Jacob Stallings	.412	4	17	0	7	2	0	0	1	0	3
Sebastian Valle	.143	2	7	0	1	0	0	0	0	1	2
Andy Vasquez	.000	1	3	0	0	0	0	0	0	0	0
Erich Weiss	.333	2	6	0	2	0	0	0	0	1	1
Eric Wood	.250	3	12	1	3	0	0	0	1	0	4
Totals	.246	4	138	11	34	5	0	2	10	9	27

		trz	ems	ki an	d Quinc	y La	timo	orel	BOM	SOLC	HR	
in the bottom of the						arabez l						
neback after trailing	/-0		IP,	ιн,	υR,	2 BB, 3	50	ALI	Ada	m Fr	azie	r Z-4
2015	5 PO	STSE	AS	ON	I PI	TCH	ING	S	TA	ΓS		
Player	W-L	ERA	G	GS	sv	IP	н	R	ER	HR	BB	S0
Steven Brault	0-1	11.57	1	1	0	4.2	9	6	6	1	2	1
Jason Creasy	0-1	4.50	1	1	0	6.0	5	3	3	3	1	5
M. DuRapau	1-0	0.00	1	0	0	2.0	1	0	0	0	0	1
Tyler Eppler	0-1	4.50	1	1	0	6.0	6	3	3	1	1	2
Felipe Gonzalez	0-0	4.50	1	0	0	2.0	2	1	1	0	1	3
Tom Harlan	0-0	5.40	1	0	0	1.2	2	2	1	1	1	1
John Kuchno	0-0	0.00	1	0	0	1.2	2	0	0	0	0	1
Chad Kuhl	0-0	21.60	1	1	0	1.2	6	7	4	0	1	2
Brett McKinney	0-0	0.00	2	0	0	2.2	2	0	0	0	3	3

0 0 0.2 2 3 3 n 2 2 Ω

0 0 3.0

4 0 34



### 2016

#### 2016 WESTERN DIVISION SERIES - Akron RubberDucks def. Altoona Curve, 3 games to 1

GAME	1 - Sept	t. 7 vs. Akror	n L, 8-12
AKR	102	000630	12 18 0
ALT	321	010100	8 15 0
WP: G	rant Sid	les LP: Migue	l Rosario SV:
HR: A	KR - Sta	mets, Papi; A	LT - Allie, Feliz 2
ATTE	DANCE	: 2,291	
NOTE	S' ALT A	nderson Feli	7 2 SOLO HR ALT

Stetson Allie 2-4, HR...AKR Mike Papi 3-5, HR, 3 RBI...AKR Eric Stamets 4-5, 3 R, HR, 2 RBI

#### GAME 4 - Sept. 11 at Akron L, 0-1 (10)

 ALT
 0 0 0 0 0 0 0 0 0 0
 0 1 1

 AKR
 0 0 0 0 0 0 0 0 0 1
 1 3 0

 WP: Louis Head LP: Brett McKinney SV: -

#### HR: --ATTENDANCE: 2.871

NOTES: ALT SP Brandon Waddell 7 IP, 1 H, 0 R, 2 BB, 5 SO...AKR SP Nick Pasquale 8 IP, 1 H, 0 R, 3 BB, 7 SO...AKR Mike Papi one-out 2B in 10th, followed by Eric Haase walk-off single

#### 2016 POSTSEASON BATTING STATS

Player	AVG	G	AB	R	н	2B	3B	HR	RBI	BB	S0
Stetson Allie	.429	4	14	3	6	1	0	2	2	3	3
Barrett Barnes	.200	4	15	1	3	0	0	0	2	1	2
Chris Diaz	.000	2	4	0	0	0	0	0	1	2	1
Elvis Escobar	.000	2	5	0	0	0	0	0	0	0	3
Edwin Espinal	.059	4	17	1	1	0	0	0	0	0	3
Anderson Feliz	.200	4	15	2	3	0	0	2	2	2	3
Jin-De Jhang	.286	4	14	0	4	2	0	0	2	0	3
Tomas Morales	.250	1	4	0	1	0	0	0	0	0	1
Kevin Newman	.538	3	13	3	7	3	1	0	3	1	2
Jonathan Schwind	.222	3	9	1	2	0	0	0	1	0	2
Erich Weiss	.333	4	12	2	4	1	0	0	1	2	3
Eric Wood	.273	4	11	2	3	2	0	0	0	4	1
Totals	.256	4	133	15	34	9	1	4	14	15	27

GAME	2 - Sep	ot. 8 v	s. Akror				W, 3-1
AKR	000	010	000	1	4	0	
ALT	200	001	0 0 x	3	9	0	
WP: C	lay Hol	mes L	P: Mich	ael Peo	opl	es	
SV: Ja	ared La	kind					
HR: AI	LT - Alli	ie					
ATTEN	DANC	E: 2,56	8				
NOTES	S: ALT S	SP Cla	y Holme	es 5.2 I	Ρ,	4 H	l, 1 ER,
5 SO	ALT Er	ich We	eiss RBI	1B, Ba	irre	ett	Barnes
SF in	1stAL	T Stet	son Alli	e solo	HR	in	6th

GAME 3 - Sept. 9 at Akron L, 4-9	9
ALT 000400000 491	
AKR 02200014x 9101	
WP: Cameron Hill LP: Cody Dickson	
SV: Cole Sulser	
HR: AKR - Papi	
ATTENDANCE: 4,166	
NOTES: AKR Mike Papi 3-5, 2 R, HR, 5 RBI	
ALT Kevin Newman 3-5, 2B, 3B, 2 RBI	

## **CURVE PLAYOFFS vs. EL**

TEAM	HOME	ROAD	TOTAL	SERIES	TEAM HOME ROAD TOTAL SERIES
Akron	6-4	1-11	7-15	0-5	Harrisburg 1-1 2-0 3-1 1-0
Bowie	2-1	2-2	4-3	1-1	New Hamp. 0-2 0-1 0-3 0-1
Erie	2-0	1-0	3-0	1-0	Trenton 2-1 4-0 6-1 2-0

4-2

#### 2016 POSTSEASON PITCHING STATS

Player Cody Dickson M. DuRapau Trey Haley Clay Holmes Nick Kingham Jared Lakind Junior Lopez Brett McKiney Alex McRae Miguel Rosario Josh Smith Brandon Waddell	W-L 0-1 0-0 0-0 1-0 0-0 0-0 0-1 0-0 0-1 0-0 0-1	ERA 6.23 5.40 0.00 1.59 13.50 0.00 20.25 3.86 9.00 18.00 27.00 0.00	<b>G</b> 1 2 1 1 1 1 2 1 1 2 1 1 2 1	<b>GS</b> 0 1 1 0 0 1 0 0 1 0	<b>SV</b> 0 0 0 0 0 1 0 0 0 0 0 0 0	IP 4.1 1.2 5.2 2.2 1.1 1.1 2.1 6 1 0.1 7	H 4 2 0 4 4 0 3 2 12 3 0 1	<b>R</b> 4 1 0 1 4 0 3 1 6 2 1 0	ER 3 1 0 1 4 0 3 1 6 2 1 0 2 1 0 2 1 0 2 1 0 2 1 0 2 1 0 2 1 0 2 2 2 2 2 2 2 2 2 2 2 2 2	HR 0 1 0 0 0 1 0 1 0 0 0	<b>BB</b> 5 0 1 2 4 1 1 1 0 1 1 2 2 2 2 2 2 2 2 2 2 2 2 2 2	4 1 2 5 3 3 2 4 3 1 0 5
Brandon Waddell Totals	<u>0-0</u> 1-3	0.00 5.60	4	4	1	7 35.1	35	<u>0</u> 23	<u> </u>	<u>0</u> 3		<u>33</u>

2017

#### 2017 WESTERN DIVISION SERIES - Altoona Curve def. Bowie Baysox, 3 games to 0

 GAME 1 - Sept. 7, 2017 at Bowie
 W, 2-0

 ALT
 0 0 0 0 1 0 1 0 0 2 9 2
 9

 BOW
 0 0 0 0 0 0 0 0 0 0 1 0
 0

 WP: Mitch Keller LP: David Hess SV: - HR: - 

 ATTENDANCE: 1,238
 NOTES: ALT Jordan George RBI 1B in 5th...ALT SP Mitch Keller VIP, 1H, 0 R, 2 BB, 4 SO complete-game shutout on 90 pitches & faced minimum

GAME 2 - Sept. 8 at Bowie	W, 8-4
ALT 003030200 8121	
BOW 003010000 470	
WP: Alex McRae LP: Alec Asher SV:	
HR: ALT - Suchy; BOW - Rosa, Mullins	
ATTENDANCE: 1,488	
NOTES: ALT Elvis Escobar go-ahead RE	BI 2B,
Michael Suchy RBI 2B, Mitchell Tolman	RBI 1B
in 5thSuchy 2-R HR in 7thALT Yeudy	y Garcia
2 IP, 0 RALT Tate Scioneaux 1 IP, 0 R	

 GAME 3 - Sept. 9 vs. Bowie
 W, 6-1

 BOW
 0 0 0 1 0 0 0 0 0
 1 8 0

 ALT
 2 0 0 1 1 2 0 0 x
 6 9 0

 WP: Austin Coley LP: Lucas Long SV: - HR: ALT - Reyes, Mathisen; BOW - Stewart

 ATTENDANCE: 3,156
 NOTES: ALT SP Austin Coley 7 IP, 6 H, 1 ER, BB, 3 SO...ALT Tanner Anderson 2 IP, 2 H, 0 R...

 ALT Pablo Reyes solo HR in 5th...ALT Wyatt
 Mathisen 2-R HR in 6th

#### 2017 EL CHAMPIONSHIP SERIES - Altoona Curve def. Trenton Thunder, 3 games to 0

GAME 1 - Sept. 12 at Trent W, 2-1 ΔΙΤ 000 010 100 270 000 000 010 191 TRN WP: Brandon Waddell LP: Dillon Tate SV: Tanner Anderson HR: ATTENDANCE: 2.062 NOTES: ALT SP Brandon Waddell 6 IP, 5 H, 0 R, 0 BB, 6 SO...ALT Mitchell Tolman RBI 1B in 5th...ALT Elvis Escobar RBI 1B in 7th..ALT Tanner Anderson 1.2 IP, 1 H, 0 R, 2 SO

GAME	E 2 - Sej	ot. 13	at Trent	on			W,
ALT	000	031	000	4	9	0	
TRN	000	010	010	2	8	2	
WP:	J.T. Brub	baker I	LP: Just	us She	effie	ld	
SV: Y	eudy Ga	ircia					
HR:	-						

#### ATTENDANCE: 2,005

NOTES: ALT SP J.T. Brubaker 8.0 IP, 8 H, 2 R, 1 ER, 1 BB, 6 SO...ALT Yeudy Garcia 1.0 IP, 0 H, 0 R, 1 BB, 2 SO...ALT Jordan George RBI 1B, Elvis Escobar RBI 1B, Kevin Kramer RBI BB in 5th...Escobar RBI 1B in 6th GAME 3 - Sept. 14 vs. Trenton W, 4-2 TRN 020 000 000 242 000 040 00x 470 ALT WP: Mitch Keller LP: Will Carter SV: Tate Scioneaux HR. ATTENDANCE: 3,656 NOTES: ALT SP Mitch Keller 7.1 IP, 4 H, 2 ER, 1 BB, 8 SO...ALT Johnny Hellweg 0.2 IP, 0 H, 0 R, 1 BB...ALT Tate Scioneaux 1.0 IP, 0 H, 0 BB, 0 R, 3 SO...ALT Jerrick Suiter RBI BB in 5th...ALT Jin-De Jhang 3-R 3B with two outs in 5th









On September 7, 2017, Mitch Keller threw the second complete-game shutout in Curve postseason history

2017 P	OST	SE	AS	DN	BA	TT	ING	; S1	ΓΑΤ	S		2017	' PO	STSE	AS	10	I PI	тсн	ING	; S	TA	ΓS		
Player	AVG	G	AB	R	н	2B	3B	HR	RBI	BB	S0	Player	W-L	ERA	G	GS	sv	IP	н	R	ER	HR	BB	S0
Elvis Escobar	.348	6	23	2	8	1	0	0	6	0	8	Tanner Anderson	0-0	0.00	2	0	1	3.2	3	0	0	0	0	3
Jordan George	.158	6	19	1	3	0	0	0	1	4	1	J.T. Brubaker	1-0	1.13	1	1	0	8	8	2	1	0	1	6
Casey Hughston	.000	5	5	2	0	0	0	0	0	1	3	Austin Coley	1-0	1.29	1	1	0	7	6	1	1	1	1	3
Jin-De Jhang	.333	6	21	4	7	1	2	0	5	3	1	Yeudy Garcia	0-0	0.00	2	0	1	3	2	0	0	0	1	4
Kevin Kramer	.077	4	13	1	1	0	0	0	2	3	3	Johnny Hellweg	0-0	0.00	1	0	0	0.2	0	0	0	0	1	0
Wyatt Mathisen	.235	6	17	2	4	0	0	1	2	6	4	Luis Heredia	0-0	6.75	1	0	0	1.1	3	1	1	0	0	1
Pablo Reyes	.211	5	19	4	4	0	0	1	1	4	5	Mitch Keller	2-0	1.10	2	2	0	16.1	5	2	2	0	3	12
Jonathan Schwind	.333	1	3	2	1	0	0	0	0	0	1	Alex McRae	1-0	6.00	1	1	0	6	4	4	4	2	2	3
Michael Suchy	.348	6	23	3	8	1	0	1	3	1	5	Tate Scioneaux	0-0	0.00	2	0	1	2	1	0	0	0	0	4
Jerrick Suiter	.273	6	22	3	6	3	0	0	2	4	6	Brandon Waddell	1-0	0.00	1	1	0	6	5	0	0	0	0	6
Mitchell Tolman	.333	6	24	1	8	0	0	0	3	4	6	Totals	6-0	1.50	6	6	3	54	37	10	9	3	9	42
Cole Tucker	.600	2	5	1	3	2	0	0	0	0	0													
Totals	.273	6	194	26	53	8	2	3	25	30	43													

2018

#### 2018 WESTERN DIVISION SERIES - Akron RubberDucks def. Altoona Curve, 3 games to 1

GAME 1 -	- Sepi	t. 5 a	t Akron			L, 2-5
ALT 1	00	001	000	2	5	1
AKR 0	030	010	100	5	7	0
WP: Kyle	Dow	dy LF	: Cam \	/ieaux		
SV: Jorda	an Mi	lbrat	h			
HR: AKR	- Dor	halds	on			
ATTENDA	ANCE	: 3,20	7			
NOTES: A	AKR J	Josh I	Donalds	on 2-F	HF	R in 3rd
ALT Cole	Tuck	er 1-	3, 3B, BI	3, 2 R.	.Ak	(R Kyle
Dowdy 6.	.2 IP,	4 R, 2	2 R, 2 BE	3, 6 SC	)	
GAME 4 -	- Sep	t. 8 v	s. Akror			L, 0-9
AKR 2	03	000	400	9	15	0
ALT 0	00	000	000	0	9	1
WP: Sear	n Bra	dy LF	: Dario	Agraza	al S	V:

MP: Seah Brady LP: Dano Agrazal SY: --HR: AKR - Calica ATTENDANCE: 2,898 NOTES: AKR Sean Brady 7 IP, 7 H, 0 R, 0 BB, 3 SO...AKR Andrew Calica 3-5, 2 R with 3-R HR in 3rd...AKR Mark Mathias 3-5, RBI...ALT

Jin-De Jhang 3-4

**2018 POSTSEASON BATTING STATS** 

Player	AVG	G	AB	R	н	2B	3B	HR	RBI	BB	S0
Stephen Alemais	.273	4	11	1	3	0	0	0	0	2	2
Will Craig	.143	4	14	1	2	0	0	0	0	2	4
Jordan George	.214	4	14	0	3	0	0	0	2	2	0
Ke'Bryan Hayes	.313	4	16	1	5	0	0	0	1	0	3
Logan Hill	.154	4	13	1	2	0	0	0	1	2	5
Jin-De Jhang	.400	4	15	2	6	0	0	0	0	1	1
Christian Kelley	.167	2	6	0	1	0	0	0	0	1	2
Arden Pabst	.250	1	4	1	1	0	0	0	1	0	1
Alfredo Reyes	.000	1	3	0	0	0	0	0	0	0	1
Bryan Reynolds	.071	4	14	0	1	1	0	0	1	1	3
Cole Tucker	.267	4	15	4	4	0	1	2	5	1	1
Totals	.224	4	125	11	28	1	1	2	11	12	24

GAME	2 - Sej	ot. 6 a	t Akro	n			L, 1	-2 (10	))
ALT	100	000	000	0	1	5	1		
AKR	000	001	000	1	2	3	0		
WP: Jo	ordan I	Milbra	th LP:	Ma	att Ec	kel	mar	sV: -	-
HR: AL	T - Tu	cker; A	KR - F	Roc	Irigue	z			
	IDANC								
	S: ALT (								
	do Vera								æ
	n 7 IP,								
Rodrig	uez wa	lk-off	HR on 1	hrs	t pitcl	n in	10t	h	
			-						

 GAME 3 - Sept. 7 vs. Akron
 W, 8-5

 AKR
 5 0 0 0 0 0 0 0 0 5 9 0

 ALT
 0 0 0 0 5 0 0 3 x
 8 9 1

 WP: Blake Weiman LP: Argenis Angulo
 SV: Matt Eckelman

 HR: ALT - Tucker
 ATTENDANCE: 3,385

 NOTES: ALT Cole Tucker game-tying grand slam in 5th...ALT Logan Hill go-ahead fielder's choice followed by Jordan George 2-R single in 8th



On September 7, 2018, Cole Tucker hit a game-tying grand slam as the Curve erased a 5-0 deficit with a five-run fifth. It was the second grand slam in the Curve's nosteeason history

A	TTI	ING	; ST	TAT:	5		2018	P09	STSE	AS	ON	I PI	тсн	ING	; S'	TA	ΓS		
	2B	3B	HR	RBI	BB	S0	Player	W-L	ERA	G	GS	sv	IP	н	R	ER	HR	BB	S0
	0	0	0	0	2	2	Dario Agrazal	0-1	19.29	1	1	0	2.1	6	5	5	1	3	2
	0	0	0	0	2	4	Matt Eckelman	0-1	4.50	2	0	1	2	3	1	1	1	0	2
	0	0	0	2	2	0	Geoff Hartlieb	0-0	0.00	1	0	0	1.2	1	0	0	0	1	2
	0	0	0	1	0	3	Bret Helton	0-0	0.00	1	0	0	1	1	0	0	0	0	2
	0	0	0	1	2	5	Scooter Hightower	0-0	0.00	1	0	0	1	0	0	0	0	0	1
	0	0	0	0	1	1	Sean Keselica	0-0	27.00	1	0	0	1.1	6	4	4	0	1	0
	0	0	0	0	1	2	James Marvel	0-0	9.00	1	1	0	5	6	5	5	0	2	4
	0	0	0	1	0	1	Tate Scioneaux	0-0	0.00	1	0	0	2	1	0	0	0	0	3
	0	0	0	0	0	1	Logan Sendelbach	0-0 ו	0.00	1	0	0	2.2	1	0	0	0	1	2
	1	0	0	1	1	3	Eduardo Vera	0-0	1.13	1	1	0	8	2	1	1	0	1	3
	0	1	2	5	1	1	Cam Vieaux	0-1	5.40	1	1	0	5	5	4	3	1	3	3
8	1	1	2	11	12	24	Blake Weiman	1-0	3.00	2	0	0	3	2	1	1	0	0	3
							Totals	1-3	5.14	4	4	1	35	34	21	20	3	12	27

## EASTERN LEAGUE POSTSEASON APPEARANCES since 1999

Trenton, Akron	12
Altoona	
Reading	8
Harrisburg	
Binghamton, Bowie	
Erie	
Portland	5

New Hampshire4	
Norwich/Connecticut	
New Britain	
New Haven	
Richmond 2	
	l

## **OPENING DAY INFO**

Tike Redman Chris Wimmer Alex Hernandez Ron Wright Kevin Haverbusch Mel Rosario Garrett Long Luis Figueroa Paul Ah Yat	April 9, 1999 at Reading L, 6-2 CF 2B RF 1B 3B C LF SS P	Rob Mac Rico Was Adam Hy Alex Her Kevin Ha Eddy Fui Humbert Luis Figu Brian O'O
Shaun Skrehot Tony Alvarez Rico Washington Shawn Garrett J.R. House Carlos Rivera J.J. Davis Victor Rodriguez Justin Reid	April 4, 2002 vs. Harrisburg W, 7-5 SS CF 3B LF C 1B RF 2B P	Chris Du Jose Cas Brett Ro Josh Boi Shawn G Kevin Ni Chris He Joe Caru Ben Sha
Rajai Davis Jorge Cortes Jose Bautista Brad Eldred Ronny Paulino Scott Neuberger Victor Mercedes Brandon Chaves Mike Connolly	April 7, 2005 at Reading L, 5-4 CF RF 3B 1B C LF 2B SS P	Rich Thư Craig Sta Rafael A Travis C Simon P Adam Bơ Vic Buttl Javier G Carlos M Mike Cor
James Boone Shelby Ford Jonel Pacheco Brad Corley Jason Delaney Luis Cruz Melvin Dorta Miguel Perez Kyle Bloom	April 3, 2008 vs. Reading L, 8-3 CF 2B LF RF 1B SS 3B C P	Brian Fri Jim Neg Jose Tab Jonel Pa Jamie Ro Steve Leo Brad Con Pedro Lo Angel Go Tony Wa
Fock Holt Starling Marte Jordy Mercer Tony Sanchez Miles Durham Quincy Latimore Jeremy Farrell Eric Fryer Brad Chalk Bryan Morris	April 7, 2011 at Erie L, 3-2 2B CF SS C 1B LF 3B DH RF P	Robbie ( Brock H Jarek C Tony Sa Andrew Jeremy Matt Cu Ramon ( Quincy I Mike Co

ackowiak ashington lyzdu ernandez łaverbusch urniss rto Cota gueroa o'Connor	April 7, 2000 vs. Harrisburg W, 7-3 RF 2B LF CF 3B 1B C SS P	Jayson Bass Richard Paz J.R. House Darren Burton Rico Washington J.J. Davis Dan Meier Lee Evans Shaun Skrehot John Grabow	April 6, 2001 at Erie L, 7-2 LF 2B C CF 3B RF DH 1B SS P
A life astillo oneberg onifay Garrett Nicholson leintz ruso affar	April 3, 2003 at Reading L, 8-7 CF SS 1B LF RF 2B C 3B P	Chris Duffy Nate McLouth Kevin Nicholson Ray Navarrete Ronny Paulino Ray Sadler Gary Thomas Jeff Keppinger Brandon Chaves Ian Snell	April 8, 2004 vs. Portland W, 3-2 CF RF 3B 1B C DH LF 2B SS P
Nompson itansberry Alvarez Chapman Pond Boeve tler Guzman Maldonado ponnolly	April 6, 2006 vs. Trenton W, 4-3 CF 2B DH 3B 1B RF LF SS C P	Andrew McCutchen Vic Buttler Neil Walker Randy Ruiz Adam Boeve Brett Roneberg Javier Guzman Brandon Chaves Milver Reyes Josh Shortslef	April 9, 2007 at Akron L, 5-4 CF LF 3B DH RF 1B 2B SS C C P
iriday grych abata acheco Romak .erud orley .opez Gonzalez 'atson	April 8, 2009 at Erie L, 8-7 SS 2B CF LF 1B C RF DH 3B P	Gorkys Hernandez Chase d'Arnaud Jordy Mercer Miles Durham Hector Gimenez Alex Presley Josh Harrison Matt Hague Mike Crotta	April 8, 2010 vs. Harrisburg W, 5-1 CF SS 3B RF C LF 2B 1B P
e Grossman Holt Cunningham anchez w Lambo y Farrell urry 0 Cabrera Latimore olla	April 5, 2012 vs. Erie W, 7-4 CF SS 2B C RF 3B 1B DH LF P	Mel Rojas, Jr. Jarek Cunningham Matt Curry Andrew Lambo Adalberto Santos Alex Dickerson Carlos Paulino Gift Ngoepe Drew Maggi Brandon Cumpton	April 4, 2013 at Erie L, 10-6 2B 1B LF 3B RF C SS DH P

**HISTORY**\RECORDS

Curve



## **OPENING DAY INFO**

<b>Reference</b>	April 5, 2014 vs. Erie L, 2-0 (7)	
Alen Hanson Gift Ngoepe Stetson Allie Justin Howard Willy Garcia Jarek Cunningham Mel Rojas, Jr. Elias Diaz Keon Broxton Adrian Sampson	SS 2B DH RF 3B CF C LF P	
<b>E</b>	April 7, 2017 at Harrisburg W, 5-3	
Kevin Newman Pablo Reyes Kevin Kramer Edwin Espinal Jordan Luplow Connor Joe Michael Suchy Zane Chavez Alex McRae	SS CF 2B 3B LF 1B RF C P	
Ji-Hwan Bae Oneil Cruz Rodolfo Castro Mason Martin Cal Mitchell Brendt Citta Jonah Davis Canaan Smith-Njigba Arden Pabst	May 4, 2021 vs Bowie L, 2-1 2B SS 3B 1B RF DH CF LF C	

Keon Broxton Chris Stewart Josh Bell Willy Garcia Stetson Allie Eric Wood Max Moroff Gift Ngoepe Angel Sanchez	April 9, 2015 at Harrisburg W, 1-0 CF C 1B LF RF 3B 2B SS P	Karold Ramirez Erich Weiss Jose Osuna Reese McGuire Eric Wood Stetson Allie Justin Maffei Chris Diaz Jason Creasy	April 7, 2016 vs. Harrisburg L, 10-6 2B 1B C 3B RF LF SS P
Cole Tucker Stephen Alemais Will Craig Logan Hill Bryan Reynolds Ke Bryan Hayes Pablo Reyes Elvis Escobar Christian Kelley J.T. Brubaker	April 5, 2018 vs. Akron W, 6-5 SS 2B 1B DH RF 3B CF LF C P	Jared Oliva Bralin Jackson Bligh Madris Jerrick Suiter Logan Hill Hunter Owen Mitchell Tolman Arden Pabst Alfredo Reyes James Marvel	April 4, 2019 at Akron W, 5-0 CF LF RF 1B DH 3B 2B C SS P

#### ALTOONA CURVE OPENING DAY MISCELLANEOUS STATISTICS

By	0	p	ро	n	e	n
----	---	---	----	---	---	---

С P

2-1 0-1

1-5

5-1

1-0

0-4

1-0

------

vs. Akron	••
vs. Bowie	
vs. Erie	
vs. Harrisburg	
vs. Portland	
vs. Reading	
vs. Trenton	

**Roansy Contreras** 

Records Breakdow	'n
Open at Home	
Open on the Road	
Open vs. AL affiliate	
Open vs. NL affiliate	
Open vs. own division	
Open vs. other division	
-	

7-4
3-8
5-7
5-5
8-12
2-0

Misc. Info Earliest Opening Day Game: April 3, 2x, last - 2008 vs. Reading Latest Opening Day Game: May 4, 2021 vs. Bowie Last Opening Day Win (Team): 2019 at Akron (5-0) Last Opening Day Win (Starter) 2019 - James Marvel at Akron

.....



Both the home opener and July 4 games for the 2019 Curve went to extra innings and each resulted in walk-off wins for Altoona. It was the first time in franchise history that both games went to extra innings in the same season.

## ALL-TIME OPENING DAY STARTING PITCHERS

YEAR	PLAYER	OPPONENT	DEC.	FINAL LINE	FINAL SCORE
1999	Paul Ah Yat	@ Reading	ND	1.0 IP, 0 H, 0 R, 0 ER, 0 BB, 1 SO*	L, 6-2
2000	Brian O'Connor	Harrisburg	W	5.0 IP, 2 H, 0 R, 0 ER, 4 BB, 4 SO	W, 7-3
2001	John Grabow	@ Erie	L	5.1 IP, 4 H, 4 R, 3 ER, 2 BB, 4 SO	L, 7-2
2002	Justin Reid	Harrisburg	ND	3.2 IP, 5 H, 2 R, 2 ER, 0 BB, 4 SO	W, 7-5
2003	Ben Shaffar	@ Reading	ND	4.1 IP, 5 H, 5 R, 1 ER, 0 BB, 4 SO	L, 8-7
2004	Ian Snell	Portland	W	5.0 IP, 4 H, 0 R, 0 ER, 1 BB, 6 SO	W, 3-2
2005	Mike Connolly	@ Reading	L	0.0 IP, 0 H, 1 R, 1 ER, 1 BB, 0 SO#	L, 5-4
2006	Mike Connolly	Trenton	ND	5.0 IP, 4 H, 1 R, 1 ER, 1 BB, 7 SO	W, 4-3
2007	Josh Shortslef	@ Akron	L	4.0 IP, 5 H, 3 R, 2 ER, 1 BB, 8 SO	L, 5-4
2008	Kyle Bloom	Reading	L	3.2 IP, 5 H, 6 R, 6 ER, 3 BB, 2 SO	L, 8-3
2009	Tony Watson	@ Erie	L	3.2 IP, 3 H, 5 R, 5 ER, 4 BB, 2 SO	L, 8-7
2010	Mike Crotta	Harrisburg	W	6.0 IP, 1 H, 1 R, 1 ER, 1 BB, 4 SO	W, 5-1
2011	Bryan Morris	@ Erie	ND	4.1 IP, 4 H, 2 R, 2 ER, 5 BB, 3 SO	L, 3-2
2012	Mike Colla	Erie	ND	4.0 IP, 5 H, 3 R, 3 ER, 2 BB, 3 SO	W, 7-4
2013	Brandon Cumpton	@ Erie	L	5.0 IP, 6 H, 4 R, 4 ER, 2 BB, 6 SO	L, 10-6
2014	Adrian Sampson	Erie	L	6.0 IP, 5 H, 2 R, 2 ER, 0 BB, 6 SO	L, 2-0 (7)
2015	Angel Sanchez	@ Harrisburg	ND	6.0, 3 H, 0 R, 0 ER, 1 BB, 3 SO	W, 1-0
2016	Jason Creasy	Harrisburg	ND	6.0, 7 H, 3 R, 2 ER, 2 BB, 1 SO	L, 10-6
2017	Alex McRae	@ Harrisburg	W	5.0 IP, 7 H, 1 R, 1 ER, 1 BB, 9 SO	Ŵ, 5-3
2018	J.T. Brubaker	Akron	ND	5.0 IP, 4 H, 3 R, 1 ER, 2 BB, 8 SO	W, 6-5
2019	James Marvel	@ Akron	W	6.0 IP, 1 H, 0 R, 0 ER, 0 BB, 9 SO	W, 5-0
2021	Roansy Contreras	Bowie	ND	5.0 IP, 5 H, 0 R, 0 ER, 0 BB, 11 K	L 2-1

BOWIE NU 5.01F, 5H, 0R, 0 E \*Left game after one inning because game was suspended by rain #Left game after facing one batter because game was suspended by rain

## YEAR-BY-YEAR RESULTS IN HOME OPENERS

YEAR	DATE	OPPONENT	RESULT	ATT.	NOTES			
1999	April 15	Bowie	W, 6-1	6,171	Six scoreless innings, seven strikeouts by starting pitcher Bronson Arroyo (W)			
2000	April 7	Harrisburg	W, 7-3	6,133	Curve jump out to 5-0 lead to back five scoreless innings by Brian O'Conner (W)			
2001	April 9	Reading	W, 6-3	6,220	Five-run first inning fuels Altoona's first win of the season			
2002	April 4	Harrisburg	W, 7-5	6,408	Two runs in the eighth prove to be the difference			
2003	April 10	Reading	W, 4-1	5,539	Sean Burnett (W) throws 5.2 scoreless innings for first Double-A win			
2004	April 8	Portland	W, 3-2	5,667	Ian Snell (W) pitches five scoreless frames			
2005	April 14	Erie	W, 7-3	6,182	Paul Maholm (W) allowed two unearned runs over six innings			
2006	April 6	Trenton	W, 4-3	5,767	Rafael Alvarez tripled, scored on ground out to break 3-3 tie in eighth			
2007	April 12	Reading	L, 7-6	4,555	Altoona's 5-4 lead crumbles with Reading's three-run eighth			
2008	April 3	Reading	L, 8-3	6,736	Reading's four-run fourth chases Curve starter Kyle Bloom after eight runs allowed			
2009	April 16	Erie	L, 3-0	5,174	Jamie Romak broke up no-hitter with two-out double in the 9th; 7 IP, 0 H by Erie's Alfredo Figaro			
2010	April 8	Harrisburg	W, 5-1	4,252	Michael Crotta (W) pitches six one-hit, one-run frames; Four Altoona runs in fifth			
2011	April 14	Richmond	W, 2-0	4,604	Aaron Thompson (W) 6 scoreless IP; Miles Durham RBI-double in 4th, Jordy Mercer solo-HR in 5th			
2012	April 5	Erie	W, 7-4	5,354	Curve total 14 hits from every member of the lineup			
2013	April 11	Harrisburg	W, 5-4	3,647	Casey Sadler (W) pitches 6 innings, 3 runs allowed; 3 hits, HR by Jarek Cunningham			
2014	April 5	Erie	L, 2-0	4,139	Erie swept doubleheader; First two games on April 3 and 4 postponed			
2015	April 16	Akron	W, 2-1 (11)	4,464	First home opener to go to extra innings; Eric Wood walk-off walk			
2016	April 7	Harrisburg	L, 10-6	4,027	Harrisburg 8 runs from sixth inning on, Curve scored 5 vs. Harrisburg bullpen			
2017	April 13	Akron	W, 3-2	7,313	Two homers by Kevin Kramer, including tie-breaker in eighth inning			
2018	April 5	Akron	W, 6-5	5,024	Curve stun Akron with six-run eighth; Logan Hill go-ahead three-run HR			
2019	April 11	Akron	W, 3-2 (12)	5,023	Six scoreless, one-hit innings by Cam Vieaux; Bligh Madris walk-off single			
2021	May 4	Bowie	L 2-1	2,300	First game in 614 days at PNG Field; Curve pitchers set franchise record for K's (17)			

## YEAR-BY-YEAR RESULTS ON JULY 4

YEAR	SITE	OPPONENT	RESULT	ATT.	NOTES
1999	Erie	Erie	W, 14-4	2,479	Craig Wilson grand slam, five total RBIs; two HRs, four RBIs by Tike Redman
2000	ALTOONA	Reading	L, 9-5	7,443	Reading plates six in ninth, spoils strong start by Sam McConnell (7 IP, 3 R, 1 ER)
2001	Akron	Akron	W, 10-6	6,067	Shaun Skrehot triples twice, doubles; Four-run sixth opened up Altoona lead
2002	ALTOONA	Reading	L, 4-0	8,139	Reading's Ken Pumphrey spins complete-game, five-hit shutout
2003	ALTOONA	Erie	W, 11-5	9,137	Sean Burnett (W, 7 IP, 10 H, 4 R) earns 10th win behind big offensive output
2004	ALTOONA	Harrisburg	W, 2-0 (8)	9,163	Rain-shortened; Neal McDade (W) gets win after 7 scoreless innings, two Curve runs in 7th
2005	ALTOONA	Erie	L, 5-4	8,712	Jose Bautista HR in 4th inning, Josh Bonifay two-run HR in 9th pulls Curve within one
2006	Reading	Reading	L, 5-0	5,823	Reading's Zack Segovia seven-hit, complete-game shutout; Two-HR, four-RBI game for Gary Burnham
2007	Trenton	Trenton	L, 10-0 (5)	7,575	Rain-shortened; Brett Smith pitched no-hitter; Trenton hit 7 doubles and RBIs from 6 players
2008	ALTOONA	Harrisburg	L, 12-2	8,288	Curve bullpen tagged for 11 runs after five one-run innings by Kyle Bloom
2009	ALTOONA	Bowie	Ŵ, 1-0	8,151	Sixth-inning single by Miles Durham plates game's only run
2010	Reading	Reading	L, 6-4	7,625	Vance Worley (6 IP, 3 R) out-pitched Jared Hughes (5.2 IP, 6 R)
2011	ALTOOŇA	Akron	L, 7-1	7,920	Joe Beimel makes rehab start (1 IP, 0 R); Akron scores all 7 runs in 5 innings vs. Jeff Locke
2012	ALTOONA	Reading	L, 1-0	8,485	Second-inning error leads to only run of the game
2013	ALTOONA	Erie	Ŵ, 15-7	8,422	Three hits, two doubles and four RBIs by Carlos Paulino; 17 hits total by Curve
2014	ALTOONA	Harrisburg	W, 4-2	8,845	Justin Howard's pinch-hit, two-run homer breaks 1-1 tie in sixth inning
2015	ALTOONA	Harrisburg	L, 11-9	8,774	26 total hits and 10 extra-base hits combined; 8 strikeouts on 5 IP by Tyler Glasnow
2016	Akron	Akron	L, 5-3	8,221	Middle-inning, solo homers by Claudio Bautista and Clint Frazier make the difference
2017	ALTOONA	Binghamton	Ŵ, 6-0	8,796	8 scoreless innings by Tanner Anderson (W); Kevin Newman knocks in 4 runs, hits two-run HR
2018	ALTOONA	Trenton	L, 8-3	8,573	Trenton cranks out 14 hits, Ryan Bollinger (W) strikes out nine over 6 IP
2019	ALTOONA	Erie	Ŵ, 6-5 (10)	8,806	Walk-off, two-run 2B by Robbie Glendinning, first walk-off win & extra-inning game on July 4
2021	HARTFORD	Hartford	L 9-6	6,850	Curve homer four times, but surrender six runs across 5th-7th inning in defeat

## **CURVE RECORD ON HOLIDAYS**

The Curve pla	ay on five holiday	/s each year.	A complete reco	ord of the team's performa	nce on those day	s is listed be	elow.
HOLIDAY	OVERALL	HOME	ROAD	HOLIDAY	OVERALL	HOME	ROAD
Mother's Day	10-121	4-5	6-7	Independence Day	9-13	7-8	2-5
Memorial Day	9-12 <sup>2</sup>	2-7	7-5	Labor Day <sup>4</sup>	9-12	4-6	5-6
Father's Day	12-9 <sup>3</sup>	5-6	7-3				
<sup>1</sup> Split a doubleheader at Harrisburg in 2007, Rained out in Altoona in 2021 <sup>2</sup> Played a doubleheader vs. Binghamton in 2000 and rained out in 2004 vs. New Britain <sup>3</sup> Rained out at Binghamton in 2019 <sup>4</sup> Did not play on Labor Day 2021 as a result of 6-game series scheduling							

Curve

107



# **TEAM AWARDS**

## 

Most Valuable Player	Adam Hyzdu
Fireman of the Year	Matt Duff

## 

Most Valuable Player	Adam Hyzdu
Fireman of the Year	Brian Smith

## 

Most Valuable Player	Shaun Skrehot
Fireman of the Year	Tony Pavlovich

## 

Most Valuable Player	Carlos Rivera
Fireman of the Year	Chris Spurling

## 

Most Valuable Player	Sean Burnett
Fireman of the Year	Todd Ozias

## 

Most Valuable Player	Chris Duffy
Fireman of the Year	Jeff Miller
Teammate of the Year	Nate McLouth

## 

Most Valuable Player	Jose Bautista
Pitcher of the Year	Brady Borner
Teammate of the Year	Josh Bonifay
King of Swing	Josh Bonifay

## 

Most Valuable Player	Brett Roneberg
Pitchers of the Year	Shane Youman
	Landon Jacobsen
Unsung Hero	Brandon Chavez
King of Swing	

## 

Most Valuable Player	Steve Pearce
Pitcher of the Year	
Unsung Hero	Brian Peterson
King of Swing	Adam Boeve

## 

Most Valuable Player	Jonel Pacheco
Pitcher of the Year	Juan Mateo
Unsung Hero	Milver Reyes
Big Plays of the Year	Brad Corley

## 

Most Valuable Player	Pedro Alvarez
Pitcher of the Year	Yoslan Herrera
Unsung Hero	Miguel Perez

## 

Most Valuable Player	Hector Gimenez
Pitcher of the Year	Rudy Owens
Fireman of the Year	Daniel Moskos
Unsung Hero	Josh Harrison
Iron Man of the Year	Matt Haque
	5

## 

Most Valuable Player	Starling Marte
Pitcher of the Year	Kyle McPherson
Fireman of the Year	Bryan Morris
Unsung Hero	
Iron Man of the Year	

## 

Most Valuable Player	Brock Holt
Pitcher of the Year	
Fireman of the Year	Vic Black
Unsung Hero	Matt Curry

## 

Most Valuable Player	Alex Dickerson
Pitcher of the Year	Casey Sadler
Unsung Heroes	Justin Howard
-	David Bormberg
Fireman of the Year	Luis Sanz
Iron Man of the Year	Jarek Cunningham

## 

Most Valuable Player	Elias Diaz
Pitcher of the Year	Adrian Sampson
Fireman of the Year	Kenn Kasparek
Unsung Hero	Drew Maggi
Iron Man of the Year	Willy Garcia

## 

Most Valuable Player	Max Moroff
Pitcher of the Year	
Fireman of the Year	Jhondaniel Medina
Unsung Hero	Adam Frazier

## 

Most Valuable Player	Barrett Barnes
Pitcher of the Year	Cody Dickson
Fireman of the Year	Montana DuRapau
Unsung Heroes	Jonathan Schwind
	Eric Wood
Iron Man of the Year	Erich Weiss

## 

Most Valuable Player	Edwin Espinal
Pitchers of the Year	Alex McRae
	Austin Coley
Fireman of the Year	Tate Scioneaux
Unsung Hero	Jerrick Suiter

## 

Most Valuable Player	Will Craig
Pitcher of the Year	Cam Vieaux
Defender of the Year	Ke'Bryan Hayes
Unsung Hero	Jordan George
Teammate of the Year	Logan Ratledge
Fan Appreciation Award	

## 

Most Valuable Player	Jared Oliva
Pitchers of the Year	Pedro Vasquez
	Beau Sulser
Fireman of the Year	Matt Eckelman
Unsung Hero	Brett Pope

## 

Most Valuable Player	Mason Martin
Pitcher of the Year	
Fireman of the Year	Cam Alldred
Jnsung Hero	Josh Bissonette

# 1999 CURVE (67-73)



**HISTORY\RECORDS** 

PLAYER	AVG	G	AB	R		н	2B	3B	HR	R	DI	BB	SO	SB	CS
Asche, Mike	.412	7	<u> </u>	3		<u>n</u> 7		0	0	3	Ы	1	3	1	1
Bieser, Steve	.209	, 40	148	3 Ž		31	2 5	2	4	23	3	21	32	3	4
Bryant, Matt	.250	12	24	1		6	0	0	0	1		2	7	0	0
Cruz, Ivan	.154	3_	13	1		2	1	0	0	3		1	8	0	Ó
DeHaan, Kory	.268	47	190			51	13	2	3	24		11	46	14 9	6
Figueroa, Luis Haad, Yamid	.263 .182	131 43	418 137			110 25	15 3	5 0	3 6	50 10		52 19	44 32	9 7	9 3
Haverbusch, Kevin	.182	43 93	332			2J 95	22	2	14	61		12	60	6	4
Hernandez, Alex	.257	126				122	26	3	15	63		54	110	ĭ1	8
Hyzdu, Adam	.316	91	345			109	26	2	24	78	3	40	62	8	4
Iglesias, Lui <u>s</u>	.281	31	89	1		25 3	6	Q	6	16	5	14	26	Q	1
Jorgensen, Tim	.130	7 109	23	1 5 6		3 87	1 12	0 4	0 18	2 58		0 63	6 100	0	0 6
Long, Garrett Lorenzana, Luis	.245 .216	34	74	) 6 9		16	2	4			0	63 14	17	6 0	Õ
Mackowiak, Rob	.262	53	195			51	15	3	2 3	27	7	8	34	ŏ	2
McConnell, Sam	.250	13	4	0		1	Ó	ŏ	0	1		ĭ	1	ŏ	0
Patzke, Jeff	.298	53	198			59	12	1	2 3	25		33	45	4	2
Redman, Tike	.269	136				143	20	12	3	60		52	52	29	16
Robertson, Mike	.280	46	175			49	12	0	9	28		24	26	0	3
Rosario, Melvin Secrist, Reed	.241 .168	26 36	87 95	1		21 16	9	0 0	1 0	11 10		6 13	15 23	0 0	0 0
Sweet, Jon	.100	37	105			27	5 5	1	2	13		11	15	Ő	1
Ward, Turner	.000	1	3	íi	0	ō	ŏ	ò	ō	Ó	,	2	2	ŏ	ò
Wehner, John	.167	4	12	2		2	Ō	Ō	Ō	2		0	0	ī	Ī
Wilson, Craig	.268	111			7	97	21	3	20	69	7	40	104	1	3
Wimmer, Chris	.252 .213	27 24	107 80	'9 2		27 17	5 6	2 0	1 0	6		8 9	12 27	5 0	2 0
Wright, Ron TOTALS	.213	<u></u> 14(			95	1218	° 249	<b>43</b>	138		54	<sup>9</sup> 519	964	105	78
PLAYER	<u>W-L</u> 8-4	ERA 3.02	<b>G</b> 16	<b>GS</b> 15	<u>CG</u>	<u>SHC</u> 0	<u>) SV</u>	1P 95.1	<u>H</u>		<b>R</b> 41	<b>ER</b> 32	HR 6	<b>BB</b> 30	<u>50</u> 90
Ah Yat, Paul Arroyo, Bronson	0-4 <b>15</b> -4	3.65	25	25	2	1	0	153.0		o 67	73	62	° 15	50 58	100
Avers, Mike	0-0	1.59	11	Õ	Ó	ò	ŏ	17.0	′ i		4	3	1	11	16
Baron, Jim	9-9	3.97	29	Ž0	ŏ	ŏ	ŏ	145.0		<b>4</b> 1	73	64	13	44	75
Beltran, Alonso	0-2	9.00	13	0	0	0	1	18.0	2		18	18	2	9	18
Brown, Alvin	4-1	6.49	7	6	0	0	0	26.1	2		22	19	0	17	15
Burgos, Enrique	0-1 0-0	2.25 0.00	5 2	0 1	0 0	0 0	0	4.0 3.0	1		1 0	1 0	0 0	3 1	2 2
Christiansen, Jason Cordova, Francisco	1-1	4.66	2	2	0	0	0	3.0 9.2	1		8	5	0	4	12
Daniels, David	2-2	2.67	55	ō	ŏ	ŏ	8	67.1	5		21	ž0	6	19	63
Davis, Kane	4-6	3.78	16	16	0	0	Ō	95.1	9	7	51	40	5	41	53
Donnelly, Brendan	0-0	7.71	2	0	0	0	1	2.1	4	~	2	2	0	2	Ó
Dougherty, Tony	0-0 2-4	7.47 2.81	9 44	0 0	0 0	0 0	0 12	15.2 57.2	2		19 19	13 18	3 5	7 35	6 59
Duff, Matt Dunbar, Matt	2-4 3-5	3.42	44	0	Ö	Ŭ	2	47.1	3		19	18	2	23	35
France, Aaron	4-5	3.67	33	ĭ1	ŏ	ŏ	ō	95.2	7	9 9	50	39	8	48	70
Garcia, Al	0-0	4.50	2	0	Ō	Ō	Ō	4.0	6		4	2	0	3	1
Giard, Ken	2-2	1.71	38	0	0	0	6	42.0	3		12	8	1	25	48
Gonzalez, Mike	2-3	8.10	7	5	0	0	0	26.2	3		25	24	4	19	31
Long, Joey Martinaz	0-0 0-0	5.91 6.10	8 10	0 0	0 0	0 0	0 0	10.2 10.1	1		8 8	7 7	3 1	4 14	5 16
Martinez, Javier Mathews, Del	1-1	6.00	9	0	Ö	0	0	12.0	2		° 15	8	2	6	8
McConnell, Sam	1-7	6.64	Í3	12	ĭ	ŏ	ŏ	62.1	8		52	46	7	33	40
O'Connor, Érian	7-11	4.70	28	27	1	Ō	Ō	153.1	1	52	98	80	10	92	106
Pena, Alex	1-0	3.86	9	0	0	0	0	21.0	2		12	9	2	9	20
Runion, Tony	1-4 0-0	3.59 0.00	31	0 0	0 0	0 0	2 0	42.2 1.0	5	2	23 0	17 0	3 0	9 0	39 0
Secrist, Reed Wilkins, Marc	0-0	1.50	4	0	0	0	0	6.0	4		2	1	0	4	0 5
TOTALS	67-73	4.07	140	140	4	5	32	1244		252	680	563	99	570	935





HISTORY\RECORDS

# 2000 CURVE (74-68)

PLAYER	AVG	<u> </u>	4B 45	R	H	<u>2B</u>	<u>3B</u>	HR	RBI	BB	<u>\$0</u>	SB	<u>CS</u>
Bass, Jayson	.244			7	11	0	1	0	5	5	8	3	0
Beimel, Joe Brown, Adrian	.250 .000	10 2	3	3 1	2 0	1 0	0 0	0 0	0 0	1 3	4 1	0 0	0 0
Burton, Darren	.328		229	44	75	8	2	5	33	23	42	3	Ő
Cota. Humberto	.320		429	44	112	20	1	8	44	23	80	6	4
Duff, Matt	.400		±2 /	ō	2	Ő	ά	ŏ	0	ה' ה	1	ŏ	õ
Evans, Lee	.237		Í18	Ĭ8	28	4	ĭ	ĭ	8	14	28	ĭ	ĭ
Figueroa, Luis	.284	94	342	45	97	10	4	1	28	37		14	5
Furniss, Wilburn	.239	121 3	348	50	83	16	1	11	<u>5</u> 2	68	32 82	4	- Ā
Haad, Yamid	.197		183	24	36	7	0	4	13	18	44	1	1
Haverbusch, Kevin	.279		140	23	39	3	1	5	21	11	15	2	2
Hernandez, Alex	.337		99	28	67	16	1	4	34	13	42	1	2 2 7
Hyzdu, Adam	.290		514	96	149	39	2	31	106	94	102	3	
Lankford, Derrick	.293		314	41	92 28	16	2	10	40	47	60	4	1
Long, Garrett	.230		122 51	18 7	28 8	8	0	4	18 2	17	33 15	0 0	1 0
Lorenzana, Luis Maskowiak, Bob	.157 .297		526	/ 82	8 156	2 33	4	0 13	2 87	4 22	96	18	5
Mackowiak, Rob McConnell, Sam	.125		320	02	100	33 0	0	0	1	1	4	0	0
Patterson, Jarrod	.123		36	1	5	1	ŏ	ŏ	4	3	11	Ő	ŏ
Pickford, Kevin	.286		7	ò	2	ó	ŏ	ŏ	õ	1	1	ŏ	ŏ
Pointer, Corey	.154		39	6	2 6	ĭ	ĭ	ŏ	4	ż	18	ŏ	ŏ
Sanders, Tracy	.184		76	Ĭ1	14	Á	Ò	Ă	12	12	29	ŏ	Ó
Skrehot, Shaun	.228	57	158	14	36	4	1	Ó	9	16	32	7	29
Washington, Rico	.258		503	74	130	22	7	8	59	55	74	4	
Williams, Keith	.256		121	14	31	5	0	3	17	16	29	3	1
Wilson, Jack	.252 .264	33 142	139 <b>4764</b>	17	35	7	2 31	1	16	14	17	1	<u>3</u> 48
TOTALS	.264	142	4764	682	1257	230	31	113	621	527	941	75	48
PLAYER	W-L	ERA G	GS	S CG	SH	o sv	IP	н	R	ER	HR	BB	SO
Alvarado, Carlos	3-0	4.11 10		Ō	0	1	30.2	<u>H</u> 31	16	14	2	18	<u>50</u> 27
Anderson, Jimmy	1-0	0.00 1	1	1	0	0	9.0	7	1	0	0	1	6
Ayers, Mike	3-2	3.24 38		0	0	1	58.1	47	30	21	2 8	29	49
Beimel, Joe	1-6	4.16 10			0	0	62.2	72	38	29		21	28
Burton, Darren	0-0	0.00 1	0	0	0	0	1.0	0	0	0	0	0	0
Carrasco, D.J.	1-1	8.36 9	0	0	0	0	14.0 4.2	16	14	13 1	0 0	13	10
Clontz, Brad Duff, Matt	0-0 0-4	1.93 4 3.93 4	7 0	0 0	0 0	0 6	4.2 55.0	4 50	2 31	24	1	1 36	4 61
France, Aaron	0-4 5-2	3.44 2	2 12		0	Õ	81.0	83	41	24 31	4	36 27	57
Grabow, John	3-2 8-7	3.44 22 4.33 24	4 24		ŏ	ŏ	145.1	145		70	10	65	109
Guy, Brad	4-6	3.53 54		ò	ŏ	7	81.2	82	35	32	3	25	37
Guzman, Wilson	10-4	3.02 18			ĭ	Ó	119.1	99	49	40	6	45	77
Lankford, Derrick	0-0	0.00 2	Ó	Ō	Ó	Ō	4.0	2	0	0	Ō	4	2
Loiselle, Ŕich	0-1	5.27 13		0	0	2	13.2	17	9	8	1	6	18
Manzueta, Roberto	0-1	5.06 8	, 2 7 0	0	0	0	21.1	26	16	12	0 2	13	14
Martin, Jeff	0-2	4.64 1		0	0	0	21.1	28	16	11	2	15	16
Mattson, Rob	1-1	6.32 7	6	0	0	0	37.0	48	33	26	4	16	19
McConnell, Sam	9-2	1.61 20 3.76 2	) 13	3	1	0	106.0	83	24	19	3	26	61
O'Connor, Brian	12-4 0-0	3.76 22 0.00 1	2 22	4 0	0 0	0 0	129.1	120 1	) 69 0	54 0	4 0	61	76
Osteen, Gavin Padua, Geraldo		6.97 9	9	0	0	0	1.2 41.1	59	42	0 32		2 20	2 31
Pickford, Kevin	1-6 0-5	9.97 10		ŏ	Ő	Ö	21.2	38	29	32 24	3 2	20 14	9
Rosengren, John	2-1	7.17 2		Ő	Ő	3	21.2	17	17	17	1	21	24
Sak, Jim	0-1	10.80 7		ő	ŏ	ŏ	5.0	2	9	6	1	13	5
Smith, Brian	3-4	0.99 22		ŏ	ŏ	12	27.1	14	6	3	ó	8	23
Sparks, Steve	6-7	4.77 2			ž	0	109.1	103	66	58	6	54	66
Wimberly, Larry	4-1	6.86 10		Ō	0	Ō	21.0	29	22	16	4	11	25
TOTALS	74-68	4.06 14	42 14	2 16	8	32	1244.	0 122	23 696	561	67	565	856



Adam Hyzdu spent two seasons with the Curve and still holds many of the franchise's hitting records.

# 2001 CURVE (63-79)

PLAYER	AVG	G	AB	R	н	2B	3B	HR	RBI	BB	<b>S</b> 0	SB	CS
Alvarez, Tony	.319 .220 .235 .333 .118 .288	<b>G</b> 67 30	254 109	34 12 18	81 24	16	1		25	9 7	<b>SO</b> 30 37	17	<u>CS</u> 11
Alvarez, Tony Barns, B.J.	.220	30	109	12	24	6	2 3 1	6	25 15 13		37	3	15221505000021
Bass, Jayson	.235	67 7	170	18	40 10	14 1	3	1	13	10	47 7	9 1	5
Brown, Adrian Bruce, Mo	.333	10	30	7	4	1		ň	1	1	11		2
Burton, Darren	.288	85	30 34 299 228	4 36 21 0 53	86	15	0 2 3 0 8 0	0 0 7	2 32 26 2 48	4 23 21	62	0 5 2 0	ĺ
Davis, J.J.	.250 .250	67 2 <u>1</u> 18	228	21	86 57	13	3	4	26	21	79	Ž	5
Doumit, Ryan Evans, Lee	.250	2	4 428	<u>p</u>	1	0 21	Q	0	2	1	1.,	0	Q
Evans, Lee France, Aaron	.248 .250	7	428 4	23	106	0	ð	11 0	48 1	37	116 0	12 0	5
Galvez Randy	188	15	16	2	1	ŏ	ň	1	1	0 0	9	ŏ	ň
Galvez, Randy Green, Scarborough Haad, Yamid	.188 .253	15 27	91	0 2 10	3 23	1	0 0	Ó	6	6	19	10	ŏ
Haad, Yamid	.000	1	3	0	Ω	0	Q	Q	0	õ	0	Q	Q
Haverbusch, Kevin	.261 .258	43 112	153 426	17	40 110	10	0 2 1	1 0 0 2 11	19	5	Ž3 103	1	2
House, J.R.	.200	28	103	0	29	20	1		30 7	5 37 2	22	Ó	1
Langston, Jay Lankford, Derrick	.282 .158	6	19	17 51 9 2 0	29 3 0	10 25 3 1	1	0 0 0	19 56 7 2 0	1	6	ŏ	Ó
Mann, Derek	000	1	3	0	0	0	0	0	0	0	1	0	0 6 1 2 6 2 0 2 0
Martin, Justin Meier, Dan Monahan, Shane	.329 .256 .296	63 97 21	161	20	53	7,	ò	0	13 38 10	14	21 80 12	16	6
Meler, Dan Menahan Shano	.256	97	312 71	43 9	80	14 6	4 1	13 2	38 10	45 4	80	1	1
Paz, Richard	.238	85	248	30	59	15	1	2	30	52	55	7	2
Petérsen, Chris	.210 .214	85 38 17	100	30 7 3	Žĺ	6		4 0 0	30 11	52 17	55 20 5	1	ž
Reid, Justin	.214	17	14	3	53 80 21 59 21 3 91	1	0		0	1	5	0	0
Rivera, Carlos	.234 .071	,111	389	44 0	91	30	0 0 6	10	50	13	<b>7</b> 1	Q	2
Secrist, Reed Skrehot, Shaun	.267	4 117	14 468	61	125	0 30	6	6	45	30	6 63	0 24	15
Smith, Brian	000	2''	1	0	0	Ő	ŏ	ŏ	Π	Ő	1	ō	Ö
Stoner, Mike	.252	42	135	15	0 34 88	0 7_	1	0 6 0 3 4	Ž1 29	0 2 21	21	0 5	3
Washington, Rico	.302	75	291	31	88	17	0	4	29	21 3	49 11	5	5
Wehner, John TOTALS	.252 .302 .228 .228	2 42 75 25 <b>142</b>	135 291 92 <b>4760</b>	10 ) 557	21 1226	3 <b>267</b>	0 38	0 91	8 514	376	1027	4	0 3 5 0 <b>78</b>
PLAYER	<u>W-L</u>	ERA 3.36 2.25 3.86 3.62 18.00 4.24 4.14	<b>G</b> 26 7	<b>GS C(</b> 10 0 0 0	<b>3 SH</b>	<u>0 SV</u>	<b>IP</b> 83.0 8.0	<u>H</u> 74	R	ER 31 2 3 13 2 11	HR	<b>BB</b> 29 3 2 14	<b>SO</b> 73
Alvarado, Carlos Ayers, Mike	5-7 1-1	3.30	40 7 I		ň	Ŭ	83.U 8 N	24 8	46 2 3_	2	6 0	27	6
Bennett, Jeff	Ó-1	3.86		ĭ ŭ	ŏ	ŏ	7.0	8 9 28 3	3	3		2	6
Burnside, Adrian	Ŏ-Ż 0-0	3.62		6 Ö	Ō	0	7.0 32.1	28	15	13	3		32
Burton, Darren	0-0	18.00	1 1	6 0 0 0 3 0 1 0 0 0	0 0 0 0 0	ŏ	1.0 23.1 37.0	3_	15 2 14 22 7	2	0 3 0 3 2 1	1	2
Camp, Shawn	4-0 2-2	4.24	8 27	3 U 1 N	Ŭ	0	23.1	25	14	17	3	8 25	17
Carrásco, D.J. Chaney, Mike	4-0 2-2 0-0	6.75	<u></u> <sup>2</sup> 1	h ŭ	ŏ	1 0	9.1	25 34 18 52	7	17 7	í	8 25 2	2
Chrysler, Clint	4-3 0-0	4.24 4.14 6.75 3.28 4.15 7.91 3.10		$ \begin{array}{cccccccccccccccccccccccccccccccccccc$	ŏ	3	9.1 49.1	52	24 2 34	18		12	6 32 19 35 2 31
Chrysler, Clint Cordova, Francisco	Q-Q	4.15	1	1 0	Ŭ O O	30 0 50 0	4.1 33.0 20.1 25.1 86.0	6 40 12	2	18 2 29 7	Q	1	4
Diorio, Mike	1-4	7.91	18 17 7	Ö	U	P	33.0	40	34 7	29	5	19 7	14
Donaldson, Bo France, Aaron	3-1 1-2 5-6	5.10	<sup>1</sup> / <sub>7</sub>	D 0 5 0	Ŭ O O	0	20.1	36	19	16	2	10	17
Galvez, Randy	5-6	5.68 3.45	15	ĭs ŏ	ŏ	ŏ	86.0	93	40	16 33	3	22	45
Garcia, Mike	2-0	0.45	15 18	0 0	Õ	4	20.0	15	1	1	Ō	4	15
Gonzalez, Mike	5-4 2-5 3-4 1-2 1-1	0.45 3.71 3.38 4.03 4.83 5.40 4.05	14 10	14 1 10 0	1 0	4 0 0	87.1 50.2	36 93 15 81 30 59 38 19	38 23 32 20 13 38 3 3 14	36 19 23 17 12	305243051	4 36 39 17	4 14 27 45 5 66 23 14 55 310
Grabow, John Guy, Brad	3-4	3.30 / N3				4	51.1	59	32	23		17	30
Lonez Jose	ĭ-2	4.83	6		0 0 0	4 0	51.1 31.2 20.0	38	20	17	3 3 0	11	23
Manzueta, Roberto	1-1	5.40	6 12 19 2 10	0 0		0	20.0	19	13	12	0	11	<u>14</u>
McDade, Neal	2-5 0-2 0-1	4.05	19	9 Q	0 0 0	0 0	73.1	85 5 17	38	33 1	3 0 5	24	55
Mulholland, Terry Padua, Geraldo	0-2	3.00 9.69	in i	ĥ Ň	ň	ŏ	2.1 13.0	17	3 14	14	5	6	10
Pavlovich, Tony	0-3	3.86 9.69 2.98	31 1	ŏ ŏ	ŏ	Ĭ2	42.1 1.0	38 0	15	14	Õ	Ĭ3	
Paz. Rich	1-0	0.00	1 (	0 Q	Ŭ O O	Q	1.0	0	0	0	Ō	1	Q
Phillips, Jason	0-1	10.00		1 0		Ŏ	9.0	18	11	10	Õ	4	4
Reid, Justin Rodriguez, Frank	5-5 0-0	2.54	7 1		1 0	0 0	110.0 9.1	104	38	31 5	5 0	14	70 5
Schmidt, Jason	0-0	4.82 0.96	17 7 3 2 7	16 1 0 0 3 0 0 0 0 0	0	ŏ	9.1	9 7	6 1	1	ŏ	8 1	26 0 4 70 5 17
Silva, Jose	0-0	0.00	2 i	ŏ ŏ	Ŏ	Ō	1.1	2 3 31	0	Ó	ñ	1	2
Smith, Brian	1-0	0.00	2 1		Q	Õ	41	3.	Ŏ	Ō,	Ŭ 2	0	3
Sparks, Steve	1-4 5-7	3.76	2/	61 150	Ŏ	Ŭ 1	38.1	31	19	16	2	25 28	32
Spurling, Chris Wehner, John	5-7 0-1	3.11 11.57	2 1	0 0	0	Ó	2.1	5	3	16 42 3 17	Ó	1	2
Williams, David	5-2	2.61	9	8 1 7 0	Ō	ŏ	121.2 2.1 58.2	<b>4</b> 5	3 3 17	Ĭ7	8 7	12	39
Wimberly, Larry	<u>3-2</u> 63-79	4.17 3.73	24 '		0	0	69 N	75	36 57 613	32 516	7	18 <b>430</b>	2 3 32 63 2 39 43 <b>872</b>
TOTALS	63-79	3.73	142	142 4	Š	30	1245.	2 12	613	516	83	430	872





Curve

**HISTORY\RECORDS** 



HISTORY\RECORDS

# 2002 CURVE (72-69)

PLAYER	AVG	G	ΔB	R	н	2B	3B	HR	RBI	BB	<b>SO</b>	SB	CS
Alvarez, Tony	.318	125	<b>AB</b> 507	<b>R</b> 79	161	<b>2B</b> 37	1	15	59	27	71	29	<u>CS</u> 18
Benson, Kris	.000	1	2	ó		ŏ	ò	Ó	ŏ	ō		ō	Ő
Brown, Jason	.170		47	3	0 8	5	ŏ	ŏ	5	5	2 21	ŏ	ŏ
Burnside, Adrian	.238	33	21	2	5	ŏ	ĭ	ŏ	3	ŏ	7	ŏ	ŏ
Caruso, Joe	.250	47	148	19	37	5	2	3	20	8	16		3
Chrysler, Clint	.230	51	3	ò'	2	ŏ	2 0	ŏ	0	ŏ	0	3 0	ŏ
Davis, J.J.	.287	101	348	51	100	17	3	20	62	33	101	7	4
Derosso, Tony	.192	72	182	22	35	5	4	8	33	27	48	2	ō
Garrett, Shawn	.290	131	489	71	142	24	8	11	33 73	33	88	19	6
Gonzalez, Mike	.357	16	14	1	5	ō	ŏ	0	1	Ő	4	ο,	ŏ
Grabow, John	.133	28	15		2	ŏ	1	ŏ	i	2	4	ŏ	ŏ
Guy, Brad	.000	26	4	2 0	Ó	ŏ	ó	ŏ	ó	Ó	2	ŏ	ŏ
Haverbusch, Kevin	.292	35	130	18	38	7	ŏ		Ĭ6	4	2 21	4	2
House, J.R.	.264	30	91	9	24	6	ŏ	5 2 3	11	13	21	ō	ō
King, Brad	.264	45	129	28	34	4	ŏ	ζ.	12	30	24	ĭ	ĭ
Lemonis, Chris	.000	6	17	1	õ	ō	ŏ	ŏ	0	2	1	i	ò
Lopez, Jose	.250	11	4	i	1	ŏ	ŏ	ŏ	ŏ	ō	i	ó	ŏ
McDade, Neal	.000	49	6	ó	ó	ŏ	ŏ	ŏ	ŏ	ĭ	3	ŏ	ŏ
Meadows, Randy	.126	48	ĭ11	16	14	2	ŏ	2	8	6	29		ĭ
Meier, Dan	.245	78	237	27	58	10	2	6	33	23	66	2	3
Montgomery, Matt	-	44	0	ō'	Ő	Ó	ō	ŏ	Ő	Ō	Ő	2 2 0	ŏ
O'Connor, Brian	.250	24	8	ŏ	2	ŏ	ŏ	ŏ	ŏ	2	1	ŏ	ŏ
Pachot, John	.262	94 94	321	31	84	29	ŏ	3	44	6	31	1	ŏ
Reid, Justin	.182	25	22	31 2	4	ō'	1	ŏ	1	ŏ	8	ó	ŏ
Rios, Armando	.000	1	2	ō	õ	ŏ	ò	ŏ	ò	1	ŏ	ŏ	ŏ
Rivera. Carlos	.302		494	67	149	28	2	22	84	27	75	1	ĭ
Rodriguez, Victor	.293	61	188	67 29	55	6	2 0	22 3	20	<i>5</i> ′	75 20	3	ó
Sefcik, Kevin	.308		467	69	144	32	2	2	51	44	42	12	8
Shaffar, Ben	.000	18	9	ŏ,	0	0	ō	ō	Ő	0	7	0 <sup>2</sup>	ŏ
Skrehot, Shaun	.240	80	312	40	75	15	3	2	25	23	60	9	4
Spurling, Chris	.250	52	4	õ	1	1	ŏ	ō	õ	ō	3	ó	ō
Vogelsong, Ryan	.200	8	5	1	1	ò	ŏ	ŏ	Ő	ŏ	1	ŏ	ŏ
Washington, Rico	.223	112	359	53	80	ĭ1	3	8	34	60	66	3	4
Weichard, Paul	.000	1	1	Ő	0	o'	ŏ	ŏ	0 0	0	1	ŏ	ō
Wimberly, Larry	.000		4	ŏ	ŏ	õ	ŏ	ŏ	ŏ	ŏ	4	ŏ	ŏ
TOTALS	.268	26 141	<b>4</b> 703	642	1261	244	33	Ĭ15	596	386	849	99	55
				•							•		
PLAYER	W-L	ERA Q	; <u>Ģ</u>				<u>IP</u>	<u>H</u>	R	ER	HR	BB	<u>S0</u>
Benson, Kris	1-0	1.29 1	1	0	0	Ő	7.0	5	1	1	1	0	7
Burnside, Adrian	6-9	4.55 3	2 23		0	0	130.2	120		66	18	67	122
Chrysler, Clint	3-2	3.97 5	1 0	0	0	3 3	56.2	55	29	25	7	21	26
Deschenes, Marc	0-0	3.00 3	0	0	0		3.0	3	1	1	0	0	4
Dougherty, Jim	1-1	5.06 7		0	0	0	10.2	13	6	6	1	7_	5
Gonzalez, Mike	8-4		6 16		0	0	85.1	77	38	36	4	47	82
Grabow, John	8- <b>13</b>		8 27		1	0	146.1	181		89	10	47	97
Gravelle, Nick	0-0	18.00 1		0	0	0	1.0	3_	2	2	1	0	0
Guy, Brad	3-2		6 5	1	1	1	76.2	87	31	27	7	16	40
Looney, Brian	0-0	1.17 4		0	0	0	7.2	5	1	1	1	1	3
Lopez, Jose	0-2		0 4	0	0	0	21.1	30	20	16	2	7	8
McDade, Neal	8-3		9 0	0	0	3	78.1	85	36	34	11	16	51
Meadows, Randy	0-0	0.00 1		0	0	0	1.1	2	0	0	0	0	0
Montgomery, Matt	3-0		4 0	0	0	3	66.1	62	32	31	3	26	50
O'Connor, Brian	5-7		4 14		1	Q	85.1	86	50	48	6	50	53
Palma, Rick	1-1		0 0	0	0	Q	10.0	12	2	2	0	3	10
Pavlovich, Tony	0-0	13.50 1		0	0	0	1.1	4	2	2	0	0	0
Reid, Justin	<u>11-</u> 8	4.33 2	5 25	1	0	0	153.2	151		74	21	28	108
Shaffar, Ben	8-7		8 18		0	0	111.1	110		39	6	40	97
Spurling, Chris	4-3		1 0	0	0	20	70.0	54	18	17	8	12	60
Vogelsong, Ryan	1-5	5.56 8		Ő	Q	Q	43.2	47	27	27	5	10	35
Wimberly, Larry	1-2		<u>6 0</u>	0	0	1	53.1	49	25	24	4	18	36
TOTALS	72-69	4.19 1	41 14	1 5	9	34	1221.0	D 124	41 618	568	116	416	894



# 2003 CURVE (78-63)



PLAYER	AVG	G	AB	R	н	2B	3B	HR	RBI	BB	S0	SB	CS
Burns, B.J.	.184	22	38	3	7	0	0	0	2	4	11	0	2
Bonifay, Josh	.285	114	386	51	110	30	0	11	56	39	106	1	4
Caruso, Joe	.196	83	224	28	44	6	0	2	29	28	43	3	1
Castillo, Jose	.287	126	498	68	143	24	6	5	66	40	81	19	10
Duffy, Chris	.273	137	494	84	135	23	6	1	42	44	78	34	12
Garrett, Shawn	.288	124	468	68	135	29	6	13	67	36	96	20	7
Heintz, Chris	.258	78	271	28	70	12	4	2	26	19	24	0	0
House, J.R.	.333	20	63	12	21	6	0	2	11	5	11	0	0
Navarrete, Ray	.256	92	285	32	73	20	1	5	35	15	40	1	5
Nicholson, Kevin	.294	114	405	63	119	31	5	7	45	41	44	8	8
Paulino, Ronny	.226	46	159	19	36	6	1	6	19	12	35	0	2
Perry, Chan	.285	109	386	46	110	24	1	7	63	28	38	4	2
Roneberg, Brett	.281	125	442	60	124	29	4	10	61	40	56	12	6
Sadler, Ray	.264	14	53	8	14	5	0	1	7	3	16	0	0
Shelton, Chris	.279	35	122	17	34	10	1	Ó	14	8	23	õ	ĩ
Skrehot, Shaun	.276	89	304	41	84	15	3	1	33	27	48	12	7
Snusz, Chris	.053	6	19	0	1	0	Ō	Ó	0	0	6	0	Ó
TOTALS	.270	141	4739	636	1278	274	38	73	583	397	811	114	67
PLAYER	W-L	ERA	G	GS C	G SH	0 SV	IP	н	R	ER	HR	BB	S0
Bennett, Jeff	4-4	2.72	33 2	2 0	0	1	59.2	45	22	18	2	23	62
Bonifay, Josh	0-0	9.00	1 (	) ()	0	0	1.0	2	1	1	0	0	0
Borner, Brady	3-2	3.96	17 (	) (	0	0	25.0	24	11	11	4	10	19
Brooks, Frank	0-0	7.71		) (	0	0	2.1	3	2	2	1	0	4
Burnett, Sean	<b>14</b> -6	3.21	27	<b>27</b> 2	1	0	159.2	158	60	57	2	29	86
Camp Shawn	0-2	4.34	18 (	) (	0	0	29.0	26	14	14	2	11	35
Caruso, Joe	0-0	0.00	1 (	) ()	0	0	2.0	1	0	0	0	2	1
Chrysler, Clint	2-1	10.46	16	10	0	0	26.2	43	33	31	4	18	14
Connolly, Mike	7-8	3.39	25 2	23 0	0	0	127.1	123		48	10	38	90
Fordham, Tom	5-2	3.17	13 1	12 0	0	0	71.0	71	27	25	5	18	59
Gonzalez, Mike	0-0	1.23	5 (	) ()	0	1	7.1	4	1	1	1	2	10
Grabow, John	6-1	3.36	24 9	70	0	0	83.0	87	34	31	9	19	73
Guy, Brad	1-2	5.79		10	0	0	14.0	16	9	9	0	2	9
Jacobsen, Landon	9-11	2.93	27	<b>27</b> 1	0	0	162.2	156		53	11	40	80
Johnston, Mike	6-2	2.12	46 (	) (	0	7	72.1	49	17	17	4	27	65
Martinez, Anastacio	0-0	2.25	3 (	) (	0	0	4.0	6	1	1	1	1	1
McDade, Neal	1-6	2.72	38 (	) (	0	4	72.2	75	32	22	5	18	48
Oquendo, Ian (Snell)	4-0	1.96	6 6	50	0	0	36.2	36	13	8	2	10	23
Ozias, Todd	2-2	1.62	51 (	) (	0	21	61.0	47	14	11	2	17	52
Palma, Rick	6-5	3.67	35 5	50	0	0	68.2	70	35	28	3	24	61
Shaffar, Ben	1-3	4.48	13	11 0	0	0	64.1	68	38	32	3	20	50
Snell, Ian	4-0	1.96	6 0	5 0	0	0	36.2	36	13	8	2	10	23
Van Benschoten, John	7-6	3.69		17 1	0	0	90.1	95	46	37	5	34	78
TOTALS	78-63	3.32	141	141 4	10	35	1240.	2 120	)5 525	457	76	363	920




**HISTORY/RECORDS** 



HISTORY\RECORDS


# 2004 CURVE (85-56)

	41/0	•	4.5			0.0	0.0		DDI		60	6.0	-
PLAYER Bonifay Josh	AVG 277	<b>G</b> 96 39 19 26 21 41	<b>AB</b> 343 13 12	<b>R</b> 52	<u>н</u> 95	2B 16	3B	HR 19	<b>RBI</b> 76	<b>BB</b> 40	<u>\$0</u>	<u>5</u>	<u>CS</u>
Bonifay, Josh Borner, Brady	.277 .077	39	13	1	1	Ó	0 0	o'	76 0	1	96 2 4	5 0	ó
Bradley, Bobby	.250	ĬŚ	1Ž	1	3 3 0 24	ŏ	0	ŏ	Ĭ	Ó	4	ŏ	0
Bullington, Bryan	.136	26	22 3	1	3	0	0	0	0	0	7	0	0
Candelario, Eddi	.000	21	3	Q,	Q,	0 2	0 0 3	Q	0_	0	1	0 2	0 0 0
Chaves, Brandon Cockrell, Michael	.222	41	108	16	24	2	3	1	15	19	20	2	0
Cockrell, Michael	.154 .000	81	13 12	0 0	20	0 0	0 0	0	1 0	Q	4 8	0	0 0
Connolly, Mike Cortes, Jorge	.281	8 21 37 23 97	139	17	39	8		6	19	13	24 24	ŏ	1
Crudale. Mike	333	23	3	ο΄	1	ŏ		ŏ	oʻ	1	1	ŏ	'n
De Caster, Yurendell	.279	97	330	54	92	Ĭ8	ĭ	Ĭ5	<b>4</b> 2	ż2	78	Ă	0 2 1
De La Rosa Tomas	.279 .333 .279 .333 .262	8	18	3	6	1	0	1	4	1	2 49 77 5	1	
Doumit, Ryan Duffy, Chris Duke, Zach Eldred, Brad	.262	67	221 453	31 84	58	20 23	Q	10	34	21 33	<u>49</u>	0	1
Duffy, Chris	.309	113	453	84	140	23	6 0	8	41	33	27	30	8 0
Eldred Brad	.125	7 20	8 1/7	1	41	9	0	0 17	0	0 6	5 51	0	0
Evans, Tom	.279	39 33 15	147 120	24 25 0	41 37	9	1	4	60 22 1	18	51 20 3_	4	1
Jacobsen, Landon	.100	ĬŠ	10	ō	ĭ	Ó		ō	1	ò	3	ō	ò
Keppinger, Jeff	.334	82	323	45	108	17	2	1	33	27	17	10	6
Lorraine, Ándrew	.000	6_	1	0	Q	Q	2 0 0	0	Õ	Ō	Q	Q	6 0 0 7
Lundquist, Dave	.000	15	0	Ō	Ō	0	Ŭ	Ŏ	Ō	0	Õ	Ō	Û
McDade, Neal	.111	32	215	1 <b>93</b>	1	0 <b>40</b>	ò	0 8	0 73	0 48	4 62	0 31	ų
McLouth, Nate Mendez, Donaldo	.322 .132	133	515 76	73	<b>166</b> 10	5	4 0	õ	3	40 6	22	0	1
Miller, Jeff	.000	32 133 23 52 20 50 77	4	ń	ń.	ŏ	ŏ	ŏ	ŏ	ŏ	22	ŏ	'n
Moriarty, Mike	.303	žõ	66	Ĭ7 15	20 31 56_	9	ŏ	ŏ	6	Ĭ1	2 13	ĭ	0 0 0
Navarrete, Ray	.238	50	66 130	15	31	5	1	Ŏ 2 4	17	11	20	0	Ō
Nicholson, Kevin	.217	77	258 369	28 54	56_	13 23	2 2 0	4_	36 60 0	23 32	20 37 62	2 3 0	0 2 0 0
Paulino, Ronny	.285	99	369	54	105	23	2	15	60	32	62	3	2
Pena, Rodolfo	.500 .000	1	4	0 1	2 0	0 0		0 0	0	0 1	1	0	Ŭ
Peterson, Matt Sadler, R <u>ay</u>	.268	120	429	41	115	25	1	20	72	23	2 89	16	6
Serrano, Elio	.500	120 45	2'	61 2	1	Ž5 0	ò	ō	Ó	ō	ŏ	ò	60002000 0020000
Shaffar, Ben	.000	8	1	Π	Ó	0 2 12	Ō	Ō	Ō	Ō	Ō	Ō	Ō
Sheldon, Scott	.183 .263	18 67	60	5 33	11	2	0	1	9	6_	14	1 5	Q
Skrehot, Shaun	.263	67	243		64	12	1	1	16	15	24	5	2
Snell, Ian	.143 .183	26	14 120	1 11	2 22	0 4		0	ļ	9	6 29	0	Ŭ
Snusz, Chris Stein, Blake	.000	26 36 36	120	o'	õ	0		ŏ	6	7	1	ŏ	ň
Thomas Gary	226	30	93	13	21	8	2	2	8	9		ŏ	ŏ
Thomas, Gary TOTALS	.226 <b>.272</b>	141	93 <b>4695</b>	697	1279	Ž70	2 28	135	<b>č</b> 56	400	14 <b>871</b>	Ĭ15	<u>3</u> 9
PLAYER	W-L	FRA	G G	5 C(	S SH	o sv	<b>IP</b> 35.2 3.1 3.2 100.1	н	R	FR	HR	BB	<b>S</b> 0
Agamennone, Brandon	3-1	<b>ERA</b> 4.29 0.00	20 0	0	<u>3 SH</u>	0 <u>sv</u> 0	35.2	H 36 2 7	<b>R</b> 18	<b>ER</b> 17	4 0	12	<b>SO</b> 39 3
Alcala, Jason	1-0	0.00	1 0	0	0	0	3.1	2	Q	0		0	3
Bimeal, Matt	<u>i</u> -Õ	12.27	3 0	Q	Q	Õ	3.2	7	5,	5	1	0	5
Borner, Brady Bradley, Bobby	5-6 5-4	5.47 3.11	3 0 39 9 19 19	, Õ	0 0	1 0	100.1	120 85	16	61 35	17 8	30 41	5 62 78
Bullington, Bryan	12-7	4.10	26 26	ŏ	ŏ	ň	145.0	160	42	66	18	41	100
Candelario, Eddi	0-1	4.84	26 26 21 0 21 21 23 0 9 9	ŏ	ŏ	0 2 0 2 0 1	35.1	31	5 76 42 77 21 65 23 11	66 19	5	47 17 41	34
Connolly, Mike	8-7	4.84 4.71	21 ž1	ŏ	ŏ	Ō	35.1 112.2	31 124	65	59 21 9	ĬO	41	34 103
Crudale, Mike	1-0	5.67	23 Q	0	Q	2	33.1	35	23	21	5	22 10 13 23	24 36 10 47 7
Duke, Zach	5-1	1.58 5.28	9 9	Q	Q	Q	51.1	41 12	11	2	5 2 0	10	36
Harts, Jeremy	<u>0</u> -2	5.28	9 0 15 14	0	0	1	15.1	12	12	9	Ŭ	13	10
Jacobsen, Landon Lorraine, Andrew	5-2 0-0	4.99 0.00	15 14 6 0	+ 0 0	0 0	0	70.1 7.1	83	46 0	39 0	Ő	1	4/
Lundquist, Dave	3-2	575	ĭ5 Ŭ	ŏ	ŏ	ŏ	20.1	21	13	13	2	8	15
McDade, Neal	8-1	3.36	15 0 32 7 52 0 2 0 7 7	ŏ	0	1	85.2	4 21 70 48	13 35 25 0	13 32 22 0 25 3 35	8 0 2 7 8 0 7	Ž6	15 53 79
Miller, Jéff	5-4	3.36 2.91 0.00	32 7 52 0	Ō	Ō	18	85.2 68.0	48	ŽŠ	ž2	8	26 28 3 22	<b>7</b> 9
O'Brien, Patrick	1-0	0.00	2 0	0	Ō	0	4.1	1	0	0	Q	3	1
Peterson, Matt	3-2	6.25		Q	Q	Q	36.0	36	Ž5	25	7	22	29
Reid, Justin	0-1 3-5	9.00 5.63	1 1 45 0	0	0 0	0 14	3.0 56.0	6 73	4 44	చ 25	11	3 15	1 39
Serrano, Elio Shaffar, Ben	3-5 0-1	5.63 7.40	45 U 8 2	0	0	014	20.2	28	20	35 17	4	10	39 23
Sheldon, Scott	0-0	0.00	ĩố	ŏ	ŏ	ŏ	0.1	1	0	0	ð	0	0
Snell Ian	11-7	3.16	26 Ž6	, ă	2	0	151.0	147	54	53	Ĭ6	40	142
Stein, Blake	5-2	3.52 4.16	36 0	0	0	7	61.1	51	27	24 565	6	25 <b>438</b>	62 992
TOTALS	85-56	4.16	141 14	1 <u>3</u>	11	46	1222.2	2 122	3 644	565	Ĭ40	438	992



# 2005 CURVE (76-66)

PLAYER         AVG         G         AB         R         H         2B         3B         HR         RBI         BB         SO         SB         CS           Bautista, Jose         283         117         445         63         126         27         1         23         90         48         101         7         3           Bonity, Josh         233         376         53         106         22         3         25         77         33         101         6         1         7         33         100         6         1         10         6         1         10         6         1         10         6         1         10         10         6         1         10         10         6         1         10         10         11         0         0         10         10         10         10         10         10         10         11         10         0         10														
Bautista, Jose       283       117       245       63       126       27       1       23       900       48       101       7       3         Boeve, Adam       288       47       160       24       46       9       1       5       23       22       54       5       2         Boritay, Josh       282       103       376       52       123       22       54       5       2       32       57       7       33       110       0       1         Chaves, Brandon       215       52       172       20       37       6       2       0       8       16       38       2       2       Chaves, Brandon       215       52       11       11       0       0       7       10       10       6       2       2       10       7       11       10       0       1       1       10       0       11       10       0       11       10		AVC	G	٨R	D	н	2B	2B	μр	DRI	RR	50	CR	20
Boeve, Adam         288         47         1 60         24         46         9         1         5         23         22         54         5         2           Bonifay, Josh         .282         103         376         53         106         22         3         25         77         10         10         6         2           Chaves, Brandon         .215         52         172         20         37         6         2         0         8         32         2           Chaves, Brandon         .267         8         30         4         8         4         0         1         7         1         11         0         0           Clark, Howie         .373         31         110         15         41         3         0         2         13         14         37         45         7         6         2         14         12         10         46         8         2         1         1         0         1         1         5         2         1         1         0         1         1         5         3         1         1         0         1         1         1         1														
Bonifay, Josh         .282         103         376         53         106         22         3         25         77         33         110         0         1           Buttler, Vic         313         25         172         20         37         6         2         0         8         16         38         2         2           Chaiffredo, Paul         .267         8         30         4         8         4         0         1         7         1         11         0         0           Cortes, Jorge         .257         110         165         41         3         0         2         13         19         5         2         1           Davis, Raja         .281         123         499         82         140         22         5         4         34         43         76         45         1           Eldred, Brad         .333         21         86         263         27         70         14         0         7         34         35         63         0         1           Weath, Matt         .333         2         3         1         1         0         0         0		288					6		5	23	22		5	2
Buttlef, Vic 313 25 83 15 26 3 1 0 7 10 10 6 6 2 Chaves, Brandon 215 52 172 20 37 6 2 0 8 16 38 2 2 Chaiffredo, Paul 267 8 30 4 8 4 0 1 7 1 11 0 0 Clark, Howie 373 31 110 15 41 3 0 2 13 19 5 2 1 Davis, Rajaï 281 123 499 82 140 22 5 4 34 43 76 45 9 Eldred, Brad 33 21 84 22 28 6 0 3 15 55 5 1 91 8 3 Guzman, Javier 278 99 338 62 94 24 3 15 55 5 1 91 8 3 Guzman, Javier 203 68 263 27 62 9 1 3 24 10 46 8 5 Guzman, Javier 203 68 263 27 62 9 1 3 24 10 46 8 5 Lee, Taber 203 24 79 8 16 2 1 2 10 7 13 1 0 Lytle, Chaz 33 3 2 3 2 1 1 0 0 1 1 5 5 2 0 Matdonado, Carlos 252 82 278 27 70 14 0 7 34 35 63 0 1 Meath, Matt 333 2 3 2 1 1 0 0 0 1 1 0 0 0 Metededer, Stott 323 5 1 0 0 0 1 1 0 0 0 Metededer, Stott 323 5 1 0 0 0 1 1 0 0 0 Metededer, Stott 323 5 1 0 0 0 1 1 0 0 0 Metededer, Stott 323 5 1 0 0 0 1 1 0 0 0 Paulino, Ronny 292 43 168 24 49 6 0 6 20 15 30 3 0 Sanuez, Chris 225 7 17 1 4 4 0 0 7 3 4 35 63 0 1 Metath, Matt 33 2 3 5 1 17 2 5 23 17 5 4 4 4 Snusz, Chris 258 22 66 5 17 3 0 1 1 4 13 0 0 Sanuez, Chris 258 21 66 5 17 3 0 1 1 1 4 13 0 0 Stansberry, Craig 238 116 421 62 100 22 11 18 67 44 114 14 5 Snusz, Chris 257 7 17 1 4 4 0 0 0 1 1 3 4 0 0 Stansberry, Craig 238 116 421 62 100 22 11 18 67 44 114 14 5 Snusz, Chris 257 7 17 1 4 4 0 0 0 1 1 3 4 0 0 Stansberry, Craig 238 116 421 62 100 22 11 18 67 44 114 14 5 Stansberry, Craig 238 116 421 62 100 22 11 18 67 44 114 14 5 Stansberry, Craig 238 116 421 62 100 22 11 18 67 44 114 14 5 Stansberry, Craig 238 116 421 62 100 2 0 1 1 3 40 0 0 Stansberry, Chris 257 9 17 1 0 0 0 0 77 6 33 26 5 15 59 Cappe, Mat 0-2 270 17 0 0 0 0 7 200 21 8 6 2 15 5 15 5 Cappe, Mat 0-2 326 11 0 0 122 114 50 46 152 6 4 184 Johnson, James 5-4 333 31 1 0 0 0 1 231 21 14 10 1 11 23 Johnson, James 5-4 333 31 1 0 0 0 0 2 26 5 5 0 0 1 0 Stansberry, Chris 2.260 75 4 17 0 0 0 0 75 20 22 8 8 19 74 8 7 Madolm, Paul 6-2 320 16 16 0 0 0 1226 124 32 29 5 26 75 Matrim, Greg 0 1 166 0 0 0 1232 104 61 52 6 4 18 4 Johnson, James 5-4 333 31 1 0 0 0 0 0 22 6 12 6 32 92 9 5 26 75 Matrim,										77	22			1
Chiaffredo, Paul       267       8       30       4       8       4       0       1       7       1       11       0       0         Clark, Howie       273       31       110       15       41       3       0       2       13       19       5       2       1         Cortes, Jorge       259       110       363       50       94       18       1       6       49       49       81       2       1         Davis, Rajai       281       123       49       82       140       22       5       4       34       43       76       45       9         Evans, Tom       278       97       38       62       94       4       3       15       55       51       91       8       3         Guzman, Javier       203       24       79       8       62       1       3       24       0       1       1       0       6       2       0       1       4       8       3       3       1       0       1       1       0       0       0       1       4       1       1       1       0       0       0	Buttler Vic													2
Chiaffredo, Paul       267       8       30       4       8       4       0       1       7       1       11       0       0         Clark, Howie       273       31       110       15       41       3       0       2       13       19       5       2       1         Cortes, Jorge       259       110       363       50       94       18       1       6       49       49       81       2       1         Davis, Rajai       281       123       49       82       140       22       5       4       34       43       76       45       9         Evans, Tom       278       97       38       62       94       4       3       15       55       51       91       8       3         Guzman, Javier       203       24       79       8       62       1       3       24       0       1       1       0       6       2       0       1       4       8       3       3       1       0       1       1       0       0       0       1       4       1       1       1       0       0       0		215	2J	172	20	20						20	2	2
$\begin{array}{c c c c c c c c c c c c c c c c c c c $	Chiaffrada Daul													2
$\begin{array}{cccccccccccccccccccccccccccccccccccc$					4		4						2	
Davis, Rajař.28112349982140225434444376459Eldred, Brad.3332184222860132782511Evans, Tom.2789933862942431555519183Guzman, Javier.23668263276291324104685Lee, Taber.2176233510011520Maldonado, Carlos.522822782770140734356301Mercedes, Victor.326124371421262500Neuberger, Scott.26310381100041700Paulino, Ronny.292.2356513300231200Stansberry, Craig.2381642160101163303060456Wilson, Andy.2357.7140013400TOTALS.263.14248016711262236381416174851081 <t< td=""><td></td><td>.373</td><td></td><td></td><td>50</td><td></td><td>10</td><td></td><td>2</td><td>13</td><td>17</td><td>01</td><td>2</td><td></td></t<>		.373			50		10		2	13	17	01	2	
Eldred, Brad.333.21.84.22.28.6.0.13.27.8.25.1.1Evans, Torm.278.99.33.82.94.24.3.15.55.51.91.8.3Euran, Javier.203.24.79.8.16.2.1.2.10.7.13.10Lytle, Chaz.217.6.23.3.5.1.0.1.1.5.2.0Matdonado, Carlos.252.22.278.27.70.14.0.0.1.1.5.0.0Meath, Matt.333.2.3.2.1.1.0.0.1.1.0.0.0Neuberger, Scott.264.12.43.7.14.2.1.2.6.2.5.0.0Paulino, Ronny.292.23.56.5.1.3.0.2.3.12.0.0Sdaler, Ray.244.62.209.3.51.17.2.5.3.30.0.0Stansberry, Craig.238.238.16.22.10.22.11.18.67.44.114.14.5Thompson, Rich.257.94.346.58.9.11.5.3.30.60.45.6Ortals.263.142.4801.67.12.86	Davis Paiai												<u>_</u>	
Evans, Tom2789933862942431555519183Guzman, Javier23668263276291324104685Lee, Taber20324798162121071310Lytle, Chaz21762335100115200Matdonado, Carlos252282782770140734356301Mercedes, Victor326124371421262500Neuberger, Scott263103811000041700Paulino, Ronny29243168244960620153030Sadler, Ray.244622092351172523175444Snusz, Chris.258.258165173111413100Stansberry, Craig.23811642162100221118671553303060456Wilson, Andy.235.7171400 <td></td> <td></td> <td></td> <td></td> <td></td> <td></td> <td></td> <td></td> <td></td> <td>34 27</td> <td></td> <td></td> <td></td> <td></td>										34 27				
Guzman, Javier       236       68       263       27       62       9       1       3       24       10       46       8       5         Lee, Taber       203       24       79       8       16       2       1       2       10       7       13       1       0         Matdonado, Carlos       .252       82       278       27       70       14       0       7       34       35       63       0       1         Meath, Matt       .333       2       3       2       1       1       0       0       1       1       0       0       0         Mercedes, Victor       .326       12       43       7       14       2       1       2       6       2       5       0       0         Paulino, Ronny       .292       43       168       24       49       6       0       6       20       15       30       3       0       0       23       17       24       4       4       4       4       4       4       4       5       33       14       14       14       14       14       14       5       33 <t< td=""><td></td><td>.333</td><td>60</td><td></td><td>22</td><td></td><td>24</td><td></td><td>15</td><td>55</td><td></td><td>2J 01</td><td></td><td></td></t<>		.333	60		22		24		15	55		2J 01		
Lee, Taber.20324798162121071310Maldonado, Carlos.252.82.278.27.701407.34.35.6301Meath, Matt.333.2.3.2110011000Mercedes, Victor.326.12.43.71421262500Neuberger, Scott.263.10.381.1000041.700Paulino, Ronny.292.23.56.5.13.3002.3.1200Sadler, Ray.244.62.209.23.51.17.30141300Stansberry, Craig.238.116.421.62.100.22.111.8.67.44.114.14.5Thompson, Rich.257.263.142.4801.671.263.38141.617.4851081155.46PLAYERW-LERAGGSCGSHOSV.77.22.21.813.90Candelario, Eddi.3-4.312.13.10.0.77.22.21.8.15.59Candelario, Eddi.3-4.312.13.10.0 <t< td=""><td></td><td></td><td></td><td></td><td></td><td></td><td></td><td></td><td></td><td></td><td></td><td></td><td></td><td>5</td></t<>														5
Lytic, Chaz2176233510011520Maldonado, Carlos2522822782770140734356301Meath, Matt.333232110011000Mercedes, Victor.326124371421262500Paulino, Ronny.29243168244960620153030Raymundo, Gregg.2322356513300231200Sadler, Ray.244622092351172523175444Stansberry, Craig.23811642162100211186744114145Thompson, Rich.2579434658891153303060456Wilson, Andy.23571714000134000Candelario, Eddi.342480000075.076332651559Candelario, Eddi.341130007722186		203			á'				2					ň
$ \begin{array}{c ccccccccccccccccccccccccccccccccccc$				23	3 3		1		ń					
Meath, Mati.333232110011000Mercedes, Victor.326124371421262500Paulino, Ronny.29243168244960620153030Raymundo, Gregg.2322356513300231200Sadler, Ray.244622092351172523175444Snusz, Chris.258.22866517301141300Stansberry, Craig.238116421621002211186744114145TOTALS.2579434658891153303060456Wilson, Andy.23571714000134000TOTALS.2631424801671126223638141617485108115546PLAYERW-LERAGGSCGSHOSYIPHRERHRBB50Candelario, Eddi3-43.12130075.077323265<				278	27								ñ	
Neuberger, Scott.2631038110000041700Paulino, Ronny.29243168244960620153030Raymundo, Gregg.2322356513300231200Sadler, Ray.244622092351172523175444Snusz, Chris.258.22665173011411414145Stansberry, Craig.238116421621002211186744114145Tompson, Rich.25794346588911533030604556Wilson, Andy.23571714000134000TOTALS.2631424801671126223638141617485108115546PLAYERW-LERAGGSCGSHOSVIPHRERHRBBSOCaapes, Matt0-22.7017000750.76332651559Caapes, Matt0-22.7017000720.<					2									
Neuberger, Scott.2631038110000041700Paulino, Ronny.29243168244960620153030Raymundo, Gregg.2322356513300231200Sadler, Ray.244622092351172523175444Snusz, Chris.258.22665173011411414145Stansberry, Craig.238116421621002211186744114145Tompson, Rich.25794346588911533030604556Wilson, Andy.23571714000134000TOTALS.2631424801671126223638141617485108115546PLAYERW-LERAGGSCGSHOSVIPHRERHRBBSOCaapes, Matt0-22.7017000750.76332651559Caapes, Matt0-22.7017000720.<			12	43	5							š		
Paulino, Romy $.292$ $.43$ $168$ $24$ $49$ $6$ $0$ $6$ $20$ $15$ $30$ $3$ $0$ Raymundo, Gregg $.232$ $23$ $56$ $5$ $13$ $3$ $0$ $0$ $2$ $3$ $12$ $0$ $0$ Sadler, Ray $.244$ $62$ $209$ $23$ $51$ $17$ $2$ $52$ $31$ $1$ $4$ $4$ $4$ Snusz, Chris $.258$ $22$ $66$ $5$ $17$ $3$ $0$ $1$ $1$ $4$ $13$ $0$ $0$ Stansberry, Craig $.238$ $116$ $421$ $62$ $100$ $22$ $11$ $18$ $67$ $44$ $114$ $14$ $5$ Thompson, Rich $.257$ $94$ $346$ $58$ $89$ $11$ $5$ $3$ $30$ $60$ $455$ $6$ Wilson, Andy $.235$ $7$ $17$ $1$ $4$ $0$ $0$ $1$ $3$ $4$ $0$ $0$ TOTALS $.263$ $142$ $4801$ $671$ $1262$ $236$ $38$ $141$ $617$ $485$ $1081$ $155$ $46$ PLAYERW-LERA G $CS$ CCSHOVIPHRERHHBB $50$ Candelario, Eddi $3-4$ $3.12$ $13$ $0$ $0$ $0$ $77$ $22$ $21$ $8$ $13$ $90$ Candelario, Eddi $3-4$ $0$ $0$ $0$ $277$							ñ		ñ			7		ň
Raymundo, Grégg Sadler, Ray2322356513300231200Sadler, Ray.244622092351172523175444Snusz, Chris.2582266517301141300Stansberry, Craig Thompson, Rich.2579434658891153303060456TOTALS.2631424801671126223638141617485108115546PLAYERW-LERAGGSCGSHOSVIPHRERHRBBSOCandelario, Eddi3-4.12131300075.076332651557Capps, Matt0-22.7017000075.076332651557Capps, Matt0-22.701700001100001444Conolly, Mike5-63.32151510084.09033424544Jacobsen, Landon2-03.86110001.1100011Laples, Matt <td></td> <td></td> <td>/3</td> <td>168</td> <td></td>			/3	168										
Sadler, Ray2.2446220923511725231754444Snusz, Chris		232	23	56									ň	
$ \begin{array}{c ccccccccccccccccccccccccccccccccccc$			62		23					23				
Stansberry, Craig Thompson, Rich.23811642162100221118674411414145Thompson, Rich.25794346588911533060456Wilson, Andy.2357171400134000TOTALS.2631424801671126223638141617485108115546PLAYERW-LERAGGSCGSHOSVIPHRERHRBBSOCandelario, Eddi3-43.12131300075.076332651559Capps, Matt0-22.7017000720.021862126Connolly, Mike5-63.32151510084.090353142460Evans, Tom0-00.0010000129.21145047646124Harts, Jeremy1-28.082.90000133.423545346Izquierdo, Hansel7-54.512.41700010.23.121141011123Jacobsen, Landon2-0														
$\begin{array}{c ccccccccccccccccccccccccccccccccccc$			116		62					67				5
Wilson, Andy.2357171400013400TOTALS.2631424801671126223638141617485108115546PLAYERW-LERAGGSCGSHOSVIPHRERHRBB50Borner, Brady $6-1$ $2.08$ 48000090.277222181390Candelario, Eddi $3-4$ $3.12$ 131300075.076332651559Capps, Matt $0-2$ $2.70$ 17000720.021862126Connolly, Mike $5-6$ $3.32$ 151510084.090353142460Evans, Tom0-00.00100000.11100000Gorzelanny, Tom $8-5$ $3.26$ 2323110129.21145047646124Harts, Jeremy1-28.08290000103.2104615264184Jacobsen, Landon2-03.861100123.121141011123Jacobsen, La			94	346	58	89	11	5	3	30	30	60	45	6
PLAYERW-LERACGSCGSH0SVIPHRERHRBBSOBorner, Brady6-12.084800090.277222181390Candelario, Eddi3-43.12131300075.076332651559Capps, Matt0-22.7017000720.021862126Connolly, Mike5-63.32151510084.090353142460Evans, Torn0-00.0010000.1100001Gorzelanny, Tom8-53.262323110129.211450476466124Harts, Jeremy1-28.08290000133423545346Jacobsen, Landon2-03.8611000123.121141011123Johnson, James5-43.3331100151.150251944654Kaye, Justin3-34.095300022.25550100Peterson, Matt11-9	Wilson, Andy	.235			1					1				0
Borner, Brady       6-1       2.08       48       0       0       0       90.2       77       22       21       8       13       90         CandeLario, Eddi       3-4       3.12       13       13       0       0       75.0       76       33       26       5       15       59         Capps, Matt       0-2       2.70       17       0       0       0       7       20.0       21       8       6       2       1       26         Connolly, Mike       5-6       3.32       15       15       1       0       0       84.0       90       35       31       4       24       60         Evans, Tom       0-0       0.00       1       0       0       0       0       0       0       0       129.2       114       50       47       6       46       124         Harts, Jeremy       1-2       8.08       29       0       0       0       133.2       104       61       52       6       41       84         Jacobsen, Landon       2-0       3.86       11       0       0       1       51.1       50       25       19 <td< th=""><th>TOTALS</th><th>.263</th><th>142</th><th>4801</th><th>671</th><th>1262</th><th>236</th><th>38</th><th>141</th><th>617</th><th>485</th><th>1081</th><th>155</th><th><b>4</b>6</th></td<>	TOTALS	.263	142	4801	671	1262	236	38	141	617	485	1081	155	<b>4</b> 6
Borner, Brady       6-1       2.08       48       0       0       0       90.2       77       22       21       8       13       90         CandeLario, Eddi       3-4       3.12       13       13       0       0       75.0       76       33       26       5       15       59         Capps, Matt       0-2       2.70       17       0       0       0       7       20.0       21       8       6       2       1       26         Connolly, Mike       5-6       3.32       15       15       1       0       0       84.0       90       35       31       4       24       60         Evans, Tom       0-0       0.00       1       0       0       0       0       0       0       0       129.2       114       50       47       6       46       124         Harts, Jeremy       1-2       8.08       29       0       0       0       133.2       104       61       52       6       41       84         Jacobsen, Landon       2-0       3.86       11       0       0       1       51.1       50       25       19 <td< th=""><th></th><th>147.1</th><th></th><th>~ ~</th><th></th><th></th><th>0 01/</th><th>10</th><th></th><th></th><th>50</th><th></th><th></th><th><b>CO</b></th></td<>		147.1		~ ~			0 01/	10			50			<b>CO</b>
$ \begin{array}{cccccccccccccccccccccccccccccccccccc$			<u>ERA</u>				<u>u sv</u>		<u>H</u>	<u> </u>	<u>ER</u>			50
$ \begin{array}{cccccccccccccccccccccccccccccccccccc$														
$ \begin{array}{cccccccccccccccccccccccccccccccccccc$												2		27
Evans, Tom $0-0$ $0.00$ $1$ $0$ $0$ $0$ $0$ $0$ $1$ $1$ $0$ $0$ $0$ $1$ Gorzelanny, Tom $8-5$ $3.26$ $23$ $23$ $1$ $1$ $0$ $129.2$ $114$ $50$ $47$ $6$ $46$ $124$ Harts, Jeremy $1-2$ $8.08$ $29$ $0$ $0$ $0$ $39.0$ $33$ $42$ $35$ $4$ $53$ $46$ Izquierdo, Hansel $7-5$ $4.51$ $24$ $17$ $0$ $0$ $0$ $103.2$ $104$ $61$ $52$ $6$ $41$ $84$ Jacobsen, Landon $2-0$ $3.86$ $11$ $0$ $0$ $1$ $23.1$ $21$ $14$ $10$ $1$ $11$ $23$ Johnson, James $5-4$ $3.33$ $31$ $1$ $0$ $0$ $1$ $51.1$ $50$ $25$ $19$ $4$ $16$ $54$ Kaye, Justin $3-3$ $4.09$ $53$ $0$ $0$ $22$ $55$ $5$ $0$ $1$ $0$ Maholm, Paul $6-2$ $3.20$ $16$ $16$ $0$ $0$ $81.2$ $73$ $32$ $29$ $5$ $26$ $75$ Martin, Greg $0-1$ $1.687$ $3$ $0$ $0$ $0$ $143.2$ $156$ $102$ $88$ $19$ $74$ $87$ Roach, Jason $1-3$ $4.42$ $10$ $4$ $0$ $0$ $2$ $36.2$ $45$ $11$ $87$ $11$ $19$ <tr< td=""><td></td><td></td><td></td><td></td><td>U U</td><td></td><td></td><td></td><td>21</td><td>0</td><td></td><td>Ž</td><td></td><td></td></tr<>					U U				21	0		Ž		
$ \begin{array}{cccccccccccccccccccccccccccccccccccc$				22 2	1 1									
$ \begin{array}{cccccccccccccccccccccccccccccccccccc$		0-0		20 0				20 0		50	47 25		40 52	
$ \begin{array}{cccccccccccccccccccccccccccccccccccc$		75	6.00	27 U 2/ 1										
Johnson, James         5-4         3.33         31         1         0         0         1         51.1         50         25         19         4         16         54           Kaye, Justin         3-3         4.09         53         0         0         22         61.2         63         29         28         4         29         54           Maholm, Paul         6-2         3.20         16         16         0         0         81.2         73         32         29         5         26         75           Martin, Greg         0-1         16.87         3         0         0         0         22.2         5         5         5         0         1         0           Peterson, Matt         11-9         5.51         27         26         0         0         143.2         156 <b>102</b> 88         19         74         87           Roach, Jason         1-0         3.60         2         2         0         0         10.0         11         4         4         2         4         5           Sharpless, Josh         1-0         2.89         7         0         0         0			4.51								JZ			04
Kaye, Justin       3-3       4.09       53       0       0       0       22       61.2       63       29       28       4       29       54         Maholm, Paul       6-2       3.20       16       16       0       0       0       81.2       73       32       29       5       26       75         Martin, Greg       0-1       16.87       3       0       0       0       2.2       5       5       5       0       1       0         Peterson, Matt       11-9       5.51       27       26       0       0       143.2       156 <b>102</b> 88       19       74       87         Roach, Jason       1-3       4.42       10       4       0       0       2       36.2       45       21       18       7       11       19         Sanchez, Romulo       1-0       3.60       2       2       0       0       10.0       11       4       4       2       4       5         Shaffar, Ben       2-3       3.44       40       0       0       9       73.1       73       33       28       6       26       69       5 <td>lacobcon Landon</td> <td>2_0</td> <td></td> <td></td> <td></td> <td>0</td> <td>1</td> <td>22.1</td> <td></td> <td></td> <td>10</td> <td>1</td> <td></td> <td></td>	lacobcon Landon	2_0				0	1	22.1			10	1		
$ \begin{array}{c ccccccccccccccccccccccccccccccccccc$									21	14				23
Martin, Ĝreg         0-1         16.87         3         0         0         0         2.2         5         5         5         0         1         0           Peterson, Matt         11-9         5.51         27         26         0         0         143.2         156 <b>102</b> 88         19         74         87           Roach, Jason         1-3         4.42         10         4         0         2         36.2         45         21         18         7         11         19           Sanchez, Romulo         1-0         3.60         2         2         0         0         10.0         11         4         4         2         4         5           Shaffar, Ben         2-3         3.44         44         0         0         9         73.1         73         33         28         6         26         69           Sharpless, Josh         1-0         2.89         7         0         0         0         9.1         6         3         3         0         3         13           Snusz, Chris         0-0         0.00         1         0         0         0         12.2	Johnson, James	5-4	3.33	31 1	Ō	Ō	1	51.1	21 50	14 25	19	4	16	54
Peterson, Matt         11-9         5.51         27         26         0         0         143.2         156 <b>102</b> 88         19         74         87           Roach, Jason         1-3         4.42         10         4         0         0         2         36.2         45         21         18         7         11         19           Sanchez, Romulo         1-0         3.60         2         2         0         0         10.0         11         4         4         2         4         5           Shaffar, Ben         2-3         3.44         44         0         0         9         73.1         73         33         28         6         26         69           Sharpless, Josh         1-0         2.89         7         0         0         0         9.1         6         3         3         0         3         13           Snusz, Chris         0-0         0.00         1         0         0         0         120.2         143         78         66         19         44         76           Youman, Shane         8-6         3.92         44         5         0         2 <td>Johnson, James Kaye, Justin</td> <td>5-4 3-3</td> <td>3.33 4.09</td> <td>31 1 53 0</td> <td>Ū U Ū</td> <td>0 0</td> <td>1 22</td> <td>51.1 61.2</td> <td>21 50 63</td> <td>14 25 29</td> <td>19 28</td> <td>4 4</td> <td>16 29</td> <td>54 54</td>	Johnson, James Kaye, Justin	5-4 3-3	3.33 4.09	31 1 53 0	Ū U Ū	0 0	1 22	51.1 61.2	21 50 63	14 25 29	19 28	4 4	16 29	54 54
Roach, Jason         1-3         4.42         10         4         0         0         2         36.2         45         21         18         7         11         19           Sanchez, Romulo         1-0         3.60         2         2         0         0         10.0         11         4         4         2         4         5           Shaffar, Ben         2-3         3.44         44         0         0         9         73.1         73         33         28         6         26         69           Sharpless, Josh         1-0         2.89         7         0         0         0         9.1         6         3         3         0         3         13           Snusz, Chris         0-0         0.00         1         0	Johnson, James Kaye, Justin Maholm, Paul	5-4 3-3 6-2	3.33 4.09 3.20	31 1 53 0 16 1	0 0 6 0	0 0 0	1 22 0	51.1 61.2 81.2	21 50 63 73	14 25 29 32	19 28 29	4 4 5	16 29 26	54 54 75
Sanchez, Romulo         1-0         3.60         2         2         0         0         10.0         11         4         4         2         4         5           Shaffar, Ben         2-3         3.44         44         0         0         9         73.1         73         33         28         6         26         69           Sharpless, Josh         1-0         2.89         7         0         0         0         9.1         6         3         3         0         3         13           Snusz, Chris         0-0         0.00         1         0         0         0         1.0         2         1         0         0         0         0         120.2         143         78         66         19         44         76           Stowart, Paul         6-10         4.92         26         20         0         0         102.2         143         78         66         19         44         76           Yourman, Shane         8-6         3.92         44         5         0         2         101.0         102         54         44         10         48         77	Johnson, James Kaye, Justin Maholm, Paul Martin, Greg	5-4 3-3 6-2 0-1	3.33 4.09 3.20 16.87	31 1 53 0 16 1 3 0		0 0 0 0	1 22 0 0	51.1 61.2 81.2 2.2	21 50 63 73 5	14 25 29 32 5	19 28 29 5	4 4 5 0	16 29 26 1	54 54 75 0
Shaffar, Ben         2-3         3.44         44         0         0         9         73.1         73         33         28         6         26         69           Sharpless, Josh         1-0         2.89         7         0         0         0         9,1         6         3         3         0         3         13           Snusz, Chris         0-0         0.00         1         0         0         0         1.0         2         1         0         0         0         0         5         3         3         13         3         3         3         3         13         3         3         14         10         0         0         0         1.0         2         1         0         0         0         0         3         13         3         3         13         3         3         0         3         13         3         3         0         3         13         3         3         0         0         0         0         3         13         3         3         4         4         10         3         3         4         4         10         4         76         3	Johnson, James Kaye, Justin Maholm, Paul Martin, Greg Peterson, Matt	5-4 3-3 6-2 0-1 11-9	3.33 4.09 3.20 16.87 5.51	31 1 53 0 16 1 3 0 27 2		0 0 0 0 0	1 22 0 0 0	51.1 61.2 81.2 2.2 143.2	21 50 63 73 5 156	14 25 29 32 5 <b>102</b>	19 28 29 5 88	4 4 5 0 19	16 29 26 1 74	54 54 75 0 87
Sharpless, Josh         1-0         2.89         7         0         0         0         9.1         6         3         3         0         3         13           Snusz, Chris         0-0         0.00         1         0         0         0         1.0         2         1         0         0         0         0         5           Stewart, Paul         6-10         4.92         26         20         0         0         120.2         143         78         66         19         44         76           Youman         Share         8-6         3.92         44         5         0         2         101.0         102         54         44         10         48         77	Johnson, James Kaye, Justin Maholm, Paul Martin, Greg Peterson, Matt Roach, Jason	5-4 3-3 6-2 0-1 11-9 1-3	3.33 4.09 3.20 16.87 5.51 4.42	31 1 53 0 16 1 3 0 27 2 10 4			1 22 0 0 0	51.1 61.2 81.2 2.2 143.2 36.2	21 50 63 73 5 156 45	14 25 29 32 5 <b>102</b> 21	19 28 29 5 88 18	4 4 5 0 19 7	16 29 26 1 74 11	54 54 75 0 87 19
Snusz, Chris 0-0 0.00 1 0 0 0 0 1.0 2 1 0 0 0 0 Stewart, Paul 6-10 4.92 26 20 0 0 0 120.2 143 78 66 19 44 76 Youman, Shane 8-6 3.92 44 5 0 0 2 101.0 102 54 44 10 48 77	Johnson, James Kaye, Justin Maholm, Paul Martin, Greg Peterson, Matt Roach, Jason Sanchez, Romulo	5-4 3-3 6-2 0-1 11-9 1-3 1-0	3.33 4.09 3.20 16.87 5.51 4.42 3.60	31 1 53 0 16 1 3 0 27 2 10 4 2 2			1 22 0 0 2 0	51.1 61.2 81.2 2.2 143.2 36.2 10.0	21 50 63 73 5 156 45 11	14 25 29 32 5 <b>102</b> 21 4	19 28 29 5 88 18 4	4 5 0 19 7 2	16 29 26 1 74 11 4	54 54 75 0 87 19 5
Stewart, Paul         6-10         4.92         26         20         0         0         120.2         143         78         66         19         44         76           Youman, Shane         8-6         3.92         44         5         0         0         2         101.0         102         54         44         10         48         77	Johnson, James Kaye, Justin Maholm, Paul Martin, Greg Peterson, Matt Roach, Jason Sanchez, Romulo Shaffar, Ben	5-4 3-3 6-2 0-1 11-9 1-3 1-0 2-3	3.33 4.09 3.20 16.87 5.51 4.42 3.60 3.44	31 1 53 0 16 1 3 0 27 2 10 4 2 2 44 0			1 22 0 0 0 2 0 9	51.1 61.2 81.2 2.2 143.2 36.2 10.0 73.1	21 50 63 73 5 156 45 11 73	14 25 29 32 5 <b>102</b> 21 4 33	19 28 29 5 88 18 4 28	4 5 0 19 7 2 6	16 29 26 1 74 11 4 26	54 54 75 0 87 19 5 69
Youman Shane 8-6 3.92 44 5 0 0 2 101.0 102 54 44 10 48 77	Johnson, James Kaye, Justin Maholm, Paul Martin, Greg Peterson, Matt Roach, Jason Sanchez, Romulo Shaffar, Ben Sharpless, Josh	5-4 3-3 6-2 0-1 11-9 1-3 1-0 2-3 1-0	3.33 4.09 3.20 16.87 5.51 4.42 3.60 3.44 2.89	31     1       53     0       16     1       3     0       27     2       10     4       2     2       44     0       7     0			1 22 0 0 2 0 9 0	51.1 61.2 81.2 2.2 143.2 36.2 10.0 73.1 9.1	21 50 63 73 5 156 45 11 73 6	14 25 29 32 5 <b>102</b> 21 4 33 3	19 28 29 5 88 18 4 28 3	4 5 0 19 7 2 6 0	16 29 26 1 74 11 4 26 3	54 54 75 0 87 19 5 69 13
TOTALS 76-66 4.00 142 142 2 5 44 1258.2 1266 652 560 112 486 1042	Johnson, James Kaye, Justin Maholm, Paul Martin, Greg Peterson, Matt Roach, Jason Sanchez, Romulo Shaffar, Ben Sharpless, Josh Snusz, Chris	5-4 3-3 0-1 11-9 1-3 1-0 2-3 1-0 0-0	3.33 4.09 3.20 16.87 5.51 4.42 3.60 3.44 2.89 0.00	31     1       53     0       16     1       3     0       27     2       10     4       2     2       44     0       7     0       1     0			1 22 0 0 2 0 9 0 0	51.1 61.2 81.2 2.2 143.2 36.2 10.0 73.1 9.1 1.0	21 50 63 73 5 156 45 11 73 6 2	14 25 29 32 5 <b>102</b> 21 4 33 3 1	19 28 29 5 88 18 4 28 3 0	4 5 0 19 7 2 6 0 0	16 29 26 1 74 11 4 26 3 0	54 54 75 0 87 19 5 69 13 0
	Johnson, James Kaye, Justin Maholm, Paul Martin, Greg Peterson, Matt Roach, Jason Sanchez, Romulo Shaffar, Ben Sharpless, Josh Snusz, Chris Stewart, Paul Youman, Shane	5-4 3-3 6-2 0-1 11-9 1-3 1-0 2-3 1-0 0-0 6-10 8-6	3.33 4.09 3.20 16.87 5.51 4.42 3.60 3.44 2.89 0.00 4.92 3.92	$ \begin{array}{cccccccccccccccccccccccccccccccccccc$			1 22 0 0 2 0 9 0 0 0 0 2	51.1 61.2 81.2 2.2 143.2 36.2 10.0 73.1 9.1 1.0 120.2 101.0	21 50 63 73 5 156 45 11 73 6 2 143 102	14 25 29 32 5 <b>102</b> 21 4 33 3 1 78 54	19 28 29 5 88 18 4 28 3 0 66 44	4 5 0 19 7 2 6 0 19 10	16 29 26 1 74 11 4 26 3 0 44 48	54 54 75 0 87 19 5 9 13 69 13 0 76 77






HISTORY\RECORDS

# 2006 CURVE (75-64)

PLAYER	AVG	G	AB	R	Н	2B	3B	HR	RBI	BB	S0	SB	CS
Albaladejo, Jonathan Alvarez, Rafael Bixler, Brian	.000	6 78 60	2 244 226	0	0	ò	ò	Ò	0 26 19	0 23	0 71 57	Q	Q
Alvarez, Rafael	.250	78	244	31 36	61	6	4	0 4 3	26	23	21	ò	Ŋ
Bixter, Brian	.301 .333	38	138	30	68 46	13 7	1	3	17	16 18	35	6	2
Boeve, Adam Borner, Brady	.000	6	3	26 0	40	ó	2 0	о П	<u>7</u> 4	0	0	Ő	ń
Buttler Vic	.292	109	411	52	120	20	14	Б Б	51	33	53	21	ž
Buttler, Vic Casey, Sean	.273	3	īi'	ĭ	3	20 0	0	3 0 5 1	24 0 51 2 7	ĩ	53 0	Ž1 0	00220300
Chapman, Travis	275	11	40	Ġ.	11	3		1	7	Å		0	Ŏ
Chaves, Brandon	.228	120	377	41	86	<u>1</u> 5	0 3 0	5 0 0	52 0 2	50	6 76	9	1
Chiavacci, Ron	.222	6	9	Q	2 2 5	Q	Q	Q	Q	Q	5	Q	Q
Connolly, Michael Doumit, Ryan	.182		11	2	Ę	Q	Ő	Ŭ	4	3 0	6	Q	Ŭ
Guzman Javier	.333 .268	4 129	15 485	<del>4</del> 7	130	22	Ę	7	40	25	64	0 12	ğ
Hernandez Chris	.200	18'	5	4 57 0	1	ñ	0 5 0	0 7 0	Õ	1	34	0 <sup>2</sup>	ň
Guzman, Javier Hernandez, Chris Jaco <u>b</u> sen, Landon	.000	7	Ĭ3	1	Ó	ŏ	0	ŏ	1	1	6	0	1 0 0 8 0 0 0 0
Lee, Taber Lytle, Chaz Maldonado, Carlos	.216	46	102	9	22	3	2 0	1	5 0	5	Ž9	3	0
Lytle, Chaz	.111	55	9	1	1	Q	Q	Ó	Q	Q	1	Ō	Q
Maldonado, Carlos	.278	5	18	1	1 5 21 24 67 70	320 030224	Ő	Ō	Ō	Ő	6	0	Ō
Martinez, Octavio	.259 .308 .306 .292	24 20 56 72 7	81 78 219 240	9	21	ž	Ő	0 3 1	8	3 8	11	1	1
McCutchen, Andrew Morgan, Nyjer	.300	56	219	12 39 28 0	<u>74</u>	6	0 5 1	3 1	12 10 32 0	15	20 28 38	21	11
Parrish David	.300	72	240	28	70	ĭ5	1	4	32	29	38	21 0	<u>.</u>
Parrish, David Perez, Franklin	.000	7	ī	ō	Ó	Π	Ó	4 0	ŏ	29 0	0	ŏ	ŏ
Peterson, Matt	.000	14	16	0	Ω	0 32	0	0	Ŭ 78	Ŏ 59	10		0
Pond, Simon	.249	14 128 49	461	64	115	32	0 3 0	13	78	59	121	0 3 0	3
Reyes, Milver	.193	49 9	166	9	32	4 0	Ŭ	Q	11	6 0	19	Ŭ	Ŭ
Roach, Jason Rodriguez, Nerio	.125 .000	2	16 3	Ó	115 32 2 0	Ŭ	0 0	0	0 0	ŏ	5 0	0 0	Ň
Roneberg, Brett	.303	109	400	63	121	19		10	74	51	58	ğ	1
Sadler, Ray	.234	86	282	63 38	66	9	5	15	46	34	88	9 5 0	3
Shortslef, Josh	.250	4	8	0	66 2	0	Ō	0	0	0	1	Ō	Ō
Stansberry, Craig	.258	72	260	46	67 7	18	1 5 0 3 1	10	3 <u>0</u>	31	62	8 0	3
<u>S</u> tarling, Wardell	.368	8	18	2	7	18 3 3 3 0		Q	6 5 17	1	5		11 00030001 30030310030310000
Thompson, Rich	.340 .199	14 55	50 166	11 14	17 33 0 5 0	వా	0 0	0 4	5 17	8 13	11 38	1 0	3 1
Ust, Brant Van Benschoten, John	.000	1	100	0	33	n n	ŏ	<b>4</b>	0	0	30 1	ŏ	h
Vasquez, Jorge	.000	21	1	ŏ	ŏ	ŏ	ŏ	ŏ	ŏ	ŏ	ó	ŏ	ŏ
Walker, Neil	.161	ĪÓ	31	5	Š	0	0	0 0 2 0	0 3 0	Ĭ	Ă	ŏ	ŏ
Vasquez, Jorge Walker, Neil Wells, Kip Youman, Shane	.000	1	31 3 7	0		Q	0	Q		Q	1	Q	0
Youman, Shane	.000	7		0	0	0	0	0	0	0	2	0	0
TOTALS	.262	139	4628	607	1212	213	50	92	565	439	942	103	43
PLAYER	W-L	ERA	G GS	5 C(	SH	o sv	IP	н	R	ER	HR	BB	SO
Albaladejo, Jonathan Blackwell, Chad	1-2 0-0 2-0	4.00 7.50 7.11	18 1	0	0	1	36.0	41 8 28 40	18	16	4		27
Blackwell, Chad	0-0	7.50	4 0	Ŏ	Q	Q	6.0 19.0 50.0	8	5	5	Ó	5 2 6	6
Borner, Brady	2-0	7.11 3.06	13 0 10 7 25 24 10 1 42 0 26 25	Ŏ	Ō	Ō	19.0	28	15 26 7 75	Ĭ5 17	3,	6	13 49 87
Chiavacci, Rón Connolly, Mike	1-3 7-8	3.06 4.98	25 24	Ŭ I Û	Ŭ	Ň	121.0	40	, 48	67	6 18	13	47 97
Davidson, David	1-1	2.31	10 1	, u	ň	0 0 2 0	11 2	8''	15	°,		10	13
Hernandez, Chris	5-3	3.65	4ž 0	0 0	0 0	ž	11.2 66.2	58	4 31	Ž7	3	ŻĬ	13 71 80
Jacobsen, Landon	14-9	3.65 3.21	26 25	i 1	1	Q	154.0	144	4 64 13 19 5	3 27 55 13 16	0 3 8 3 6 0	13 53 10 21 55 12 20	80
Johnson, James	0-0	6.62 2.25	<u>11</u> 0	Q	Q	0	17.2	20 51	13	13	3	12	15
Knight, Brandon	2-7 0-1	2.25 15.00	51 Ö 1 1	Ō	Ŭ	27	64.0	51	ΪA	<u>[</u> 6	6	20 4	86 1
Lorenzo, Matt Moeves, Derrik	0-1	F / O	5 0	ŏ	ň	ň	3.0 6.2	4	4	5 4	1	5	6
Neal, Blaine	2-0	1.99	ž9 ŭ	ň	ň	2	40.2	6 34	13	4 8 63 38	2	ĨΩ	46
Perez, Franklin	2-1	2.57	16 Ŏ		Ŏ	2	28.0	18	ġ	Ś.	2 3	8 47 27	46 21 83 50
Peterson, Matt	6-6	5.03	31 17	0	Q	Q	112.2	115	5 65	63	10	47	83
Roach, Jason	6-'/	1.99 2.57 5.03 3.65 7.07	29 0 16 0 31 17 17 17 3 3 2 0 3 3 8 0	<u> </u>		0 2 2 0 0 0	93.2 14.0	99 15	5 65 47 11	38	11	27	50
Rodriguez, Nerio	Ŏ-Ź 0-0	7.07 0.00	3 3	Ő	U	0 1	14.0	15	11	11 0	2 0	6 2 6 8	16 5
Rogers, Brian Rojas, Chris	0-0	4.91	4 V	0 0	ň	h	4.0 11.0	2 13	0	6	Ö	2	5 10
Sanchez Romulo	0-0	5.00	ă ň	ŏ	ŏ	Ó Ó	9.0	8	5	5	1	ă	5
Sharpless. Josh	2-0	0.86	14 Ŭ	<u> </u>	0	ĕ	21.0	8	ž	ž	ò	9	30
Shortslef, Josh	<u>6</u> -2	4.45	14 0 12 12 15 15	Ŏ	0	Ō	60.2 86.2	62	33	30	4	13	30 50 42
Sharpless, Josh Shortslef, Josh Starling, Wardell	6-2 6-5 1-0	2.80	15 15	1	Ō	Q	86.2	62 81 3	36	27	6	27	42
	1-0	3.60 2.22	1, 1	Q	Ō	Ď	5.0	3	2	6 5 2 30 27 2 16	Ŭ 2	13 27 3 28	3 87
Vasquez, Jorge Wells Kin	3-3 1-0	2.22	47 0	0	U	8 0 0 5 0	65.U	45	21	16 3	6 0 2 1	28 1	
Vasquez, Jorge Wells, Kip Youman, Shane TOTALS	1-0 7-2	3.68 1.51	<u>23</u> 11 139 13	Ŭ	Ŭ	1	65.0 7.1 95.1 <b>1209</b> .	6 70	85 233 36 21 37 27 27 27 24 <b>561</b>	3 16 <b>479</b>	4	20 <b>421</b>	4 64
	75-64	3.56	139 13	<u> </u>		49	10.1	2 110	<u> </u>	10	<del>.</del> <del>9</del> 8	20	970



# 2007 CURVE (73-68)



**HISTORY\RECORDS** 

PLAYER	AVG	G	AB	R	н	2B	3B	HR	RBI	BB	SO	SB	CS
Albaladejo, Jonathan	.000	6	2	0	0	0	0	0	0	0	0	0	0
Bergeron, Peter	.240	33	104	12	25	4	1	Q	9	8	18	2	0
Bloom, Kyle	1.000	1 96	1	0 55	1 89	0 14	0	0 17	0	0	0 100	0 17	Õ
Boeve, Adam Bouknight, Kip	.270 .208	96 14	330 24	55 4	5	0	2 0	0	53 2	50 2	5	1	5 0
Bowers, Jason	.200	113	426	56	ĭ16	27	4	8	51	51	63	16	6
Brazelton, Dewon	.000	6	9	1	Ó	Ō	Ó	ŏ	Õ.	Õ.	Õ	Ó	ŏ
Buttler, Víc	.274	74	263	38	72	7	4	3	24	31	26	22	9
Chaves, Brandon	.265	105	336	41	89	17	2	0	40	39	79	19	6
Corley, Brad	.256	10	39	3	10	2	0	0	4	0	6	1	0
Davidson, David Delaney, Jason	.200 .265	14 65	5 223	0 25	1 59	0 10	0 0	0 7	1 35	0 38	2 52	0 0	0 0
Elliott, Justin	.000	3	4	Ő	Ő	0	ŏ	ó	0	0		ŏ	ŏ
Falcon, Omar	.063	8	16	ĭ	ĭ	ŏ	ŏ		ŏ	3	2 9	ŏ	ŏ
Fernandez, Alex	.219	82	215	22	47	11	0	0 2 2	23	12	30	1	0
Guzman, Javier	.310	52	171	19	53	13	0	2	25	5	20	7	0
Hernandez, Chris	.000	18	1	Q	Q	Q	0	ō	0	0	1	0	0
Herrera, Yóslan	.154 .205	9 13	13 44	0 8	2 9	0 2	0 0	0 3	0 5	0 7	6	0 2	0 0
Johnson, Russ Lee, Taber	.205	89	196	°29	46	8	0	0	16	, 31	6 31	11	1
Maldonado, Carlos	.000	3	6	0	0	õ	ŏ	ŏ	0	0	1	ο'	ó
McCutchen, Andrew	.258	ĭ18	446	70	ĭ15	20	3	10	48	44	83	17	ĭ
Meath, Matt	.273	17	33	6	9	2	Ō	0	0	6	9	1	Ó
Munoz, Luis	.100	12	20	0	2	1	0	0	0	1	11	0	0
Nannini, Mike	.500	3,	2	0	1	0	0	0	0	0	0	0	0
Parrish, David	.244 .334	46 81	156 290	18 57	38 97	9 27	0 2	3 14	19 72	10 33	32 45	0 7	0
Pearce, Steve Peterson, Brian	.334	83	250	30	68	14	1	3	30	33 27	38	ó	2 2
Reyes, Milver	.230	27	74	2	17	4	ò	ŏ	6	5	19	ŏ	ō
Roach, Jason	.000	13	1	0	0	0	0	0	0	0	0	0	0
Roneberg, Brett	.248	77	238	38	59	10	3	8	35	32	39	8	0
Ruiz, Randy	.290	47	162	20	47 2	9	1	7	30	18	32	0	1
Shortslef, Josh Soler, Alay	.125 .250	11 7	16 4	0 0	1	1 0	0 0	0 0	1 0	0 0	6 1	0 0	0 0
Starling Wardell	.230	11	6	Ö	ò	Ö	Ö	Ö	Ő	1	3	Ő	ŏ
Starling, Wardell Truby, Chris	.333	7	Ž7	4	9	ĭ	ŏ	0	3	i	4	ŏ	ĭ
Walker, Neil	.288	117	431	77	124	30	3	13	66	53	73	9	4
TOTALS	.265	141	458	2 636	1214	243	26	100	598	508	857	141	38
PLAYER	W-L	ERA	G	GS C	G SH	o sv	IP	н	R	ER	HR	BB	S0
Astacio, Olivo	0-0	0.00		0 0	0	0	2.0	0	0	0	0	2	1
Belisario, Ronald	1-0	3.28	18	0 0	Q	0	24.2	23		9	4	14	21
Bloom, Kyle	1-1	0.90	2	2 0 22 1	0	0	10.0	5	- 3	1	1 12	6	10
Bouknight, Kip Bowers, Jason	11-6 0-0	3.83 0.00	24 1	22 1 0 0	0 0	0 0	138.2 1.0	13 1	5 67 0	59 0	0	36 0	83 1
Brazelton, Dewon	5-5	3.53		15 <b>3</b>	1	ŏ	86.2	88		34	5	17	52
Bresnehan, Patrick	Ĩ-Õ	4.50		0 0	0	0	6.0	5	37	3	0	22	3 0
Crotta, Michael	0-1	10.12	1	1 0	0	0	2.2	6		3	0	2	0
Davidson, David	3-1	4.22		0 0	0	2	59.2	44		28	3	30	55
Hankins, Derek Hernandez, Chris	0-1 6-1	12.27 2.86		1 0 0 0	0 0	0 4	3.2 56.2	4 53	6 19	5 18	1 4	5 20	2 55
Herrera, Yoslan	6-9	4.69	25	25 1	ŏ	0	128.2	15		67	11	38	70
Munoz, Luis	12-5	3.63	25	23 1	ĭ	ŏ	136.1	13		55	11	32	89
Nannini, Mike	1-1	4.95	14	23 1 0 0	Ó	ŏ	20.0	20	12	ĬĬ	4	5	19
Paniagua, Jose	0-0	3.00	5	0 0	0	0	9.0	10		3	1	3	4
Peterson, Matt	4-2	1.98	51	0 0	Q	29	63.2	50		14	4	27 3	56
Redmond, Todd	1-1	3.12		3 0	0	0	17.1	15		6	2 0	3	12
Reyes, Milver Roach, Jason	0-0 4-3	0.00 5.00	32	0 0 2 0	0 0	0 1	0.1 63.0	1 76	0 44	0 35	4	0 28	0 39
Sanchez, Romulo	4-3 6-3	2.81	40	2 0 0 0	ŏ	1	57.2	43	24	18	8	17	52
Shortslef, Josh	5-13	4.40	27	27 0	Ō	Ó	149.1	17	0 87	73	Ĭ2	59	85
Soler, Alay	1-1	6.00	14	50	Ó	1	39.0	48	30	26	4	19	24
Starling, Wardell	3-8	6.48	32	12 1	0	1	84.2	96 50		61	5	32	51
Vaclavik, Justin Williams, Brandon	2-6 0-0	8.39 10.80		30 00	0 0	0 0	34.1 3.1	50	37	32 4	3 0	21	28 2
TOTALS	73-68	4.24	141	141 7	7	39	1198.	1 12	30 64	3 565	<b>98</b>	419	2 814
-				-							-		-



2022 ALTOONA CURVE MEDIA GUIDE



HISTORY\RECORDS

# 2008 CURVE (65-77)

PLAYER	AVG	G	AB	R	н	2B	3B	HR	RBI	BB	S0	SB	CS
Alvarez, Victor	.100	23	60	7	6	2	0	0	0	10	10	1	1
Boone, James	.219	96	329	36	72	12	2	10	40	39	107	2	3
Bowers, Jason	.239	97	309	40	74	20		5	40	21	59	12	3
Chang, Ray	.333	5	6	1	2	1		Ō	0	2	2	Ó	3 3 0
Corley, Brad	.262	Ĭ34	500	59	131	25		ĭ1	<b>4</b> 9	25	106	š	ğ
Cruz, Luis	.264	105	375	41 41	99	25 24		6	46	19	34	53	9 3
Delaney, Jason	.292	109	367	42	107	21		<b>7</b>	43	68	77	7	ž
Dorta, Melvin	.285	116	403	44	115	17	5	ź	43	31	43	18	14
Doumit, Ryan	.429	3	7	0	3	ò'	ŏ	ó	0	ŏ	2	Ó	0
Duffy, Chris	.259	18	, 58	7	15	5		1	4	6	10	ĭ	1
Finegan, Brian	.207	31		8	17	3			3	3	16	3	i
Ford, Shelby	.285	81	82 319	43	91	3 23	10	2 4	32	20	49	19	5
Gonzalez, Angel R.	.203	29	97	10	27	5		1	8	1	23	2	2
	.278	47	146	17	34	5 7		4	18	14	42	1	Ő
Lerud, Steven	.233	25	87	10	27	5		0	10		42 14	5	
Negrych, Jim									52	11			1
Pacheco, Jonel	.288	116	416	64	120	17		12	52	42	82	11	4
Perez, Miguel	.281	57	171	14	48	4	0	2	22	9 7	32 15	1	1
Powell, Pedro	.148	45	81	6	12	Ó		Ō	4			6	1
Reyes, Milver	.187	53	150	10	28	4	0	1	7	7_	31	0	0
<u>R</u> omak, Jamie	.208	33 22	120	15	25	6	0	7	23 13	17	32	0	0
Tabata, Jose	.348	22	89	16	31	6		3		8	18	8	0
Watts, Kris	.160	17	50	2	8_	1		0	3	5	7	1	Q
Webster, Anthony	.229	<u>9</u> 1	292	41	67	11		5	35	23	21	10	6
Wilson, Jack	.316	7	19	1	6	0		0	0	4	2	1	0
TOTALS	.255	142	4640	539	1182	221	35	88	499	397	876	117	57
PLAYER	W-L	ERA	G	s c	G SH	o sv	IP	н	R	ER	HR	BB	S0
Antelo, Derek	0-0	10.80	9		<u>, 3n</u> 0	0 30	10.0	15	15	12		12	5
	2-4	4.86			ŏ	Ö	46.1	42	27	25	2 3 5		40
Barthmaier, Jimmy Belisario, Ronald	2-4 4-4	4.00		) 0	ŏ	9	40.1 57.0	63	31	30	5	21 25	36
Bloom Kido	5-8	4.19	28	22 1	ŏ	0	109.2	103	57	51	9	23 55	30 93
Bloom, Kyle													
Bowers, Jason	0-0 0-1	0.00 4.29		) () ) ()	0 0	Ó	0.1 50.1	0,	0 32	0 24	0 1	1 50	0 40
Bresnehan, Pat						6		44					
Capps, Matt	0-0	0.00			0	0	3.0	0	0	0	Q	1	5
Castorri, Christian	1-3	6.66	23	5 0	0	2	51.1	70	39	38	7	22	23 51
Davidson, David	4-2	3.34		0	0	0	64.2	58	27	24	3	36	
Guerrero, Emilis	0-0	6.75		0 0	0	0	1.1	2	1	1	Q	1	1
Hamman, Corey	5-6	3. <u>1</u> 8	16	3 0	Q	Q	70.2	69	30	25	7	19	44
Hankins, Derek	2-11	4.54		23 0	0	Ó	119.0	135	168	60	14	26	89
Hernandez, Chris	4-0	2.61	14 (	0 0	0	4	20.2	15	6	6	1	3	23
Herrera, Yoslan	6-9	3.46	21 2	21 0 21 0	Q	0	114.1	114	51	44	9	36	69
Hill, Joshua	4-11	4.53			0	0	111.1	119	68	56	12	48	65
Holliday, Brian	1-1	6.91		3 1	0	0	14.1	24	13	11	2	4	8
Hughes, Jared	2-2	4.94	6 0	5 0	Q	0	31.0	35	19	17	4 3	16	18
Johnson, Blair	1-0	10.00	7 (		0	0	9.0	16	10	10	3	4	3
Mateo, Juan	7-1	2.12	32 (		0	5	68.0	50	22	16	5	17	58
Meek, Evan	1-1	2.81	9 (	0	Q	2	16.0	14	5_	5_	Q	3	17
Munoz, Luis	1-4	7.34	7 3		0	0	30.2	41	Ž5	25	4	16	14
Pearson, Kyle	0-0	7.00	5 (		0	0	9.0	14	7	7	2	4	4
Reichert, Dan	3-4	4.65	9		Q	Q	50.1	48	28	26	5 2	25	31
Reyes, Milver	0-0	36.00	1 (		0	0	1.0	4	4	4	2	0	1
Roberts, Kevin	1-1	7.56	13 (		0	0	16.2	14	16	14	2	15	9
Robles, Moises	1-1	6.27	13 (	) (	0	0	18.2	28	16	13	2	53	10
Rogers, Brian	2-0	0.60	7 (		0	0	15.0	9	1	1	0	3	13
Shortslef, Josh	5-2	3.47		0	0	3	62.1	59	29	24	3	25	51
Sues, Jeff	3-1	377	24 (	<u> </u>	Ō	1	43.0	35	19	18	3	20	55
TOTALS	65-77	4.35	142	42 2	6	32	1215.0	) 124	0 666	587	110	513	876



# 2009 CURVE (62-80)



PLAYER Alvarez, Pedro Boone, James Chang, Ray Corley, Brad Corsaletti, Jeff Delaney, Jason Durham, Miles Ford, Shelby Friday, Brian Gimenez, Hector Gonzalez, Angel R. Hernandez, Gorkys Lerud, Steven Lopez, Pedro Machado, Anderson Negrych, Jim Pacheco, Jonel Perez, Miguel	AVG -333 .179 .291 .221 .275 .233 .265 .286 .192 .262 .262 .263 .185 .275 .275 .275 .262	<b>G</b> 60 43 41 31 89 125 65 29 110 41 66 86 95 28 93 28 93 122 30	AB 222 123 127 104 278 435 240 103 407 133 172 344 304 170 81 323 432 84	<b>R</b> 42 11 22 14 31 49 31 12 48 16 17 45 31 24 9 51 58 14	H 74 22 37 23 64 118 66 24 108 38 33 90 73 50 15 88 119 22	<b>2B</b> 18 14 6 14 25 17 6 22 6 6 14 17 3 4 18 25	<b>3B</b> 0 0 1 3 5 2 0 3 1 1 2 0 1 1 1 2 0	HR 13 1 2 4 2 7 5 2 7 6 1 3 4 3 0 3 1 4 2	RBI           40           10           19           14           23           65           34           17           46           18           14           31           26           16           2           30           58           12	<b>BB</b> 34 7 15 4 50 57 20 12 51 6 14 24 38 13 14 45 27 8	<b>S0</b> 59 25 16 25 330 57 18 69 22 37 76 53 20 21 37 89 21	<b>SB</b> 1 2 1 0 6 1 8 2 7 2 2 9 2 1 4 8 15 0	<b>CS</b> 0 2 1 3 3 2 0 5 1 1 8 1 3 1 1 2 0
Prasch, Eddie Reyes, Milver Romak, Jamie <u>Tabata, Jose</u> <b>TOTALS</b>	.294 .282 .175 . <u>303</u> .256	8 14 64 <u>61</u> <b>142</b>	17 39 211 <u>228</u> <b>4676</b>	4 4 12 <u>31</u> <b>580</b>	5 11 37 <u>69</u> <b>1195</b>	0 5 12 15 <b>257</b>	0 0 1 <b>24</b>	0 0 5 2 <b>87</b>	0 3 24 <u>25</u> <b>530</b>	0 4 18 <u>20</u> <b>485</b>	4 9 66 <u>25</u> <b>916</b>	0 0 1 7 <b>79</b>	0 0 6 <b>50</b>
PLAYER Aguero, Ramon Alderson, Tim Bloom, Kyle Castorri, Christian Chang, Ray Corley, Brad Crotta, Michael Dubee, Michael Dumatrait, Phil Hamman, Corey Hankins, Derek Herrera, Yoslan Herron, Tyler Hill, Josh Holdzkom, Lincoln Hughes, Jared Krebs, Eric Lincoln, Brad Machi, Jean Mateo, Juan Motleken, Dustin Moskos, Danny Nestor, Scott Newsom, Randy Nottingham, Shawn Robles, Moises Smith, Sean Sues, Jeff Veal, Donald Watson, Tony TOTALS	W-L           0-2           3-1           6-9           1-1           0-0           7-8           3-0           0-1           0-3           3-11-1           0-2           0-1           0-3           3-4           11-1           0-2           0-1           1-6           2-3           0-1           1-6           2-3           0-1           1-6           2-3           0-1           1-6           2-3           0-1           1-6           2-3           0-1           1-3           2-4           1-0           3-3           2-6           0-0           0-3           62-80	ERA 2.84 4.66 4.05 17.36 0.00 0.00 4.76 2.91 11.25 3.68 4.42 3.23 4.50 5.45 0.00 3.88 4.86 2.28 2.08 0.00 3.88 4.86 2.28 2.08 0.462 3.74 5.31 6.48 2.95 4.62 3.74 5.31 6.48 2.95 4.64 4.65 5.45 5.45 5.45 5.45 5.45 5.4	$\begin{array}{c} \mathbf{G} & \mathbf{G} \\ $	<b>5 CC</b> 0 0 0 0 0 0 0 0 0 0 0 0 0			IP           12.2           38.2           104.1           4.2           34.0           29.1           71.1           71.2           26.0           34.2           17.0           46.1           16.2           75.0           37.0           149.0           42.1           23.2           8.1           61.0           78.2           13.1           15.1	H 8 39 92 12 0 0 181 39 9 28 30 98 30 98 30 98 30 98 30 98 30 98 30 98 30 98 30 98 30 98 30 98 30 98 30 98 30 92 12 0 0 0 181 19 2 181 99 2 181 99 2 181 99 2 181 99 2 181 99 2 181 99 2 181 99 2 181 99 2 181 99 2 181 99 2 181 99 2 181 99 2 181 99 2 181 99 2 181 99 2 181 99 2 181 99 2 181 99 2 181 99 2 88 30 99 2 181 99 2 88 30 99 2 88 30 99 2 88 30 99 2 88 30 99 2 88 30 99 2 88 30 99 2 88 30 99 2 88 30 99 2 88 30 99 2 88 30 9 88 30 9 80 30 9 88 30 9 88 30 9 80 30 9 88 30 9 88 30 9 88 30 9 88 30 9 88 30 9 88 30 9 88 30 9 80 30 1 37 9 80 30 9 80 30 19 80 30 19 80 80 30 10 80 80 10 19 80 80 10 10 10 10 10 10 10 10 10 10 10 10 10	<b>R</b> 423 60 10 90 21 55 15 40 39 13 40 39 13 40 39 13 40 39 12 22 12 22 12 0 21 75 26 23 43 24 39 22 12 21 21 21 21 39 39 13 24 22 12 22 30 39 22 22 30 39 22 30 39 30 21 30 39 30 30 30 30 30 30 30 30 30 30 30 30 30	ER 4 20 47 9 0 76 12 35 13 5 12 35 13 21 0 20 9 19 8 0 19 8 0 19 8 0 20 21 20 20 20 47 5 12 35 13 21 0 20 20 20 20 20 20 20 20 20	HR 0 4 3 1 0 0 7 5 0 1 6 5 1 4 1 1 1 4 2 0 5 11 7 1 1 3 4 7 0 2 <b>87</b>	BB           6           13           57           30           1           3310           0           8           233           15           11           10           16           17           18           13           0           16           177           18           29           6           19           23377           10           11           501	<b>SO</b> 13 18 71 3 0 1 97 28 4 21 665 18 10 365 25 1 26 77 47 222 7 57 47 222 7 57 48 18 18 18 18 18 18 18 18 18 1

## **PIRATES' LONGEST, UNINTERRUPTED AFFILIATIONS**

The Curve have been the Double-A affiliate of the Pittsburgh Pirates since the franchise started play in 1999. The relationship officially began on September 15, 1998 with the announcement of the first Player Development Contract between the two organizations. Located just 85 miles (as the crow files) from PNC Park, Altoona's 23-year relationship with the Pirates is the lon-gest-running, uninterrupted minor league affiliate in the 140-year history of the Pittsburgh Pirates. In December of 2020, the two teams announced the extension of their relationship through a brand new 10-year Player Development License created by Major League Baseball. Below is a complete list of Pirates minor league affiliations to last ten seasons or longer.


CLUB	YEARS CLASS	LEAGUE	CLUB	YEARS	CLASS	LEAGUE
Altoona Curve	23 (1999-pres.) AA	Eastern	Bradenton Marauders	13 (2010-pres.)	AF	lorida State Lg
Salem Rebels/Pirates	17 (1964-1980) A	Carolina	Albany Senators	11 (1940-1950)	Α	Eastern
Indianapolis Indians	17 (2005-pres.) AAA	International	Augusta Pirates/GreenJackets	11 (1988-1998)	Α	South Atlantic
Lynchburgh Hillcats	15 (1995-2009) A-Adv.	Carolina	Hickory Crawdads	10 (1999-2008)	A	South Atlantic
Columbus Jets	14 (1957-1970) AAA	International	West Virginia Power	10 (2009-2018)	Α	South Atlantic

Salem, Va. is the only city to host a Pirates affiliate for more total seasons than Altoona. Salem was an affiliate at three different levels for 28 years combined over two different stints (1964-80 & 1990-94). The Salem Rebels (renamed the Pirates in 1972 after Pittsburgh's 1971 World Series title) were the Rookie-level affiliate from 1964-67, then moved up to full-season Class A in 1968 and remained through 1980. After three years as an affiliate of the San Diego Padres and three more with the Texas Rangers, Salem returned to Pirates affiliation in 1987 and were re-named the Buccaneers. The Carolina League became Class A-Advanced in 1990 and Salem remained an affiliate through 1994 before the Pirates moved on to Lynchburg prior to the 1995 campaign.



# 2010 CURVE (82-60)

		_			_										
PLAYER	AVG	<u> </u>			R	H	<u>2B</u>	<u>3B</u>	HR		BI	BB	<u>SO</u>	SB	<u>CS</u>
Chen, Yung-Chi	.238 .247	32 132	105 530		11 91	25 131	5 33	1 9	1	14 48	•	8 56	17 102	2 33	0
d'Arnaud, Chase de los Santos. Jose	.247	132 54	150		91 15	30	33 4	<b>9</b> 0	6 0	40		5 5	35	33 9	7 3
Durham, Miles	.200	136			64	30 125	4 27	6	10	6	-	52	139	9	3 9
Ford, Shelby	.237	56	403		04 16	37	8	o 1	4	1		6	39	4	0
Gimenez, Hector	.245	94	338		49	103	29	0	4	7	-	46	72	6	1
Hague, Matt	.303	135			47 90	150	30	0	15	8	-	40 61	62	3	6
Harrison, Josh	.275	135			74	156	33	3	4	7	-	32	52	19	7
Hernandez, Gorkys	.266	92	368		45	98	11	4	2	2		33	95	17	3
Jones, Brandon	.245	31	110		10	27	5	0	1	7	,	13	17	0 0	0
Lambo, Andrew	.275	26	91		12	25	1	Ő	2	1	ı	9	30	õ	Ő
Mercer, Jordy	.282	126			67	137	31	2	3	6	-	, 31	69	7	1
Negrych, Jim	.274	75	230		33	63	11	3	1	3		31	45	2	5
Norman, Anthony	.220	71	191		28	42	8	2	4	2		28	49	4	2
Presley, Alex	.350	67	246		42	86	13	7	6	4		19	33	5	1
Skelton, James	.250	4	4		1	1	0	Ó	õ	0		0	2	Õ	0 0
Watts, Kris	.266	56	173		26	46	13	Õ	4	1	7	31	22	Õ	Õ
TOTALS	.268	142	48	35	688	1294	268	38	80	6	27	475	960	120	45
PLAYER	W-L	ERA	G	GS	CG	SH	o sv	IP		1	R	ER	HR	BB	S0
Aguero, Ramon	2-5	8.68	17	0	0	<u>о оп</u>	2 2	18.2		<u>1</u> 27	18	18	1	14	17
Alderson. Tim	2-3 7-6	5.62	18	18	0	0	0	89.2		./	60	56	10	27	59
Barthmaier, Jimmy	0-0	12.00	5	0	0	0	0	3.0	é		5	4	0	5	2
Boleska, Tom	1-1	2.73	12	Ő	0	Ő	3	26.1		5	10	8	2	8	18
Claggett, Anthony	0-0	3.00	12	0	Ő	Ő	0	15.0		5	5	5	Õ	5	13
Colla. Michael	2-0	3.10	13	Ő	Ő	Ő	1	29.0		27	11	10	5	8	23
Crotta. Mike	2-0	1.78	4	4	Ő	Ő	Ó	25.1		4	5	5	õ	3	16
Dubee, Michael	6-2	2.24	45	ō	Ő	Ő	5	76.1		2	23	19	4	19	68
Duke, Zach	0-0	2.57	2	2	Ő	Ő	Ő	7.0	5		2	2	1	1	1
Hamman, Corey	0-0	18.00	9	0	Õ	Ő	Ő	9.0		5	18	18	4	9	6
Hankins, Derek	5-5	2.83	34	7	1	Ő	7	101.2		8	36	32	7	30	68
Hansen, Craig	0-0	0.00	1	Ó	Ó	Õ	Ó	2.0	Č	-	0	0	Ó	2	0
Hughes, Jared	12-8	4.42	30	23	0	0	0	150.2	1	66	93	74	15	41	120
Locke, Jeff	3-2	3.59	10	10	0	0	0	57.2	5	7	24	23	5	12	56
Molleken, Dustin	4-4	4.15	31	0	0	0	0	60.2	5	5	30	28	3	21	62
Moreno, Diego	0-0	7.04	7	0	0	0	2	7.2	1	0	6	6	1	3	12
Morris, Bryan	6-4	4.25	19	16	0	0	0	89.0	8	7	45	42	9	31	84
Moskos, Daniel	3-1	1.52	37	0	0	0	21	41.1	2	26	10	7	0	16	43
Ohlendorf, Ross	0-0	0.00	1	1	0	0	0	4.0	3	3	0	0	0	1	6
Owens, Rudy	12-6	2.46	26	26	0	0	0	150.0	1	24	46	41	11	23	132
Sues, Jeff	0-2	3.86	19	0	0	0	4	25.2	2	8	12	11	3	12	19
Taschner, Jack	0-0	4.50	2	0	0	0	0	2.0	2		1	1	0	1	2
Uviedo, Ronald	0-2	3.22	16	0	0	0	0	22.1		3	8	8	3	12	28
Watson, Tony	6-4	2.67	34	9	0	0	2	111.1		2	33	33	11	24	105
Wilson, Justin	11-8	3.09	27	26	0	0	0	142.2		09	59	49	4	71	134
TOTALS	82-60	3.55	142	142	2 1	7	47	1268.	0 1	158	560	500	99	399	1094



HISTORY\RECORDS

# 2011 CURVE (64-77)



PLAYER	AVG	G	AB	R	Н	2B	3B	HR	RBI		BB	S0	SB	CS
Chalk, Brad	.244	97	266	23	65	7	5	0	36		26	45	4	1
Curry, Matt	.242	87	302	38	73	16	3	6	39		33	90	1	1
Durham, Miles	.204	45	157	18	32	10	1	2	19		15	52	4	1
Farrell, Jeremy	.260	88	312		81	18	1	5	38		29	78	4	1
Ford, Shelby	.194	20	62	5	12	1	0	1	6		1	19	0	1
Fryer, Eric	.345	37	113		39	4	2	5	16		16	21	1	0
Hernandez, Jose	.165	40	91	6	15	4	1	1	10		5	36	0	1
Holt, Brock	.288	132		62	147	30	9	1	40		50	85	18	10
Lambo, Andrew	.274	69	252	35	69	17	0	8	41		26	59	4	3
Latimore, Quincy	.239	128	457	52	109	32	1	15	59		33	140	7	8
Marte, Starling	.332	129	536	91	178	38	8	12	50		22	100	24	12
Mercer, Jordy	.268	72	265	40	71	17	1	13	48		23	35	6	3
Norman, Anthony	.282	29	71	12	20	3	4	0	9		7	16	2	1
Picart, Greg	.218	56	170	14	37	2	2	1	14		15	35	3	2
Rodriguez, Josh	.267	57	225	24	60	3	0	5	19		18	41	3	1
Sanchez, Tony	.241	118	402	46	97	14	1	5	44		47	76	5	5
Sanchez, Yunesky	.299	42	134	13	40	6	0	2	18		6	18	0	1
Scott, Travis	.091	10	33	2	3	0	1	0	2		1	10	0	0
Watts, Kris	.232	71	194		45	9	0	3	14		30	37	0	0
TOTALS	.258	141	467	3 574	1204	231	39	85	525	5	407	1052	86	52
PLAYER	W-L	ERA	G	GS	CG SH	o sv	IP	н		R	ER	HR	BB	S0
Alderson, Tim	0-4	4.12	42		) 0	0 50	74.1			<u>к</u> 39	34	6	27	<u>50</u> 57
Beimel, Joe	0-4 0-0	0.00	42	2 0		0	3.1	2		0	0	0	1	1
Boleska. Tom	1-1	5.40	12			0	16.2	14		10	10	Ő	12	11
Claggett, Anthony	5-5	3.75	42	0 0		2	62.1	46		26	26	6	32	36
Colla, Mike	5-11	3.70	29	23 (		Ő	133.2	11		20 58	55	20	39	109
Cox, Tyler	1-0	0.00	1		) Ö	Ő	1.0	1	-	0	0	0	0	1
Crotta, Mike	0-0	0.00	1	0 0		Ö	1.0	1		Ő	Ő	Ő	Ő	1
Dubee, Michael	2-6	3.27	43	0 0		6	63.1	72		26	23	2	16	50
Hernandez, Jose	0-0	0.00	1	0 0		0	1.0	0		0	0	0 0	0	3
Hughes, Jared	3-4	4.09	13	11 0		Ő	61.2	62		31	28	2	18	33
Irwin, Phil	8-4	3.81	15	14 0		ŏ	87.1	91		42	37	9	10	69
Krol. Noah	3-5	4.45	54	0 0		24	54.2	62		30	27	2	19	28
Leach. Brian	0-0	9.00	10	0 0		0	15.0	14		15	15	Ō	15	7
Leroux, Chris	1-2	2.57	5	0 i		õ	7.0	9		5	2	2	0	6
Locke, Jeff	7-8	4.03	23	-	) Õ	õ	125	11		68	56	9	46	114
Loree, Mike	0-0	1.17	4	0 0		õ	7.2	6	-	1	1	Ó	3	11
McPherson, Kyle	8-5	3.02	16	16		ŏ	89.1	75		34	30	7	21	82
McSwain, Matt	2-0	3.76	32	2 0		õ	67.0	70		29	28	11	17	29
Moreno, Diego	0-0	4.91	7	ō		õ	11.0	10		6	6	1	3	14
Morris, Bryan	3-4	3.35	, 35	6 0		3	78.0	72		34	29	2	33	64
Ohlendorf, Ross	0-0	3.86	1	1 (		õ	4.2	5		2	2	ī	1	3
Pribanic, Aaron	10-9	3.88	28	27		ŏ	153.0	16		69	66	13	28	71
Sinkbeil, Brett	0-1	4.03	4	4 (		ŏ	22.1	29		16	10	3	2	23
Thompson, Aaron	4-7	5.16	28	12 0		ŏ	83.2	10		55	48	6	20	51
Veal. Donnie	0-1	7.71	4		, 0 ) 0	Ő	4.2	9	-	4	40	3	0	3
Welker, Duke	1-0	5.40	8	•	j õ	ŏ	10.0	11		7	6	ŏ	1	9
TOTALS	64-77	3.95	141	-	<u> </u>	35	1238.			, 607	543	105	364	886

## **TALLEST CURVE PLAYERS**

20 of the 23 players in Curve history listed at 6-foot-6 or taller have been right-handed pitchers.


	TALLEST POSITION PLAYERS BY PRIMARY POSITION
Johnny Hellweg, RHP (2017)6-9	
Kenn Kasparek, RHP (2013-14)6-8	<b>C</b> Jacob Stallings (2012, '15)
Tyler Glasnow, RHP (2015-16)6-8	
Oddy Nunez, LHP (2021)6-8	2B Shelby Ford (2008-11)
Duke Welker, RHP (2011-12)6-7	<b>3B</b> Neil Walker (2006-07, '13)
Blake Stein, RHP (2004)6-7	SS Oneil Cruz (2019)
Tyler Sample, RHP (2014-15)	LF/RF Todd Dunn (1999)
	CF Gregory Polanco (2013)
Oneil Cruz, SS (2019-21)6-7	

The shortest player in Curve history was infielder Andy Wilson, listed at 5-foot-6, who played seven games for the Curve in 2005. After Elvis Escobar converted from outfielder to left-handed pitcher in 2018, Escobar's 5-foot-8 measurements made him the shortest Curve pitcher on record followed by Alonso Beltran (1999), Wilson Guzman (2000) and Eliecer Navarro (2013) at 5-foot-9.



# 2012 CURVE (72-70)

PLAYER	AVG	G	AB	R	Н	2B	3B	HR	RBI	BB	<b>SO</b>	SB	CS
Brown, Kelson	.290	56	138	20	40	6	1	2	19	13	23	3	2
Cabrera, Ramon	.276	112	384	47	106	22	2	3	50	39	44	0	3 2
Chambers, Evan	.182	31	77	12	14	2	1	1	9	8	29	1	2
Cunningham, Jarek	.217	105	359	43	78	19	3	6	45	37	111	3	3
Curry, Matt	.285 .296	111 55	396 152	53 25	113 45	34 7	5 3	11 2	76 19	44 21	107 17	4 1	4 0
Cutler, Charlie Durham, Miles	.276	40	135	23	35	11	2	2	14	13	33	6	3
Farrell, Jeremy	.237	40 98	298	32	66	15	1	4	25	31	83	3	3
Gonzalez, Elevys	.196	50	148	10	29	6	i	2	15	14	42	ĭ	3
Grossman, Robbie	.266	95	350	59	93	20	4	7	36	59	78	9	10
Holt, Brock	.322	102	382	52	123	24	6	2	43	40	51	11	11
Lambo, Andrew	.250	26	92	13	23	3	1	4	16	14	19	0	1
Latimore, Quincy	.252	126	413	52	104	24	3	15	71	38	105	10	8
Maggi, Drew	.218	52	179	28	39	4	2	0	9	18	41	5	2
Marrero, Christian	.200	5	15	2	3	0	0	1	3	ō	6	0	0
Norman, Anthony	.186	27	59	8	11	1	2	0	3	5	16	1	0
Nunez, Gustavo	.227	7 1	22	2 0	5 1	1 0	0 0	0 0	3 1	2 0	4 2	1 0	1 0
Perez, Miguel	.250 .211	15	4 19	3	4	0	0	0	0	3	1	1	0
Picart, Greg Sanchez, Tony	.211	40	141	3 22	4 39	14	1	0	17	3 18	33	1	1
Stallings, Jacob	1.000		1	0	1	0	Ó	Ő	0	0	0	ò	Ó
Teieda. Oscar	.242	54	198	23	48	13	1	3	28	15	42	3	ő
Vasquez, Andy	.250	2	4	1	1	1	ò	ŏ	1	Ő	1	õ	ŏ
Welch, Stefan	.266	67	214	34	57	12	1	5	27	31	59	3	1
TOTALS	.259	142	4510	605	1170	254	42	72	561	500	1019	84	66
PLAYER	W-L	ERA	GG	s co	G SH	o sv	IP	н	R	ER	HR	BB	S0
Alderson. Tim	5-4	4.25	26 1		0	3	84.2	89	45	40	7	26	62
Baker, Nathan	4-7	4.94	32 1		ŏ	ĭ	105.2	100		58	9	57	77
Beckman, Ryan	0-0	0.00	1 0	0	0	0	0.1	1	0	0	0	1	1
Black, Vic	2-3	1.65	<b>51</b> 0		0	13	60.0	40	14	11	2	29	85
Cofield, Kyle	0-1	5.28	11 0		0	1	15.1	13	10	9	3	4	15
Cole, Gerrit	3-6	2.90	12 1		0	0	59.0	54	28	19	2	23	60
Colla, Mike	5-6	3.75	37 1		0	2	96.0	96	49	40	11	27	75
Cruz, Juan	0-0	13.50	2 2 27 2		0	0	1.1	5 149	2 72	2 65	0 9	0 46	2 88
Cumpton, Brandon Foster, Zach	12-11 0-1	3.84 13.50	1 0		0 0	0 0	152.1 2.2	149	4	65 4	9	46 2	88 1
Harvey, Kris	0-3	3.29	31 0		0	2	2.2 54.2	52	26	20	4	27	45
Inman, Jeff	2-2	3.83	30 1		ŏ	3	51.2	45	22	22	2	19	36
Irwin. Phil	4-7	2.93	18 1		ĭ	ŏ	104.1	97	39	34	7	17	83
Johnson, Kris	3-2	2.09	15 9	Õ	Ō	1	56.0	50	19	13	3	24	42
Kaminska, Kyle	1-0	3.00	4 1	0	0	0	12.0	13	4	4	0	0	11
Karstens, Jeff	1-0	0.90	2 2	0	0	0	10.0	8	1	1	0	1	6
Kensing, Logan	2-0	4.58	12 0	0	0	1	17.2	18	11	9	1	6	14
Maggi, Drew	0-0	0.00	1 0	0	0	0	0.1	0	0	0	0	0	0
Martis, Shairon	6-2	4.56	11 8	0	0	0	53.1	45	27	27	7	19	30
McPherson, Kyle	3-5	4.07	9 9 19 6	0 0	0 0	0 0	48.2 55.1	54	26 35	22 30	5	5 27	46 41
McSwain, Matt Poreda. Aaron	4-2 2-0	4.88 2.25	19 6 3 3	0	0	0	16.0	66 12	35	30 4	2 0	11	41 11
Pribanic, Aaron	0-2	7.36	3 3	0	0	0	11.0	17	11	4 9	1	11	6
Ramos, Jhonathan	2-1	2.61	13 0	0	0	0	20.2	19	6	6	2	6	0 14
Strickland, Hunter	2-2	4.46	23 0	Ő	Ő	2	42.1	50	23	21	5	15	33
Taillon, Jameson	3-0	1.59	3 3	ŏ	ŏ	ō	17.0	11	3	3	ŏ	1	18
Townsend, Jason	2-0	0.00	3 Ŭ	Õ	ŏ	ŏ	10.1	10	ŏ	ŏ	Õ	4	3
Turgeon, Érik	1-0	0.00	1 0	0	0	0	2.0	0	0	0	0	1	0
Waldron, Tyler	1-2	4.05	6 6	0	0	0	26.2	26	12	12	3	<u>1</u> 1	15
Welker, Duke	2-1	2.31	15 0	0	0	5	23.1	19	7	1	0		10
TOTALS	72-70	3.65		42 3	9	34	<u>1210.</u>			<u>6</u> 491	85	7 427	19 939



# 2013 CURVE (63-79)



PLAYER	AVG	G	AB	R	н	2B	3B	HR F	RBI	BB	<b>SO</b>	SB	CS
Brown, Kelson	.192	53	104	13	20	3	0 0			12	16	4	1
	.216	131	468	53	101	18			9	30	127	12	6
Cunningham, Jarek	.248	26	105	11	26				6	5	35	2	Ő
Curry, Matt						4							
Cutler, Charlie	.298	86	255	32	76	16	3 3		6	39	37	3	0
d'Arnaud, Chase	.143	4	14	1	2	0	0 0			1	1	1	0
Dickerson, Alex	.28	126	451	61	130	36			8	27	89	10	7
Hanson, Alen	.255	35	137	13	35	4	51		0	8	26	6	2
Howard, Justin	.314	98	283	40	89	15	1 8		8	38	62	7	6
Lambo, Andrew	.291	58	220	35	6	9			6	20	60	6	1
Maggi, Drew	.254	95	264	38	67	14	2 1	2	5	27	49	18	6
Ngoepe, Gift	.177	72	220	29	39	10	2 3	3 1	6	28	82	10	3
Paulino, Carlos	.220	99	323	23	71	9	4 0	) 3	8	28	48	5	1
Perez, Miguel	.143	4	7	1	1	0	0 0	) (	Ľ.	0	1	Ó	0
Polanco, Gregory	.263	68	243	36	64	Ĩ3	2 8		1	36	36	13	7
Rojas Jr., Mel	.274	120	446	57	122	28	9 5			38	100	14	8
Sanchez, Tony	.176	4	17	2	3	1	óč			0	3	0	ŏ
	.281	118	409	62	115	23	1 6		7	59	70	21	8
Santos, Adalberto													
Snider, Travis	.333	2	6	1	2	0	0 0			0	0	0	0
Solis, Ali	.164	20	61	7	10	3	0 0			3	17	2	0
Tejeda, Oscar	.262	29	84	10	22	2	0 2		2	5	18	0	0
Vasquez, Andy	.248	94	262	32	65	5	4 L		7	15	71	12	9
Walker, Neil	.417	4	12	0	5	1	0 0			1	2	0	0
Welch, Stefan	.149	29	74	6	11	2	0 1			10	16	0	0
TOTALS	.252	142	4591	569	1157	218	44 9	74 5	20	437	1026	146	65
PLAYER	W-L	ERA		GS CO			IP	Н	R	ER	HR	BB	<u>S0</u>
Alderson, Tim	1-0	1.32		) (	0	2	13.2	4	3	2	0	2	17
Baker, Nate	4-4	6.05	38 7	70	0	3	80.1	92	63	54	8	45	68
Beckman, Ryan	0-1	2.37	15 (	0 0	0	1	19.0	19	7	5	0	7	15
Bromberg, David	6-12	0 - 4	<u></u>										
		3.51	26 2	20 0	0	0	136.0	120	64	53	10	52	127
Brown, Keison		3.51 0.00											
Brown, Kelson Cevette, Dan	0-0	0.00	1 0	0 C	Ō	Ō	1.0	0	Ō	0	0	1	0
Cevette, Dan	0-0 0-0	0.00 0.00	1 (	0 0	0 0	0 0	1.0 2.1	0 3	0 1	0 0	0	1	0 2
Cevette, Dan Contreras, Jose	0-0 0-0 0-0	0.00 0.00 0.00	1 ( 2 ( 2 (		0 0 0	0 0 0	1.0 2.1 2.0	0 3 0	0 1 0	0 0 0	0 0 0	1 1 0	0 2 1
Cevette, Dan Contreras, Jose Cumpton, Brandon	0-0 0-0 0-0 0-1	0.00 0.00 0.00 7.45	1 ( 2 ( 2 ( 2 2	0 0 0 0 0 2 0	0 0 0 0	0 0 0 0	1.0 2.1 2.0 9.2	0 3 0 11	0 1 0 9	0 0 0 8	0 0 0 0	1 1 0 5	0 2 1 7
Cevette, Dan Contreras, Jose Cumpton, Brandon Dodson, Zack	0-0 0-0 0-0 0-1 0-1	0.00 0.00 0.00 7.45 13.50	1 ( 2 ( 2 ( 2 2 1	0 0 0 0 0 0 2 0 1 0	0 0 0 0 0	0 0 0 0 0	1.0 2.1 2.0 9.2 4.0	0 3 0 11 8	0 1 0 9 6	0 0 0 8 6	0 0 0 0 0	1 1 0 5 4	0 2 1 7 2
Cevette, Dan Contreras, Jose Cumpton, Brandon Dodson, Zack Grilli, Jason	0-0 0-0 0-0 0-1 0-1 0-1 0-0	0.00 0.00 0.00 7.45 13.50 0.00	1 ( 2 ( 2 ( 2 2 1 2 2 2 2 2 2 2 2 2 2 2 2 2 2 2 2 2	0 0 0 0 0 0 2 0 1 0 2 0	0 0 0 0 0		1.0 2.1 2.0 9.2 4.0 2.0	0 3 0 11 8 2	0 1 0 9 6 0	0 0 0 8 6 0	0 0 0 0 0 0	1 1 0 5 4 0	0 2 1 7 2 4
Cevette, Dan Contreras, Jose Cumpton, Brandon Dodson, Zack Grilli, Jason Hollingsworth, Ethan	0-0 0-0 0-0 0-1 0-1 0-0 6-5	0.00 0.00 7.45 13.50 0.00 3.55	1 (1 2 (1 2 (2 2 (2 2 (2 2 (2 2 (2 2 (2	0     0       0     0       0     0       2     0       1     0       2     0       7     0	0 0 0 0 0 0 0		1.0 2.1 2.0 9.2 4.0 2.0 83.2	0 3 0 11 8 2 70	0 1 0 9 6 0 38	0 0 0 8 6 0 33	0 0 0 0 0 0 11	1 1 0 5 4 0 20	0 2 1 7 2 4 47
Cevette, Dan Contreras, Jose Cumpton, Brandon Dodson, Zack Grilli, Jason Hollingsworth, Ethan Hughes, Jared	0-0 0-0 0-1 0-1 0-1 0-0 6-5 0-0	0.00 0.00 7.45 13.50 0.00 3.55 0.00	1 (1 2 (1 2 (2 2 (2 2 (2 2 (2 2 (2 2 (2	D     0       D     0       D     0       D     0       D     0       D     0       D     0       D     0       D     0       D     0       D     0       D     0       D     0       D     0       D     0       D     0			1.0 2.1 2.0 9.2 4.0 2.0 83.2 2.0	0 3 0 11 8 2 70 1	0 1 0 9 6 0 38 0	0 0 8 6 0 33 0	0 0 0 0 0 0 11 0	1 0 5 4 0 20 0	0 2 1 7 2 4 47 47 4
Cevette, Dan Contreras, Jose Cumpton, Brandon Dodson, Zack Grilli, Jason Hollingsworth, Ethan Hughes, Jared Inman, Jeff	0-0 0-0 0-1 0-1 0-1 0-0 6-5 0-0 1-1	0.00 0.00 7.45 13.50 0.00 3.55 0.00 2.65	1 ( 2	D     0       D     0       D     0       D     0       D     0       D     0       D     0       D     0       D     0       D     0       D     0		0 0 0 0 0 0 0 0 2	1.0 2.1 2.0 9.2 4.0 2.0 83.2 2.0 17.0	0 3 0 11 8 2 70 1 15	0 1 0 9 6 0 38 0 5	0 0 8 6 0 33 0 5	0 0 0 0 0 0 11 0 1	1 1 5 4 0 20 0 6	0 2 1 7 2 4 47 47 4 14
Cevette, Dan Contreras, Jose Cumpton, Brandon Dodson, Zack Grilli, Jason Hollingsworth, Ethan Hughes, Jared Inman, Jeff Karstens, Jeff	0-0 0-0 0-1 0-1 0-1 0-0 6-5 0-0 1-1 0-0	0.00 0.00 7.45 13.50 0.00 3.55 0.00 2.65 0.00	1 (1 2 (1 2 (2 2 (2 2 (2 2 (2 2 (2 2 (2	D     O       D     O       D     O       D     O       D     O       D     O       D     O       D     O       P     O       D     O       D     O       D     O       1     O       1     O       1     O			1.0 2.1 2.0 9.2 4.0 2.0 83.2 2.0 17.0 4.0	0 3 0 11 8 2 70 1 15 2	0 1 0 9 6 0 38 0 5 2	0 0 0 8 6 0 3 3 0 5 0	0 0 0 0 0 11 0 1 0	1 1 0 5 4 0 20 0 6 2	0 2 1 7 2 4 47 47 4 14 4
Cevette, Dan Contreras, Jose Cumpton, Brandon Dodson, Zack Grilli, Jason Hollingsworth, Ethan Hughes, Jared Inman, Jeff Karstens, Jeff Karstens, Jeff	0-0 0-0 0-0 0-1 0-1 0-1 0-0 6-5 0-0 1-1 0-0 4-2	0.00 0.00 7.45 13.50 0.00 3.55 0.00 2.65 0.00 3.26	1 ( 2 ( 2 2 ( 2 2 2 1 1 2 2 2 4 1 1 10 ( 1 38 1	0     0       0     0       0     0       2     0       1     0       2     0       1     0       0     0       1     0       1     0       1     0       1     0			1.0 2.1 2.0 9.2 4.0 2.0 83.2 2.0 17.0 4.0 60.2	0 3 0 11 8 2 70 1 15 2 62	0 1 9 6 0 38 0 5 2 27	0 0 8 6 33 0 5 0 22	0 0 0 0 11 0 1 0 3	1 1 0 5 4 0 20 0 6 2 16	0 2 1 7 2 4 47 4 14 4 44
Cevette, Dan Contreras, Jose Cumpton, Brandon Dodson, Zack Grilli, Jason Hollingsworth, Ethan Hughes, Jared Inman, Jeff Karstens, Jeff Kasparek, Kenn Kingham, Nick	0-0 0-0 0-0 0-1 0-1 0-1 0-0 6-5 0-0 1-1 0-0 4-2 3-3	0.00 0.00 7.45 13.50 0.00 3.55 0.00 2.65 0.00 3.26 2.70	1 (0 2 (0 2 2 2 2 2 2 2 2 2 2 2 2 2 2 2 2 2 2 2	0     0       0     0       0     0       2     0       1     0       2     0       7     0       1     0       0     0       1     0       1     0       1     0       12     0			1.0 2.1 2.0 9.2 4.0 2.0 83.2 2.0 17.0 4.0 60.2 73.1	0 3 0 11 8 2 70 1 15 2 62 70	0 1 0 9 6 0 38 0 5 2 27 24	0 0 8 6 0 33 0 5 0 22 22	0 0 0 0 0 11 0 1 0 3 1	1 1 0 5 4 0 20 0 6 2 16 30	0 2 1 7 2 4 47 4 47 4 14 4 44 69
Cevette, Dan Contreras, Jose Cumpton, Brandon Dodson, Zack Grilli, Jason Hollingsworth, Ethan Hughes, Jared Inman, Jeff Karstens, Jeff Kasparek, Kenn Kingham, Nick Liriano, Francisco	0-0 0-0 0-1 0-1 0-1 0-0 6-5 0-0 1-1 0-0 4-2 3-3 0-1	0.00 0.00 7.45 13.50 0.00 3.55 0.00 2.65 0.00 3.26 2.70 13.50	1 (2 2 (2 2 2 1 2 2 2 2 4 9 1 10 (0 1 38 14 1	0     0       0     0       0     0       2     0       1     0       2     0       1     0       1     0       1     0       1     0       1     0       1     0       1     0       1     0       1     0		0 0 0 0 0 0 0 0 2 0 2 0 0	1.0 2.1 2.0 9.2 4.0 2.0 83.2 2.0 17.0 4.0 60.2 73.1 2.2	0 3 0 11 8 2 70 1 15 2 62 70 4	0 1 0 9 6 0 38 0 5 2 27 24 4	0 0 8 6 0 33 0 5 0 22 22 22 4	0 0 0 0 0 0 11 0 1 0 3 1 1	1 1 0 5 4 0 20 6 2 16 30 3	0 2 1 7 2 4 47 4 4 4 4 4 4 69 4
Cevette, Dan Contreras, Jose Cumpton, Brandon Dodson, Zack Grilli, Jason Hollingsworth, Ethan Hughes, Jared Inman, Jeff Karstens, Jeff Karstens, Jeff Kasparek, Kenn Kingham, Nick Liriano, Francisco McDonald, James	0-0 0-0 0-0 0-1 0-1 0-0 6-5 0-0 1-1 0-0 4-2 3-3 0-1 0-1	0.00 0.00 7.45 13.50 0.00 3.55 0.00 2.65 0.00 3.26 2.70 13.50 5.79	1 (2 2 (2 2 2 1 2 2 2 4 9 1 10 (1 1 38 1 14 1 2 2 2 2 2 2 4 9 1 1 10 (1 1 1 2 1 2 2 2 4 9 1 1 1 1 2 2 2 2 4 9 1 1 1 1 2 2 2 4 9 1 1 1 1 2 1 1 1 2 1 1 1 1	D     0       D     0       D     0       Q     0       Q     0       Q     0       Q     0       Q     0       Q     0       Q     0       Q     0       Q     0       Q     0       Q     0       Q     0       Q     0       Q     0       Q     0			1.0 2.1 2.0 9.2 4.0 2.0 83.2 2.0 17.0 4.0 60.2 73.1 2.2 4.2	0 3 0 11 8 2 70 1 5 2 62 70 4 4	0 1 0 9 6 0 38 0 5 2 27 24 4 3	0 0 8 6 0 33 0 5 0 22 22 22 4 3	0 0 0 0 0 0 0 11 0 1 0 3 1 1	1 1 0 5 4 0 20 6 2 16 0 3 3 5	0 2 1 7 2 4 47 4 47 4 47 4 44 69 4 2
Cevette, Dan Contreras, Jose Cumpton, Brandon Dodson, Zack Grilli, Jason Hollingsworth, Ethan Hughes, Jared Inman, Jeff Karstens, Jeff Kasparek, Kenn Kingham, Nick Liriano, Francisco	0-0 0-0 0-0 0-1 0-1 0-0 6-5 0-0 1-1 0-0 4-2 3-3 0-1 0-1 1-5	0.00 0.00 7.45 13.50 0.00 3.55 0.00 2.65 0.00 3.26 2.70 13.50 5.79 3.75	1 (2 2 (2 2 2 1 2 2 2 4 9 1 10 (1 1 3 8 14 1 2 3 1 2 31 2	D     0       D     0       D     0       2     0       1     0       2     0       1     0       1     0       12     0       1     0       12     0       2     0       2     0		0 0 0 0 0 0 0 0 0 2 0 0 0 0 1	1.0 2.1 2.0 9.2 4.0 2.0 83.2 2.0 17.0 4.0 60.2 73.1 2.2 4.2 57.2	0 3 0 11 8 2 70 1 15 2 62 70 4 4 4 9	0 1 0 9 6 0 38 0 5 2 7 24 4 3 25	0 0 0 8 6 0 33 0 5 0 22 22 4 3 24	0 0 0 0 0 11 0 3 1 1 1 3	1 1 0 5 4 0 20 6 2 16 0 3 3 5 36	0 2 1 7 2 4 47 4 47 4 44 44 69 4 2 45
Cevette, Dan Contreras, Jose Cumpton, Brandon Dodson, Zack Grilli, Jason Hollingsworth, Ethan Hughes, Jared Inman, Jeff Karstens, Jeff Karstens, Jeff Kasparek, Kenn Kingham, Nick Liriano, Francisco McDonald, James	0-0 0-0 0-0 0-1 0-1 0-0 6-5 0-0 1-1 0-0 4-2 3-3 0-1 0-1	0.00 0.00 7.45 13.50 0.00 3.55 0.00 2.65 0.00 3.26 2.70 13.50 5.79	1 (2 2 (2 2 2 1 2 2 2 4 9 1 10 (1 1 3 8 14 1 2 3 1 2 31 2	D     0       D     0       D     0       Q     0       Q     0       Q     0       Q     0       Q     0       Q     0       Q     0       Q     0       Q     0       Q     0       Q     0       Q     0       Q     0       Q     0       Q     0			1.0 2.1 2.0 9.2 4.0 2.0 83.2 2.0 17.0 4.0 60.2 73.1 2.2 4.2	0 3 0 11 8 2 70 1 15 2 62 70 4 4	0 1 0 9 6 0 38 0 5 2 27 24 4 3	0 0 8 6 0 33 0 5 0 22 22 22 4 3	0 0 0 0 0 0 11 0 1 0 3 1 1 1 3 2	1 1 0 5 4 0 20 6 2 16 0 3 3 5	0 2 1 7 2 4 47 4 47 4 47 4 44 69 4 2
Cevette, Dan Contreras, Jose Cumpton, Brandon Dodson, Zack Grilli, Jason Hollingsworth, Ethan Hughes, Jared Inman, Jeff Karstens, Jeff Karstens, Jeff Kasparek, Kenn Kingham, Nick Liriano, Francisco McDonald, James Miller, Quinton	0-0 0-0 0-0 0-1 0-1 0-0 6-5 0-0 1-1 0-0 4-2 3-3 0-1 0-1 1-5	0.00 0.00 7.45 13.50 0.00 3.55 0.00 2.65 0.00 3.26 2.70 13.50 5.79 3.75	1 (2) 2 (2)	D     0       D     0       D     0       2     0       1     0       2     0       1     0       1     0       12     0       1     0       12     0       2     0       2     0		0 0 0 0 0 0 0 0 2 0 2 0 0 0 1	1.0 2.1 2.0 9.2 4.0 2.0 83.2 2.0 17.0 4.0 60.2 73.1 2.2 4.2 57.2	0 3 0 11 8 2 70 1 15 2 62 70 4 4 4 9	0 1 0 9 6 0 38 0 5 2 7 24 4 3 25	0 0 0 8 6 0 33 0 5 0 22 22 4 3 24	0 0 0 0 0 11 0 3 1 1 1 3	1 1 0 5 4 0 20 6 2 16 0 3 3 5 36	0 2 1 7 2 4 47 4 47 4 44 44 69 4 2 45
Cevette, Dan Contreras, Jose Cumpton, Brandon Dodson, Zack Grilli, Jason Hollingsworth, Ethan Hughes, Jared Inman, Jeff Karstens, Jeff Karstens, Jeff Kasparek, Kenn Kingham, Nick Liriano, Francisco McDonald, James Miller, Quinton Morton, Charlie Navarro, Eliecer	0-0 0-0 0-1 0-1 0-1 0-0 6-5 0-0 1-1 0-0 4-2 3-3 0-1 0-1 1-5 1-1	0.00 0.00 7.45 13.50 0.00 2.65 0.00 3.26 0.00 3.26 2.70 13.50 5.79 3.75 2.41	1       0         2       0         2       0         2       0         2       0         1       0         1       0         1       0         1       0         1       0         1       0         1       0         1       0         1       0         2       0         3       0         3       0         4       1         1       1	D     0       D     0       D     0       2     0       1     0       D     0       1     0       1     0       1     0       1     0       1     0       1     0       1     0       2     0       2     0       2     0       2     0       4     0		0 0 0 0 0 0 0 0 0 2 0 0 0 0 0 0 0 0 0 0	1.0 2.1 2.0 9.2 4.0 2.0 83.2 2.0 17.0 4.0 60.2 73.1 2.2 4.2 57.2 18.2	0 3 0 11 8 2 70 1 15 2 62 70 4 4 4 49 10	0 1 0 9 6 0 38 0 5 2 27 24 4 3 25 5	0 0 0 8 6 0 33 0 5 0 22 22 4 3 24 5	0 0 0 0 0 0 11 0 1 0 3 1 1 1 3 2	1 1 1 0 5 4 0 20 6 2 16 0 3 5 36 6	0 2 1 7 2 4 47 4 47 4 47 4 4 44 69 4 2 45 11
Cevette, Dan Contreras, Jose Cumpton, Brandon Dodson, Zack Grilli, Jason Hollingsworth, Ethan Hughes, Jared Inman, Jeff Karstens, Jeff Karstens, Jeff Kasparek, Kenn Kingham, Nick Liriano, Francisco McDonald, James Miller, Quinton Morton, Charlie Navarro, Eliecer Pimentel, Stolmy	0-0 0-0 0-0 0-1 0-1 0-0 6-5 0-0 4-2 3-3 0-1 0-1 1-5 1-1 4-8 4-3	$\begin{array}{c} 0.00\\ 0.00\\ 7.45\\ 13.50\\ 0.00\\ 3.55\\ 0.00\\ 2.65\\ 0.00\\ 2.65\\ 0.00\\ 3.26\\ 2.70\\ 13.50\\ 5.79\\ 3.75\\ 2.41\\ 4.52\\ 3.61 \end{array}$	1       0         2       0         2       0         2       0         2       0         1       0         0	D     0       D     0       D     0       Q <td></td> <td></td> <td>1.0 2.1 2.0 9.2 4.0 2.0 83.2 2.0 17.0 4.0 60.2 73.1 2.2 4.2 57.2 18.2 75.2 77.1</td> <td>0 3 0 11 8 2 70 1 15 2 62 70 4 4 49 10 76 74</td> <td>0 1 0 9 6 0 38 0 5 2 27 24 4 3 25 44 35 5 44 36</td> <td>0 0 0 8 6 0 33 0 5 0 22 22 4 3 24 5 38 31</td> <td>0 0 0 0 0 11 0 1 0 1 1 1 3 1 1 3 2 8</td> <td>1 1 1 0 5 4 0 20 6 2 16 0 3 5 5 6 6 35 8 6 35</td> <td>0 2 1 7 2 4 47 4 44 44 69 4 2 45 11 55 61</td>			1.0 2.1 2.0 9.2 4.0 2.0 83.2 2.0 17.0 4.0 60.2 73.1 2.2 4.2 57.2 18.2 75.2 77.1	0 3 0 11 8 2 70 1 15 2 62 70 4 4 49 10 76 74	0 1 0 9 6 0 38 0 5 2 27 24 4 3 25 44 35 5 44 36	0 0 0 8 6 0 33 0 5 0 22 22 4 3 24 5 38 31	0 0 0 0 0 11 0 1 0 1 1 1 3 1 1 3 2 8	1 1 1 0 5 4 0 20 6 2 16 0 3 5 5 6 6 35 8 6 35	0 2 1 7 2 4 47 4 44 44 69 4 2 45 11 55 61
Cevette, Dan Contreras, Jose Cumpton, Brandon Dodson, Zack Grilli, Jason Hollingsworth, Ethan Hughes, Jared Inman, Jeff Karstens, Jeff Kasparek, Kenn Kingham, Nick Liriano, Francisco McDonald, James Miller, Quinton Morton, Charlie Navarro, Eliecer Pimentel, Stolmy Ramos, Jhonathan	0-0 0-0 0-1 0-1 0-1 0-0 6-5 0-0 1-1 0-0 4-2 3-3 0-1 1-5 1-1 4-8 3-2	$\begin{array}{c} 0.00\\ 0.00\\ 7.45\\ 13.50\\ 0.00\\ 3.55\\ 0.00\\ 3.65\\ 0.00\\ 3.26\\ 2.70\\ 13.50\\ 5.79\\ 3.75\\ 2.41\\ 4.52\\ 3.61\\ 4.72 \end{array}$	1       0         2       0         2       0         2       0         2       0         2       0         2       0         2       0         2       0         1	D     0       D     0       D     0       D     0       2     0       7     0       1     0       1     0       1     0       1     0       1     0       2     0       2     0       4     0       13     1		0 0 0 0 0 0 0 0 0 0 0 0 0 0 0 0 0 0 0	1.0 2.1 2.0 9.2 4.0 2.0 17.0 4.0 60.2 73.1 2.2 4.2 57.2 18.2 77.1 47.2	0 3 0 11 8 2 70 1 15 2 62 70 4 4 49 10 76 74 53	0 1 0 9 6 0 38 0 5 2 27 24 3 25 5 446 25	0 0 0 8 6 0 33 0 5 0 22 22 4 3 24 5 38 31 25	0 0 0 0 0 0 0 0 0 0 0 0 0 0 0 0 0 0 0	1 1 1 0 5 4 0 20 6 2 16 0 3 5 36 6 35 5 1	0 2 1 7 2 4 47 4 47 4 44 69 4 2 45 11 55 61 42
Cevette, Dan Contreras, Jose Cumpton, Brandon Dodson, Zack Grilli, Jason Hollingsworth, Ethan Hughes, Jared Inman, Jeff Karstens, Jeff Kasparek, Kenn Kingham, Nick Liriano, Francisco McDonald, James Miller, Quinton Morton, Chartie Navarro, Eliecer Pimentel, Stolmy Ramos, Jhonathan Sadler, Casey	0-0 0-0 0-0 0-1 0-1 0-1 0-1 0-0 4-2 3-3 0-1 1-1 0-1 1-5 1-1 4-8 3-3 0-1 1-1 4-8 3-2 11-7	$\begin{array}{c} 0.00\\ 0.00\\ 0.00\\ 7.45\\ 13.50\\ 0.00\\ 3.55\\ 0.00\\ 2.65\\ 0.00\\ 3.26\\ 2.70\\ 13.50\\ 5.79\\ 2.71\\ 4.52\\ 3.61\\ 4.52\\ 3.61\\ 4.72\\ 3.31\\ \end{array}$	1       0         2       0         2       0         2       2         2       2         2       2         2       2         2       2         1       1         38       1         31       2         31       2         33       4         13       36         23       2	$\begin{array}{cccccccccccccccccccccccccccccccccccc$			1.0 2.1 2.0 9.2 4.0 2.0 17.0 4.0 60.2 73.1 2.2 4.2 57.2 18.2 75.2 77.1 47.2 130.1	0 3 0 11 8 2 70 1 15 2 62 70 4 4 49 10 76 74 53 116	0 1 0 9 6 0 38 0 5 2 27 24 4 3 25 5 44 36 5 5 44 36 5 54	$ \begin{array}{c} 0\\ 0\\ 0\\ 8\\ 6\\ 0\\ 33\\ 0\\ 5\\ 0\\ 222\\ 4\\ 3\\ 24\\ 5\\ 38\\ 31\\ 25\\ 48\\ \end{array} $	0 0 0 0 0 0 0 11 0 1 0 1 1 1 3 1 1 1 3 2 8 8 8 4 11	1 1 1 0 5 4 0 20 6 2 16 0 3 5 36 6 35 51 42	0 2 1 7 2 4 4 7 4 4 4 4 4 4 4 4 4 4 4 4 4 4 4
Cevette, Dan Contreras, Jose Cumpton, Brandon Dodson, Zack Grilli, Jason Hollingsworth, Ethan Hughes, Jared Inman, Jeff Karstens, Jeff Karstens, Jeff Kasparek, Kenn Kingham, Nick Liriano, Francisco McDonald, James Miller, Quinton Morton, Charlie Navarro, Eliecer Pimentel, Stolmy Ramos, Jhonathan Sadler, Casey Sanz, Luis	0-0 0-0 0-1 0-1 0-1 0-0 6-5 0-1 0-0 4-2 3-3 0-1 1-5 1-1 4-8 3-2 1-7 3-5	$\begin{array}{c} 0.00\\ 0.00\\ 7.45\\ 13.50\\ 0.00\\ 3.55\\ 0.00\\ 3.26\\ 0.00\\ 3.26\\ 2.70\\ 13.50\\ 5.79\\ 3.75\\ 2.41\\ 4.52\\ 3.61\\ 4.52\\ 3.61\\ 4.74\\ 3.31\\ 4.94 \end{array}$	1       0         2       0         2       0         2       2         2       2         1       10         38       14         1       1         38       14         1       2         31       2         34       4         15       13         36       0         231       2         232       2         247       2	$\begin{array}{cccccccccccccccccccccccccccccccccccc$		0 0 0 0 0 0 0 2 0 0 0 0 0 0 0 0 0 0 0 0	1.0 2.1 2.0 9.2 4.0 2.0 83.2 2.0 17.0 4.0 60.2 73.1 2.2 4.2 57.2 18.2 75.2 75.2 75.2 75.2 130.1 62.0	0 3 0 11 8 2 70 1 5 2 62 70 4 4 4 9 10 76 74 53 116 61	0 1 0 9 6 0 38 0 5 27 24 4 3 25 5 44 36 5 5 5 44 36 5 5 5 5 5 5 5 5 5 5 5 5 5	$ \begin{array}{c} 0\\ 0\\ 0\\ 0\\ 8\\ 6\\ 0\\ 33\\ 0\\ 5\\ 0\\ 22\\ 4\\ 3\\ 24\\ 5\\ 38\\ 31\\ 25\\ 48\\ 34\\ \end{array} $	0 0 0 0 0 0 0 0 0 0 0 0 0 0 0 0 0 0 0	$\begin{bmatrix} 1 \\ 1 \\ 0 \\ 5 \\ 4 \\ 0 \\ 2 \\ 0 \\ 6 \\ 2 \\ 1 \\ 3 \\ 3 \\ 5 \\ 3 \\ 6 \\ 3 \\ 5 \\ 1 \\ 2 \\ 1 \\ 2 \\ 1 \\ 1$	0 2 1 7 2 4 47 4 4 4 4 4 4 4 4 4 4 4 4 4 4 4
Cevette, Dan Contreras, Jose Cumpton, Brandon Dodson, Zack Grilli, Jason Hollingsworth, Ethan Hughes, Jared Inman, Jeff Karstens, Jeff Karstens, Jeff Kasparek, Kenn Kingham, Nick Liriano, Francisco McDonald, James Miller, Quinton Morton, Charlie Navarro, Eliecer Pimentel, Stolmy Ramos, Jhonathan Sadler, Casey Sanz, Luis Taillon, Jameson	$\begin{array}{c} 0.0\\ 0.0\\ 0.0\\ 0.1\\ 0.1\\ 0.1\\ 0.0\\ 0.1\\ 0.1$	$\begin{array}{c} 0.00\\ 0.00\\ 0.00\\ 7.45\\ 13.50\\ 0.00\\ 3.55\\ 0.00\\ 2.65\\ 0.00\\ 2.65\\ 2.70\\ 13.50\\ 5.79\\ 3.26\\ 2.70\\ 13.50\\ 5.79\\ 3.41\\ 4.52\\ 3.61\\ 4.72\\ 3.61\\ 4.94\\ 3.67\\ \end{array}$	1       0         2       0         2       0         2       0         1       2         1       0         1       0         1       1         2       2         3       14         1       1         2       3         4       1         13       3         4       2         4       2         20       20	$\begin{array}{cccccccccccccccccccccccccccccccccccc$		0 0 0 0 0 0 0 0 0 0 0 0 0 0 0 0 0 0 0	1.0 2.1 2.0 9.2 4.0 2.0 17.0 4.0 60.2 73.1 2.2 4.2 57.2 18.2 75.2 75.2 77.1 47.2 130.1 62.0 110.1	0 3 0 11 8 2 70 1 15 2 70 4 4 9 10 76 74 53 116 61 112	$ \begin{array}{c} 0 \\ 1 \\ 0 \\ 9 \\ 6 \\ 0 \\ 38 \\ 0 \\ 5 \\ 27 \\ 24 \\ 4 \\ 3 \\ 25 \\ 44 \\ 3 \\ 25 \\ 54 \\ 38 \\ 54 \\ 35 \\ 35 \\ 35 \\ 35 \\ 35 \\ 35 \\ 35 \\ 35$	0 0 0 0 0 0 8 6 0 33 0 5 0 22 22 4 324 5 321 25 321 25 321 25 321 25 321 25 321 25 321 25 321 25 321 25 321 321 25 321 321 25 321 325 321 325 321 325 321 325 321 325 321 325 321 325 321 325 321 325 321 325 321 325 321 325 324 325 321 325	0 0 0 0 0 0 0 1 1 0 1 0 1 1 3 1 1 1 3 2 8 8 4 11 8 8	1 1 1 0 5 4 0 2 0 6 2 1 6 3 5 5 6 6 3 5 5 1 4 2 5 6 3 5 5 6 3 5 5 1 4 2 5 6 2 1 6 2 1 6 2 0 6 2 1 3 5 5 6 6 5 5 6 5 5 6 5 5 6 5 5 6 5 5 6 5 5 6 5 5 6 5 5 6 5 5 6 5 5 6 5 5 5 6 5 5 5 6 5 5 5 5 6 5 5 5 6 5 5 5 5 6 5 5 5 5 5 5 6 5 5 5 5 5 6 5	0 2 1 7 2 4 47 4 4 4 4 4 4 4 4 4 4 4 4 4 5 5 6 1 106
Cevette, Dan Contreras, Jose Cumpton, Brandon Dodson, Zack Grilli, Jason Hollingsworth, Ethan Hughes, Jared Inman, Jeff Karstens, Jeff Kasparek, Kenn Kingham, Nick Liriano, Francisco McDonald, James Miller, Quinton Morton, Charlie Navarro, Eliecer Pimentel, Stolmy Ramos, Jhonathan Sadler, Casey Sanz, Luis Taillon, Jameson Thornton, Zack	$\begin{array}{c} 0.0\\ 0.0\\ 0.0\\ 0.1\\ 0.1\\ 0.1\\ 0.1\\ 0.0\\ 4.5\\ 0.0\\ 1.1\\ 0.0\\ 4.3\\ 0.1\\ 1.1\\ 4.8\\ 4.3\\ 2.1\\ 1.7\\ 3.5\\ 4.7\\ 2.1 \end{array}$	$\begin{array}{c} 0.00\\ 0.00\\ 0.00\\ 7.45\\ 13.50\\ 0.00\\ 3.55\\ 0.00\\ 2.65\\ 0.00\\ 2.65\\ 0.00\\ 2.65\\ 0.00\\ 3.26\\ 2.70\\ 13.50\\ 5.79\\ 2.41\\ 4.52\\ 3.61\\ 4.72\\ 3.31\\ 4.94\\ 3.67\\ 2.00\\ \end{array}$	1       0         2       0         2       1         1       2         1       1         38       1         1       2         31       2         33       2         4       1         33       2         4       5         13       36         0       23         20       19	$\begin{array}{cccccccccccccccccccccccccccccccccccc$		0 0 0 0 0 0 0 0 0 0 0 0 0 0 0 0 0 0 0	1.0 2.1 2.0 9.2 4.0 2.0 17.0 4.0 60.2 73.1 2.2 4.2 57.2 18.2 75.2 18.2 75.1 47.2 130.1 62.0 110.1 36.0	0 3 0 11 8 2 70 1 15 2 62 70 4 4 4 9 10 76 74 53 116 61 112 24	0 1 0 9 6 0 38 0 5 2 27 24 4 3 25 5 44 6 25 44 325 54 38 54 38 5 9	$ \begin{array}{c} 0\\ 0\\ 0\\ 8\\ 6\\ 0\\ 33\\ 0\\ 5\\ 0\\ 22\\ 4\\ 32\\ 5\\ 38\\ 31\\ 25\\ 48\\ 34\\ 45\\ 8\\ \end{array} $	0 0 0 0 0 0 0 0 0 0 1 1 0 1 0 1 1 0 3 1 1 1 3 2 8 8 4 1 1 8 8 1	1 1 1 0 5 4 0 2 0 6 2 1 3 3 5 3 6 3 5 5 1 2 5 6 3 5 1 4 2 5 6 2 1 3 5 3 6 3 5 3 1 4 2 5 6 2 0 6 2 1 3 5 3 6 5 3 5 3 6 5 5 1 4 2 5 6 5 5 1 4 5 5 5 6 5 5 5 6 5 5 5 5 5 6 5 5 5 5 5	0 2 1 7 2 4 4 7 4 4 4 4 4 4 4 4 4 4 5 11 55 6 11 55 6 11 55 6 11 55 6 11 55 6 11 55 6 11 55 6 11 55 6 11 56 11 57 11 57 11 57 2 4 4 7 5 4 4 7 5 4 4 5 5 5 5 5 5 5 5 5 5
Cevette, Dan Contreras, Jose Cumpton, Brandon Dodson, Zack Grilli, Jason Hollingsworth, Ethan Hughes, Jared Inman, Jeff Karstens, Jeff Kasparek, Kenn Kingham, Nick Liriano, Francisco McDonald, James Miller, Quinton Morton, Charlie Navarro, Eliecer Pimentel, Stolmy Ramos, Jhonathan Sadler, Casey Sanz, Luis Taillon, Jameson Thornton, Zack Townsend, Jason	$\begin{array}{c} 0.0\\ 0.0\\ 0.0\\ 0.1\\ 0.1\\ 0.1\\ 0.0\\ 0.1\\ 0.1$	$\begin{array}{c} 0.00\\ 0.00\\ 0.00\\ 7.45\\ 13.50\\ 0.00\\ 3.55\\ 0.00\\ 2.65\\ 0.00\\ 3.26\\ 2.70\\ 13.50\\ 5.79\\ 2.70\\ 13.50\\ 5.79\\ 2.41\\ 4.52\\ 3.61\\ 4.52\\ 3.61\\ 4.72\\ 3.31\\ 4.94\\ 3.67\\ 2.00\\ 6.71\\ \end{array}$	1       0         2       0         2       0         1       2         1       0         10       0         11       1         12       2         138       14         1       1         231       2         231       2         231       2         344       15         133       3         24       15         133       13         201       13         36       19         36       19	$\begin{array}{cccccccccccccccccccccccccccccccccccc$		0 0 0 0 0 0 0 0 0 0 0 0 0 0 0 0 0 0 0	1.0 2.1 2.0 9.2 4.0 2.0 17.0 4.0 60.2 73.1 2.2 4.2 57.2 18.2 75.2 18.2 75.1 47.2 130.1 62.0 110.1 62.0 110.1 63.2	0 3 0 11 8 2 70 1 15 2 62 70 4 4 4 9 10 76 74 53 116 61 112 24 71	0 1 0 9 6 0 30 5 2 27 24 4 3 25 5 44 36 5 5 44 36 5 5 44 36 5 5 9 5 0	$ \begin{array}{c} 0\\ 0\\ 0\\ 8\\ 6\\ 0\\ 33\\ 0\\ 5\\ 0\\ 222\\ 4\\ 3\\ 25\\ 38\\ 31\\ 25\\ 8\\ 34\\ 45\\ 8\\ 40\\ \end{array} $	0 0 0 0 0 0 0 0 0 0 0 0 0 0 0 0 0 0 0	1 1 1 0 5 4 0 2 0 6 2 1 3 3 5 3 6 3 5 3 1 2 5 3 7 7	0 2 1 7 2 4 4 7 4 4 4 4 4 4 4 4 4 4 4 4 4 4 5 5 61 106 45 38
Cevette, Dan Contreras, Jose Cumpton, Brandon Dodson, Zack Grilli, Jason Hollingsworth, Ethan Hughes, Jared Inman, Jeff Karstens, Jeff Karstens, Jeff Kasparek, Kenn Kingham, Nick Liriano, Francisco McDonald, James Miller, Quinton Morton, Charlie Navarro, Eliecer Pimentel, Stolmy Ramos, Jhonathan Sadler, Casey Sanz, Luis Taillon, Jameson Thornton, Zack Townsend, Jason Vasquez, Andy	$\begin{array}{c} 0.0\\ 0.0\\ 0.0\\ 0.1\\ 0.1\\ 0.0\\ 0.1\\ 0.0\\ 0.1\\ 0.0\\ 0.1\\ 0.0\\ 0.1\\ 0.1$	$\begin{array}{c} 0.00\\ 0.00\\ 0.00\\ 7.45\\ 13.50\\ 0.00\\ 2.65\\ 0.00\\ 2.65\\ 0.00\\ 2.62\\ 2.70\\ 13.50\\ 2.70\\ 3.26\\ 2.70\\ 3.26\\ 2.70\\ 3.61\\ 4.72\\ 3.61\\ 4.72\\ 3.61\\ 4.72\\ 3.67\\ 2.00\\ 6.71\\ 0.00\\ \end{array}$	1       0         2       0         2       1         2       2         1       2         1       1         38       14         1       2         31       2         32       2         10       0         13       36         20       1         36       1         10       1	$\begin{array}{cccccccccccccccccccccccccccccccccccc$		0 0 0 0 0 0 0 0 0 0 0 0 0 0 0 0 0 0 0	1.0 2.1 2.0 9.2 4.0 2.0 83.2 2.0 17.0 4.0 60.2 73.1 2.2 4.2 57.2 18.2 75.2 75.2 75.2 130.1 62.0 110.1 36.0 130.1 62.0 110.1 36.0 53.2 1.0	0 3 0 11 8 2 70 1 15 2 70 4 4 70 4 4 9 10 76 74 53 116 61 112 24 70 112 24 70 70 70 70 70 70 70 70 70 70	$ \begin{array}{c} 0\\ 1\\ 0\\ 9\\ 6\\ 0\\ 38\\ 0\\ 5\\ 27\\ 24\\ 4\\ 325\\ 54\\ 36\\ 54\\ 35\\ 9\\ 50\\ 0\\ \end{array} $	$\begin{array}{c} 0\\ 0\\ 0\\ 8\\ 6\\ 0\\ 3\\ 0\\ 5\\ 0\\ 22\\ 4\\ 3\\ 24\\ 5\\ 381\\ 25\\ 48\\ 45\\ 8\\ 40\\ 0\\ \end{array}$		1 1 1 0 5 4 0 2 0 6 2 1 3 0 5 3 6 5 5 6 5 5 1 2 5 6 3 5 1 2 5 6 2 1 2 0 6 2 1 3 5 5 6 5 5 1 2 0 6 2 1 3 5 5 6 5 5 1 2 0 6 2 0 6 2 1 3 5 5 6 5 5 6 5 5 5 1 2 5 5 5 6 5 5 5 5 5 5 5 5 5 5 5 5 5 5 5	0 2 1 7 2 4 47 4 4 4 4 4 4 4 4 4 4 4 4 4 5 5 5 5
Cevette, Dan Contreras, Jose Cumpton, Brandon Dodson, Zack Grilli, Jason Hollingsworth, Ethan Hughes, Jared Inman, Jeff Karstens, Jeff Kasparek, Kenn Kingham, Nick Liriano, Francisco McDonald, James Miller, Quinton Morton, Charlie Navarro, Eliecer Pimentel, Stolmy Ramos, Jhonathan Sadler, Casey Sanz, Luis Taillon, Jameson Thornton, Zack Townsend, Jason	$\begin{array}{c} 0.0\\ 0.0\\ 0.0\\ 0.1\\ 0.1\\ 0.1\\ 0.0\\ 0.1\\ 0.1$	$\begin{array}{c} 0.00\\ 0.00\\ 0.00\\ 7.45\\ 13.50\\ 0.00\\ 3.55\\ 0.00\\ 2.65\\ 0.00\\ 3.26\\ 2.70\\ 13.50\\ 5.79\\ 2.70\\ 13.50\\ 5.79\\ 2.41\\ 4.52\\ 3.61\\ 4.52\\ 3.61\\ 4.72\\ 3.31\\ 4.94\\ 3.67\\ 2.00\\ 6.71\\ \end{array}$	1       0         2       0         2       1         2       2         1       2         1       1         38       1         1       1         2       2         31       2         20       13         13       36         13       20         19       36         1       38         1       1         36       1         36       1         36       1         36       1         37       36         38       31	$\begin{array}{cccccccccccccccccccccccccccccccccccc$		0 0 0 0 0 0 0 0 0 0 0 0 0 0 0 0 0 0 0	1.0 2.1 2.0 9.2 4.0 2.0 17.0 4.0 60.2 73.1 2.2 4.2 57.2 18.2 75.2 18.2 75.1 47.2 130.1 62.0 110.1 62.0 110.1 63.2	0 3 0 11 8 2 70 1 15 2 62 70 4 4 4 9 10 76 74 53 116 61 212 24 71	0 1 0 9 6 0 30 5 2 27 24 4 3 25 5 44 36 5 5 44 36 5 5 44 36 5 5 9 5 0	$ \begin{array}{c} 0\\ 0\\ 0\\ 8\\ 6\\ 0\\ 33\\ 0\\ 5\\ 0\\ 222\\ 4\\ 3\\ 25\\ 38\\ 31\\ 25\\ 8\\ 34\\ 45\\ 8\\ 40\\ \end{array} $	0 0 0 0 0 0 0 0 0 0 0 0 0 0 0 0 0 0 0	1 1 1 0 5 4 0 2 0 6 2 1 3 3 5 3 6 3 5 3 1 2 5 3 7 7	0 2 1 7 2 4 4 7 4 4 4 4 4 4 4 4 4 4 4 4 4 4 5 5 61 106 45 38




**HISTORY\RECORDS** 



# 2014 CURVE (61-81)


PLAYER	AVG	G	AB	R	н	2B	3B	HR	RBI	BB	<b>SO</b>	SB	CS
Allie, Stetson	.246	117	407	60	100	16	0	21	62	71	127	9	6
Barmes, Clint	.333	2	6	0	2	0	0	0	0	0	0	0	0
Bell, Josh	.287	24	94	13	27	2	0	0	7	8	12	4	1
Brown, Kelson	.295	51	129	8	38	3	1	0	8	4	18	3	2
Broxton, Keon	.275	127	407	67	112	22	9	15	52	59	122	25	6
Cabrera, Ramon	.239	12	46	5	11	5	0	1	5	3	6	0	1
Cunningham, Jarek	.246	101	309		76	16	4	8	27	27	69	3	4
Curry, Matt	.234	58	188		44	8	1	4	23	20	50	1	1
Diaz. Élias	.328	91	326	41	107	20	0	6	54	30	51	3	2
Emsley-Pai, Kawika	.000	3	8	2	0	0	Ō	Ō	Ō	4	4	Ō	Ō
Gamache, Dan	.275	39	138	22	38	11	0	6	27	11	32	Ó	1
Garcia, Willy	.271	126	439		119	27	5	18	63	24	145	8	4
Hanson, Alen	.280	118			135	21	12	11	58	31	88	25	11
Henriquez, Ralph	.129	25	85	7	11	2	0	2	6	1	23	1	0
Howard, Justin	.233	63	159		37	10	õ	3	10	15	41	1	õ
Maggi, Drew	.280	110			97	12	Õ	3	25	50	58	37	19
Ngoepe, Gift	.238	131	437		104	17	9	9	52	51	135	13	8
Paulino, Carlos	.200	22	71	5	21	4	ó	í	13	3	19	0	ĭ
Rojas, Jr., Mel	.303	53	195		59	11	1	5	36	23	34	6	4
Sosa, Junior	.360	12	25	2	9	3	ò	ŏ	1	1	3	ĭ	ō
Vasquez, Andy	.268	96	272	38	, 73	18	1	11	38	15	61	17	6
TOTALS	.265	142					43	124	575	457	1155		
									••••				
PLAYER	W-L	ERA	G	GS	CG SH	O SV	IP	н	R	ER	HR	BB	S0
Baker, Nate	3-1	1.71	17	0	0 0	0	26.1	24	9	5	1	13	22
Balester, Collin	1-4	6.55	10	0	0 0	1	11.0	10	9	8	2	9	10
Beckman, Ryan	3-4	2.62	45	0	0 0	5	55.0	44	18	16	2	21	28
Benedict, Matt	0-5	5.77	30		0 0	0	53.0	62	39	34	2	25	35
Castro, Orlando	0-0	11.25	2	2	0 0	0	8.0	13	10	10	1	4	8
de Leon, Emmanuel	1-2	3.56	31	0	0 0	3	48.0	57	24	19	2	20	35
Dodson, Zack	4-8	4.62	24	23	0 0	0	122.2	139	75	63	11	46	76
Harlan, Tom	3-3	3.71	11	10	0 0	0	60.2	60	29	25	6	17	26
Holdzkom, John	1-0	0.00	4	0	0 0	0	6.0	1	0	0	0	2	10
Inman, Jeff	5-0	1.09	18	0	0 0	1	24.2	18	3	3	0	11	18
Kasparek, Kenn	1-1	2.25	31	0	0 0	13	40.0	30	11	10	2	5	37
Kingham, Nick	1-7	3.04	12	12	0 0	0	71.0	71	35	24	3	25	54
Ludwig, Pat	3-4	5.63	8	7	0 0	0	40.0	53	26	25	4	14	24
Mann, Brandon	1-4	2.91	14	2	0 0	0	34.0	33	13	11	1	14	34
Miller, Quinton	1-2	4.04	24	0	0 0	4	35.2	37	18	16	3	24	30
Montero, Joan	3-4	6.02	28	7	0 0	0	61.1	84	50	41	2	37	31
Morris, Á.J.	5-1	1.98	14	9	0 0	0	59.0	48	17	13	4	18	40
Morton, Charlie	0-0	4.50	1	1	0 0	0	4.0	4	2	2	0	1	6
Nevarez, Matt	1-1	1.35	6	0	0 0	1	6.2	3	1	1	1	5	9
Pimentel, Stolmy	0-0	1.42	5	3	0 0	0	6.1	6	3	1	0	5	6
Ramos, Jhonathan	5-6	4.38	31	7	0 0	2	63.2	72	41	31	8	22	37
Rodriguez, Joely	6-11	4.84	30	21	2 0	1	134.0	151	80	72	10	43	73
Rodriguez, Wandy	0-1	10.38	2	2	0 0	0	8.2	11	11	10	3	6	7
Sample, Tyler	3-3	6.49	11		ŌŌ	Ō	34.2	35	30	25	2	30	28
Sampson, Adrian	10-5	2.55	24		ž 1	õ	148.0	125		42	10	30	99
Sanchez, Angel	0-2	4.32	6		ō	ŏ	33.1	40	18	16	5	10	21
Townsend, Jason	0-1	7.04	7		õ õ	ĭ	7.2	12	8	6	ŏ	5	11
Vasquez, Andy	0-0	8.31	4		õ õ	ò	4.1	5	4	4	2	2	2
Waldron, Tyler	0-0	0.00	1	•	õ õ	ŏ	1.0	ŏ	Ō	Ō	ō	ō	3
Yang, Yao-Hsun	0-1	6.48	11		õ õ	ŏ	16.2	15	12	12	ĭ	18	16
TOTALS	61-81	4.00	142	142	4 6	32	1225.			545	88	482	836



# 2015 CURVE (74-68)



PLAYER	AVG	G	AB	R	н	2B	3B	HR	RBI	BB	SO	SB	CS
Allie, Stetson	.205	120		45	84	17	0		58	47	135	6	3
Barnes, Barrett	.246	37	126	17	31	6	Õ		17	16	25	4	4
Bell, Josh	.307	96	368	47	113	17	6		60	44	50	7	4
Broxton, Keon	.302	45	179	35	54	12	4		26	19	51	11	6
Frazier. Adam	.324	103		59	122	21	4		30	34	42	11	7
Gamache. Dan	.335	74	245	32	82	13	1		37	17	36	3	6
Garcia, Willy	.314	53	204	26	64	7	2	5	29	11	47	3	2
Jones, JaCoby	.500	3	10	2	5	Ó	Ō		2	1	0	1	Ō
Meadows, Austin	.360	6	25	5	9	2	3		1	2	5	1	Ō
Moroff. Max	.293	136	523	79	153	28	6	7	51	70	111	17	13
Morris, Hunter	.133	12	30	2	4	1	Õ		4	1	5	Ó	Ö
Ngoepe, Gift	.260	71	246	31	64	12	2		25	24	66	3	6
Osuna, Jose	.288	85	323	46	93	20	2		52	17	61	6	3
Rojas Jr., Mel	.257	66	214	21	55	11	4		19	27	51	6	3
Salcedo, Edward	.238	73	214	20	51	12	1		30	21	40	3	4
Schwind, Jonathan	.109	22	46	4	5	2	1		3	2	15	2	Ó
Sosa, Junior	.286	4	7	1	2	ō	Ó		Ď	ō	2	ō	õ
Stallings, Jacob	.275	74	265	25	73	14	Ĩ		32	15	64	4	ĩ
Stewart, Chris	.333	2	6	0	2	0	Ó		0	1	1	0	1
Valle, Sebastian	.279	70	247	27	69	21	Õ		26	22	56	ĩ	2
Vasquez, Andy	.239	46	117	15	28	7	1		13	3	30	Ó	2
Weiss, Erich	.250	31	112	15	28	4	1		14	8	22	4	2
Wood, Eric	.237	101	334	39	79	11	3	2	28	32	88	3	7
TOTALS	.271	142	2 4753	3 603	1288	238	42		560	443	1055	96	76
			_						_				
PLAYER	<u>W-L</u>	ERA		<u>GS C</u>			IP 201	<u>H</u>	R	ER	HR	BB	<u>SO</u>
Balester, Collin	1-0	1.77		0 0	0	4	20.1	14	4	4	1	6	14
Barrios, Yhonathan	0-1	1.46		0 0	0	10	24.2	17	7	4	1 7	9 21	12
Benedict, Matt	5-7	6.03		16 1	0	0	97.0	126	67	65	1		47
Bleich, Jeremy	0-2	3.25		0 0	0	4	36.0	37	16	13		11	28
Brault, Steven	9-3	2.00		15 0	0	0	90.0	72	22	20	1	19	80
Creasy, Jason	12-8	4.41		25 0 27 1	0	1	147.0	163	79 78	72	12	52	71 89
Dodson, Zack	7-10	3.67			0 0	0	162.0	163		66	11 0	36	
DuRapau, Montana	0-0 0-1	0.00		0 0 1 0	0	0 0	1.1 5.1	0 4	0 6	0 6	U 1	0 3	3 3
Eppler, Tyler	0-1 5-3	10.13 2.43	•	12 0	0	0	5.1 63.0	4 41	6 22	о 17	2	3 19	3 82
Glasnow, Tyler				12 U 5 O	0	-				35			
Harlan, Tom	6-3 2-1	3.63 2.79		5 U 0 0	0	1 3	86.2 19.1	91 22	36		6 0	24 5	67 20
Inman, Jeff	3-6	3.46		0 0	0	3 7	67.2	64	6 43	6 26	8	23	20 32
Kuchno, John Kuhl. Chad	3-0 11-5	3.40 2.48		26 1	0	0	67.2 152.2	133	43 53	20 42	8 10	23 41	32 101
	0-3	2.40 7.50			0	1	30.0	42	26	42 25	5	14	31
McKinney, Brett Medina, Jhondaniel	3-6	2.76		0 0	0	12	62.0	42	20	19	2	37	44
Miller, Adam	0-0	2.78		0 0	0	0	1.0	2	1	1	0	1	2
Morton. Charlie	1-0	0.00		1 0	0	0	7.0	2	0	Ö	0	2	2 5
Perez, Clario	0-1	3.89			0	1	34.2	32	20	15	2	15	21
Salcedo, Edward	0-1	6.75		0 0	0	0	34.z 1.1	2	1	1	0	5	0
Sample, Tyler	0-1	7.56		0 0	0	0	8.1	7	7	7	1	11	7
Sanchez, Angel	8-1	2.79		13 0	0	0	77.1	72	27	24	4	19	49
Scahill, Rob	0-0	0.00		13 0	0	0	3.0	2	0	0	0	1	0
Schwind, Jonathan	0-0	0.00		0 0	0	0	3.0	2	0	0	0	3	0
Smith, Josh	0-0 1-4	5.29		0 0	0	0	3.z 47.2	3 42	29	28	3	3 34	0 31
Stallings, Jacob	0-0	0.00		0 0	0	0	47.2 0.1	42	0	0	0	0	0
Stock. Robert	0-0	14.54		0 0	0	0	4.1	2	9	7	0	10	4
Vasquez, Andy	0-0	4.50	-	0 0	0	0	4.0	4	2	2	1	2	4
VUJUUL, AIUV													
TOTALS	74-68			142 3	16	44	1257.2			 505	79	423	844



**HISTORY\RECORDS** 



HISTORY\RECORDS

# 2016 CURVE (76-64)

PLAYER	AVG	G	AB	R	н	2B	3B	HR	RBI	BB	SO	SB	CS
Allie, Stetson	.247	111	365	<b></b> 53	90	20		<u>пк</u> 16	63	42	110	1	2
Barnes, Barrett	.247	124		60	124	28		9	47	42	105	10	4
Diaz. Chris	.226	79	226	30	51	13		1	16	32	43	5	2
Diaz, Elias	.220	2	7	0	2	0	-	0	1	1	1	Ő	0 0
Escobar, Elvis	.200	29	, 112	21	27	2		2	7	10	26	2	2
Espinal, Edwin	.241	111		33	114	25		7	, 56	19	67	Ő	1
Feliz, Anderson	.256	106		39	89	22		4	32	35	88	7	1
Jhang, Jin-De	.298	54	188	20	56	13		1	21	11	12	1	ò
Maffei, Justin	.175	25	63	9	11	1		0	5	6	13	i	Ö
McGuire, Reese	.254	92	319	, 34	81	18	-	1	42	36	34	6	6
Meadows, Austin	.234	45	167	33	52	16		6	23	16	32	9	3
Morales, Tomas	.235	21	51	6	12	0		2	6	2	7	ó	Ő
Newman, Kevin	.233	61	233	41	67	11		2	28	26	24	6	3
Osuna, Jose	.269	70	253	34	68	18		6	38	23	44	1	1
Ramirez, Harold	.207	99	383	60	119	17		2	50	22	66	7	10
Schwind, Jonathan	.236	75	165	22	39	7		3	21	21	40	2	2
Stewart, Chris	.200	10	25	6	5	Ó		0	3	8	1	Ő	Ó
Weiss, Erich	.200	127		56	126	24	-	6	65	49	90	6	3
Wood, Eric	.249	118		63	100	20	5	16	50	52	88	5	4
TOTALS	.247	140			1231			84	577	457	956	67	42
						o ov							~~
PLAYER	<b>W-L</b> 4-1	<b>ERA</b> 6.07		<b>SS C</b>	G SH 0	0 SV 0	1P 29.2	H 34	<b>R</b> 24	<b>ER</b> 20	<b>HR</b> 2	<b>BB</b> 10	<u>50</u> 16
Creasy, Jason Dickson, Cody	4-1 10-5	3.66		26 1	0	1	29.2 140.0	34 127		20 57	2	<b>93</b>	105
DuRapau, Montana	3-3	3.65		) 0	0	22	49.1	43	21	20	6	19	51
Duncan, Frank	3-3 3-2	2.36		2 0	0	0	26.2	23	8	20 7	0	7	24
Eppler. Tyler	3-2 9-10	2.30		27 1	0	0	162.1	176		7 72	14	33	106
Glasnow, Tyler	0-0	3.00		2 0	0	0	6.0	4	2	2	14	6	100
Haley, Trey	0-0	4.35		) 0	0	0	10.1	10	5	5	1	11	11
Hirsch, Henry	0-0	0.00		) 0	0	0	1.0	1	0	0	0	0	1
Holmes, Clay	10-9	4.22		26 0	0	0	136.1	138		64	10	64	101
Kingham, Nick	1-1	4.22 5.73		2 0	0	0	11.0	6	7	04 7	10	4	101
Kuchno, John	2-1	3.00		2 0	0	0	24.0	17	9	8	4	8	18
Lakind, Jared	2-1 5-1	2.59		0	Ő	7	66.0	50	, 19	19	3	28	62
Lopez, Junior	0-0	0.00		) O	Ő	Ó	2.0	2	Ó	0	0	1	0
Maffei, Justin	0-0	9.00		) 0	Ő	0	1.0	3	1	1	0	Ó	0
McKinney, Brett	2-2	3.90		) 0	Ő	2	67.0	67	32	29	3	27	65
McRae, Alex	8-6	4.79		5 1	Ő	0	88.1	114		47	7	25	67
Medina, Jhondaniel	2-2	3.70		) 0	Ő	0	56.0	42	26	23	5	31	60
Neverauskas, Dovydas	1-0	2.57		) 0	0	1	28.0	12	10	8	0	11	32
Rosario, Miguel	2-2	1.87		) 0	0	0	33.2	19	7	7	1	13	29
Santana, Edgar	2-2	2.83		) 0	0	2	41.1	32	13	13	4	11	39
Schwind, Jonathan	0-0	0.00		) 0	Ő	0	41.1	1	0	0	0	5	2
Smith, Josh	2-2	6.44	-	) 0	0	2	4.2 57.1	61	44	41	8	30	61
Vogelsong, Ryan	2-2 1-0	8.44 2.45		2 0	0	2	11.0	8	3	3	o 1	2	4
Waddell, Brandon	7-9	4.12		20 0	0	0	118.0	122		5 54	9	61	4 94
Whitehead. David	2-6	7.83		1 0	0	0	46.0	52	45	40	5	47	24
TOTALS	<b>76-64</b>			40 3	8	37	1217.0			<u>547</u>	93	547	<u>993</u>



# 2017 CURVE (74-66)




PLAYER	AVG	<u> </u>	AB	<u>R</u>	H	<u>2B</u>	<u>3B</u>		RBI	BB	<u>S0</u>	SB	CS
Chavez, Zane	.111	19	63 24	5	7 9	1 1	0 2		5	5 6	9	0 1	0
Diaz, Chris Escobar, Elvis	.375 .277	10 116		6 42	9 106	12	2 5		3 32	о 25	6 69	5	0 7
Espinal, Edwin	.277	95	363 367	42	108	25	0		52 72	18	67 48	0	1
Feliz, Anderson	.203	48	175	23	43	25	3		72 21	26	40	9	4
George, Jordan	.302	30	106	14	43 32	9	0		18	8	12	1	0
Hill, Logan	.278	22	79	12	22	5	0		7	14	21	ò	Ő
Hughston, Casey	.200	2	5	0	1	Ő	1		2	0	3	Ő	Ő
Jhang, Jin-De	.231	72	273	29	63	9	2		25	17	24	1	Ő
Joe. Connor	.240	74	242	29	58	11	4		30	34	40	2	4
Kramer, Kevin	.297	53	202	31	60	17	3		27	17	50	7	2
Luplow, Jordan	.287	73	254	45	73	15	Ō		37	29	45	1	3
Maffei, Justin	.258	32	89	15	23	3	0	0	4	16	16	4	1
Mathisen, Wyatt	.272	114	375	43	102	16	2	5 3	31	44	75	3	2
Morales, Tomas	.188	36	117	7	22	6	0	2	14	6	24	2	0
Newman, Kevin	.259	82	343	42	89	18	2	4 :	30	22	40	4	2
Ratledge, Logan	.108	15	37	2	4	1	0		)	3	10	0	0
Reyes, Pablo	.274	115		62	115	21	3		50	51	70	21	14
Schwind, Jonathan	.353	12	17	4	6	2	0		5	1	4	1	0
Simpson, Chase	.176	43	125	13	22	5	1		13	9	42	1	2
Suchy, Michael	.200	78	250	31	50	8	1		17	21	95	2	2
Suiter, Jerrick	.285	100		47	99	20	3		58	47	83	7	2
Tolman, Mitchell	.222	3	9	1	2	1	0		5	0	2	0	0
Tucker, Cole	.257	42	167	25	43	4	5		18	21	31	11	3
Williams, Jackson	.212	25	85	9	18	1	0		7	9	18	0	0
TOTALS	.255	140	4666	5 584	1192	223	37	99	540	454	931	83	49
PLAYER	W-L	ERA	G	GS C	G SH	o sv	IP	н	R	ER	HR	BB	S0
Agrazal, Dario	0-1	4.50		1 0	0	0	4.0	3	2	2	0	2	2
Anderson, Tanner	10-8	3.38	30	19 0	0	0	133.1	134	54	50	6	33	97
Borden, Buddy	5-1	2.37	23	0 0	0	1	38.0	25	13	10	1	25	36
Brentz, Jake	0-1	5.79		0 0		0	14.0	7	9	9	3	15	16
Brubaker, J.T.	7-6	4.44		24 0	-	0	129.2	150	73	64	9	45	109
Coley, Austin	6-4	3.01		23 0		0	143.2	144	49	48	10	31	114
Cumpton, Brandon	3-3	4.50		0 0		1	20.0	24	12	10	2	9	18
Diaz, Chris	0-0	27.00		0 0		0	1.0	3	3	3	1	0	0
Dickson, Cody	2-4	5.85		6 0		0	32.1	39	22	21	8	20	31
DuRapau, Montana	2-2	1.49		0 0	•	14	36.1	28	7	6	0	14	39 67
Garcia, Yeudy	4-7	5.25		11 0	-	5	72.0	76	48 3	42	8 2	46	
Hellweg, Johnny Heredia, Luis	0-1 3-3	4.50 3.10		0 0 0 0		0 2	6.0 52.1	5 41	3 18	3 18	2	1 31	6 43
Keller, Mitch	3-3 2-2	3.10		000 600		0	34.2	25	16	12	2	11	43 45
Keselica, Sean	4-2	3.54		30	-	3	73.2	67	34	29	2	39	43 72
Kuchno, John	4-2 0-1	8.38		0 0		1	9.2	18	10	9	Ó	3	9
Lakind, Jared	1-1	6.81		0 0		2	35.2	49	29	27	3	17	38
McRae, Alex	10-5	3.61		25 1	Ő	Ō	149.2	170	71	60	9	36	89
Morales, Tomas	1-1	3.86				ŏ	2.1	2	1	1	ó	2	0
Rosario, Miguel	3-1	1.80		õ õ		3	45.0	36	12	9	1	35	43
Sadler, Casey	2-3	3.91		6 1	Õ	Õ	48.1	49	21	21	5	3	40
Scioneaux, Tate	6-5	2.39		ŏ Ö		14	83.0	67	27	22	4	15	67
Simpson, Chase	0-1	16.2		õ õ		0	1.2	4	3	3	Ō	1	1
Taillon, Jameson	0-0	0.00		1 0	Ō	Ō	3.0	1	Ō	Ō	Ō	1	6
Waddell, Brandon	3-3	3.55		15 0	Ō	Ō	66	60	28	26	3	27	56
Zamora, Daniel	0-0	0.00	_	0 0		0	3.0	2	0	0	0	2	2
TOTALS	74-66		140	140 2	9	46	1238.	1 1229	563	505	82	464	1046
CONTRACTOR OF THE PARTY OF THE	transmission in the	······	1 m						L'AL CONTRACTOR				Contraction of the local division of the loc





# 2018 CURVE (78-60)

	41/0	0				20	20	шъ	DDI	DD	60	CD	20
PLAYER Alemais, Stephen	AVG .279	<u> </u>	<b>AB</b> 402	<b>R</b> 56	<u>H</u> 112	2B 16	3B 4	<u>HR</u>	<b>RBI</b> 34	<b>BB</b> 44	<u>50</u> 69	<u>SB</u> 16	<u>CS</u> 9
Bormann, John	.279	2	3	0	0	0		0	34 0	3	1	10	0
Cervelli, Francisco	.200	2	5	0	1	0		0	0	3	3	Ó	0
Craig, Will	.248	132		73	119	30		20	102	42	128	6	3
Escobar, Elvis	.151	40	106	6	16	0		0	9	3	21	3	1
Gaffney, Tyler	.194	51	124	20	24	4		3	í5	12	27	4	ò
George, Jordan	.263	110		46	90	12		5	43	41	47	ō	1
Harrison, Josh	.167	3	12	2	2	0		ŏ	1	1	3	ŏ	ò
Haves, Ke'Bryan	.293	ĭ17		64	128	31		7	47	57	84	12	5
Hill, Logan	.228	117		48	89	14		17	72	41	132	1	5
Jackson, Bralin	.214	64	206	19	44	7		3	14	11	63	5	3
Jhang, Jin-De	.320	35	122	13	39	8		ĭ	23	11	14	ŏ	õ
Kelley, Christian	.235	90	311	36	73	13		8	38	25	64	Ō	Ō
Krause, Kevin	.000	2	3	Ō	Ó	Ó		Ō	Ō	1	1	Ō	Ō
Martin, Jason	.325	68	255	49	83	13		9	34	28	61	7	8
Mathisen, Wyatt	.385	12	26	9	10	3		1	3	11	7	1	1
Pabst, Arden	.193	19	57	6	11	2	0	2	7	5	15	0	1
Ratledge, Logan	.182	28	55	6	10	3	Ō	2	8	5	13	1	Ó
Reyes, Alfredo	.250	34	108	16	27	4		1	11	10	37	11	1
Reves, Pablo	.244	12	45	3	11	3	0	0	5	4	5	3	0
Reynolds, Bryan	.302	88	331	56	100	18	3	7	46	43	73	4	4
Tucker, Cole	.259	133	<b>3</b> 517	77	134	21	7	5	44	55	104	35	12
Williams, Jackson	.219	10	32	1	7	0		1	5	2	4	0	0
Team Total	.255	138	3 447	7 613	1142	202	38	93	568	467	1020	110	54
PLAYER	W-L	ERA	G	GS C	G SH	o sv	IP	н	R	ER	HR	BB	S0
Agrazal, Dario	5-6	3.99	15	14 0			85.2	91	41	38	9	13	52
Brentz, Jake	0-1	13.50	12	0 0		ŏ	11.1	12	19	17	í	21	15
Brubaker, J.T.	2-2	1.80	6	6 Ŭ		ŏ	35.0	29	9	7	1	8	35
Burdi, Nick	0-0	6.75	3	õ õ		ŏ	4.0	6	3	3	ò	2	3
Coley, Austin	2-0	3.57	5	5 0	ŏ	ŏ	22.2	24	9	9	ĩ	8	14
DuRapau, Montana	0-1	2.89	8	õ õ		2	9.1	7	3	3	1	ŏ	13
Eckelman, Matt	1-1	1.82	23	õ õ		11	24.2	18	7	5	1	15	17
Escobar, Élvis	1-0	12.46	3	Õ Õ		Ó	4.1	7	6	6	1	5	8
Escobar, Luis	4-0	4.54	7	7 0	Ō	Ō	35.2	30	18	18	4	21	25
Garcia, Yeudy	2-5	5.23	37	Ô Õ	Ō	3	53.1	53	35	31	3	32	68
Hartlieb, Geoff	8-2	3.24	47	0 0	0	10	58.1	56	29	21	3	24	56
Hearn, Ťaylor	3-6	3.12	19	19 2	1	0	104	75	41	36	6	38	107
Helton, Bret	6-6	6.12	35	1 0	0	0	60.1	62	46	41	8	38	45
Hightower, Scooter	2-1	2.41	11	7 0	0	0	37.1	30	13	10	1	9	31
Jackson, Bralin	0-0	0.00	1	0 0	0	0	0.1	0	0	0	0	0	0
Keller, Mitch	9-2	2.72	14	14 0		0	86.0	64	29	26	7	32	76
Keselica, Sean	2-3	4.94	40	1 0		0	58.1	39	34	32	4	43	49
Kingham, Nick	0-1	7.20	1	1 0		0	5.0	7	4	4	0	1	4
Liranzo, Jesus	0-0	0.00	9	0 0	0	4	12.0	7	0	0	0	3	18
Marvel, James	3-1	3.00	5	5 1	0	0	33.0	29	11	11	1	9	22
Musgrove, Joe	0-1	2.25	1	1 0		0	4.0	2	1	1	1	0	4
Ratledge, Logan	0-0	2.08	3	0 0	0	1	4.1	2	1	1	0	4	4
Romero, Enny	0-0	0.00	2	0 0	0	0	2.0	1	0	0	0	1	1
Scioneaux, Tate	2-3	4.87	43	2 0	0	7	61.0	71	39	33	10	19	69
Sendelbach, Logan	4-3	4.24	35	3 0	•	0	70.0	68	34	33	6	41	47
Street, Sam	0-0	0.00	3	0 0		1	3.0	2	1	0	0	0	3
Vasquez, Pedro	2-6	5.12	13	12 0		0	63.1	70	40	36	9	18	46
Vera, Eduardo	8-3	3.62	17	17 0	•	0	97.0	83	41	39	11	23	68
Vieaux, Cam	9-5	3.59	15	15 0		0	87.2	79	35	35	10	17	72
Waddell, Brandon	2-1	2.68	9	8 0		0	53.2	39	18	16	4	19	43
Weiman, Blake	1-0	0.00	3	0 0		0	6.2	4	0	0	0	1	5
Team Total	78-60	3.85	138	138 3	11	39	1193.1	106	7 567	510	103	465	1020



# 2019 CURVE (69-71)



**HISTORY\RECORDS** 

PLAYER         AVG         G         AB         R         H         2B         3B         HR         RBI         BB         SO         SB         CS           Francisco Cervelii         333         1         3         0         1         1         0														
Stepten Alemais         267         12         45         4         12         0         0         0         2         1         9         2         0           Francisco Cevelli         333         1         1         1         0		AVG	G	ΔR	R	н	2B	3 <b>B</b>	HR	RBI	RR	50	SB	CS
Francisco Cervelli         333         1         3         0         1         1         0														
Oneii Cruz         269         35         119         14         32         8         3         1         17         15         35         3         1           Robbie Clendinning         241         58         184         21         48         7         1         5         31         24         65         2         1           Brain Jackson         257         95         272         32         70         13         2         0         0         0         1         2         0         16         71         7         2           Bigh Madrins         260         132         457         50         119         26         2         8         55         43         97         3         4           Jesse Medrano         0.56         7         18         1         1         0         0         0         0         8         14         2         10         13         44         10         3         44         13         44         23         11         77         7         13         45         13         44         50         14         13         44         23         11         77														
Jason Delay         224         67         231         22         54         12         1         8         37         13         63         1         0           Logan Hill         258         113         407         53         105         27         3         12         69         42         120         1         2           Bilgh Madris         258         95         277         35         12         0         0         1         3         0         0           Jesse Medrano         0.56         7         18         1         1         0         0         0         1         3         0         0         0         0         1         3         0         0         0         0         1         3         0         0         0         0         1         3         4         2         1         3         4         113         3         0         3         3         4         2         1         3         1         1         3         0         2         3         13         1         3         1         0         3         1         1         3         1         0 </td <td></td>														
Robbic Clendinning         261         58         184         21         48         7         1         5         31         24         65         2         1           Brain Jackson         257         95         272         32         70         13         2         0         20         16         71         7         2           Brain Jackson         257         95         277         32         0         0         0         0         13         30         0           Gift Ngoepe         100         14         30         5         3         0         0         0         8         14         2         1           Jared Oliva         277         123         447         70         124         24         6         6         42         104         13         3         10         3         3         0         1         1         16         177         7         3         3         10         1         16         16         17         7         2         3         1         14         1         1         38         17         37         2         3         16         14														
Logan Hill         258         113         407         53         105         27         3         12         69         42         120         1         2           Briain Jackson         257         95         77         72         32         70         13         2         0         0         16         71         7         2           Briain Jackson         257         95         77         123         447         70         124         24         6         6         42         42         104         36         10           Jared Oliva         277         123         447         70         124         24         6         6         42         42         104         36         10           Hunter Owen         295         68         237         45         70         15         2         15         44         11         34         42         31         11         73         0         3           Ident Dep         255         100         282         100         283         14         50         14         11         31         32         15         10         30         22         2 </td <td></td>														
Bräck         Bräck <th< td=""><td></td><td></td><td></td><td></td><td></td><td></td><td></td><td></td><td></td><td></td><td></td><td></td><td></td><td></td></th<>														
Bilgh Madris       260       132       457       50       119       26       2       8       55       43       99       3       4         Jesse Medrano       .056       7       18       1       1       0       0       0       0       8       14       2       1         Gift Ngoepe       .100       14       30       5       3       0       0       0       8       14       2       1         Arden Pabor       .192       73       250       18       48       11       3       4       23       11       73       0       3         Arden Pabor       .192       73       250       18       48       11       3       4       23       11       73       0       3       3         Arden Pabor       .252       100       282       30       14       0       4       39       2       77       22       20       20       5       4       22       77       2       2       3       4       32       47       100       10       10       10       10       10       10       10       10       10       10								2						2
$\begin{array}{cccccccccccccccccccccccccccccccccccc$								2						
Ciff Rigoepe         100         14         30         5         3         0         0         0         0         8         14         2         1           Jared Oliva         277         123         447         70         15         2         15         44         17         75         1         3           Arden Pabor         192         73         250         18         48         11         3         4         23         11         73         0         3           Prent Pope         252         100         282         30         1         15         1         2         22         26         58         7         3           Affredo Reyes         .176         54         148         11         26         6         1         1         92         56         7         5           Jarrel Neeney         .176         15         10         3         0         2         5         4         22         0         2         2         0         10         10         10         10         10         10         10         10         10         10         10         10         10														
$ \begin{array}{c c c c c c c c c c c c c c c c c c c $										•	•			
Hunter Owen         295         68         237         45         70         15         2         15         44         17         75         1         3           Arden Pabet         106         25         10         82         10         1         1         75         1         3           Brett Pope         252         100         282         30         71         15         1         2         22         24         58         7         3           Alfredo Reyes         .176         54         148         11         26         6         1         1         9         20         56         7         5           Darrell Sweeney         .176         51         51         50         3         0         2         5         4         22         0         10         6         29         1         0         3         0         2         5         4         22         0         10         6         3         3         106         12         2         2         0         1         6         6         3         3         367         122         87         48         10         0 <td></td>														
$ \begin{array}{c c c c c c c c c c c c c c c c c c c $														
Pyan Peurifoy.106.26.47.6.5.0.0.1.1.6.19.0.1Brett Pope.282.100.282.30.71.151.2.22.26.58.7.5Chris Sharpe.116.54.148.11.26.6.1.1.9.20.56.7.5Chris Sharpe.216.68.231.44.50.14.1.11.38.17.67.2.2Darnell Sweeney.196.15.51.51.51.51.51.3.2.2.2.77.2.2Darnell Sweeney.198.33.106.12.21.2.0.0.25.4.20.2.2.77.2.2Cody Botton3.198.106.12.21.2.0.0.25.26.6.6.3Sean Brady.51.1.36.5.22.22.1.00.25.27.26.6.6.3.3Sean Brady.51.1.37.2.2.0.0.11.26.6.6.3 </td <td></td> <td></td> <td></td> <td></td> <td></td> <td></td> <td></td> <td>2</td> <td></td> <td></td> <td></td> <td></td> <td></td> <td></td>								2						
$ \begin{array}{cccccccccccccccccccccccccccccccccccc$														
$ \begin{array}{c c c c c c c c c c c c c c c c c c c $														
Chris Sharpe         216         68         231         44         50         14         1         11         138         17         67         2         3           Darnel Sweeney         196         15         51         5         10         3         0         2         5         4         22         7         2         2           Mitchell Tolman         254         116         401         56         102         12         2         0         10         6         27         1         0           TOTALS         241         140         4488         544         1081         218         31         85         503         387         1222         87         48           Dario Agrazat         1-1         3.60         4         0         0         28         17         67         5         15         36         7         26         26         6         16         33         9         9         0         0         28.0         29         10         13         30         19           Cody Bolton         2-3         58.5         9         9         0         0         0         24.0														3
$\begin{array}{rrrrrrrrrrrrrrrrrrrrrrrrrrrrrrrrrrrr$														5
Darnell Sweeney         196         15         51         5         10         3         0         2         5         4         22         0         2           Mitchell Tolman         254         116         401         56         102         12         2         0         10         6         29         1         0           TOTALS         241         140         4488         544         1081         218         31         85         503         387         1222         87         48           PLAYER         W-L         ERA         G         GS         CG         SH0         SV         IP         H         R         ER         HR         BB         SO           Dario Agrazal         1-1         3.00         2         2.50         29         10         10         3         0         19         0         0         0         11.5         6.51         3.68         82           Jake Brentz         0-1         0.77         9         0         0         0         11.26         6         1         1         0         3         3         3         3         33         33         33														
Mitchell Tolman       254       116       401       56       102       18       3       4       32       47       100       10       5         Adrian Valerio       .798       .33       106       12       21       2       0       10       6       29       1       0         TOTALS       .241       140       .4488       544       1081       218       31       85       503       387       1222       87       48         Dario Agrazal       .1-1       3.60       4       4       0       0       0       250.       29       10       10       3       0       17       26       26       6       16       33       33       33       35       67       56       15       36       82       33       34       33       10       10       138.0       132       27       16       33       33       34       33       10       10       138.0       133       11       0       10       138.0       133       11       0       10       33       10       10       12.2       29       17       14       5       13       13       10       10 </td <td></td>														
Adrian Valerio1983310612212201062910TOTALS24114044885441081218318550338712228748PLAYERW-LERAGGCSCCSHO0025025027110103019Cody Bolton2-35.8599000040.037262661633Sean Brady5-113.652222110138.01356756153682Jake BrentzC-10.7790001126.029171451323Jake Brentz3-13.77310002.45.2311091642Jake Celeriad3-43.7628100138.138181651236Jake Celeriad3-345.1002348.243211832545Matt Eckelman1-53.3345.1002348.243211832545Nicholas Economos0-38.834300024.1351711918Matt Eckelman1-53.3														
TOTALS         .241         140         4488         544         1081         218         31         85         503         387         1222         87         48           PLAYER         W-L         ERA         G         GS         CG         SHO         SV         IP         H         R         ER         HR         BB         50           Dario Agrazal         1-1         3.60         4         4         0         0         25.0         29         10         10         3         0         19           Cody Bolton         2-3         5.85         9         9         0         0         0         125.6         756         15         36         82           Jake Brentz         0-1         0.77         9         0         0         126.0         29         17         14         5         13         23           Blake Cederlind         5-1         1.77         31         0         0         0         24.1         35         17         11         1         9         18           Austin Colegar         3-4         3         0         0         0         5.0         4         11														
PLAYER         W-L         ERA         G         GS         CG         SHO         SV         IP         H         R         ER         HR         BB         SO           Dario Agrazal         1-1         3.60         4         0         0         0         25.0         29         10         10         3         0         19           Cody Bolton         2-3         5.85         9         9         0         0         40.0         37         26         26         6         16         33           Sean Brady         5-11         3.65         22         22         1         1         0         38.0         135         67         56         15         36         82           Jake Brentz         0-1         0.77         9         0         0         24.0         29         17         14         5         13         23           Blake Cederlind         5-1         1.77         31         0         0         23         48.2         43         17         1         1         9         18           Matt Eckelman         1-5         3.33         45         1         0         0 <td< td=""><td></td><td></td><td></td><td></td><td></td><td></td><td></td><td>2</td><td></td><td></td><td></td><td></td><td></td><td></td></td<>								2						
$ \begin{array}{c ccccccccccccccccccccccccccccccccccc$	TUTALS	.241	140	4488	544	1081	218	31	85	503	387	1222	87	48
$ \begin{array}{c ccccccccccccccccccccccccccccccccccc$		W/_I			s n	2 540	n sv	ID	н	D	ED	Цр	RR	50
Sean Brady         5-11         3.65         22         22         1         0         136.0         135         67         56         15         36         82           Jake Brentz         0-1         0.77         9         0         0         0         11.2         6         1         1         0         3         13           Vicente Campos         2-2         4.85         20         0         0         1         2.60.2         29         17         14         5         13         23           Blake Cederlind         5-1         1.77         31         0         0         1         38.1         38         18         16         5         12         36           Austin Coley         2-2         4.07         16         4         0         0         24.1         35         17         11         1         9         18           Matt Eckelman         1-5         3.33         45         1         0         0         23         48.2         43         21         18         3         25         45           Nicholas Economos         0-3         8.83         4         3         0         0 <td></td>														
Jake Bren <sup>2</sup> 0-10.779000011.26110313Vicente Campos2-24.8520000124.523110911642Jeel Cesar3-43.7628100138.138181651236Austin Coley2-24.07164002348.243211832545Nicholas Economos0-38.834300017.12418174717Etvis Escobar1-01.80300005.0411016Yeuy Garcia1-26.1033200025.2033252583148Scooter Hightower2-56.021090004.3151322981221Clay Holmes1-06.75200001.010002211<														82
Vicente Campos         2-2         4.85         20         0         0         1         26.0         29         17         14         5         13         23           Blake Cederlind         5-1         1.77         31         0         0         2         45.2         31         10         9         1         16         42           Joel Cesar         3-4         3.76         28         1         0         0         1         38.1         38         18         16         5         12         36           Austin Coley         2-2         4.07         16         4         0         0         0         24.1         35         17         11         1         9         18           Matt Eckelman         1-5         3.33         45         1         0         0         23         48.2         43         21         18         17         4         7         17           Evid Garcia         1-2         6.10         33         2         0         0         162.0         76         45         42         4         34         53           Angel German         3-3         0.0         1.0														
Blake Cederlind $5-1$ $1.77$ $31$ $0$ $0$ $0$ $2$ $45.2$ $31$ $10$ $9$ $1$ $16$ $42$ Joel Cesar $3.4$ $3.76$ $28$ $1$ $0$ $0$ $1$ $38.1$ $38$ $18$ $16$ $5$ $12$ $36$ Austin Coley $2-2$ $407$ $16$ $4$ $0$ $0$ $24.1$ $35$ $17$ $11$ $1$ $9$ $18$ Matt Eckelman $1-5$ $3.33$ $45$ $1$ $0$ $0$ $23$ $48.2$ $43$ $21$ $18$ $3$ $25$ $45$ Nicholas Economos $0-3$ $8.83$ $4$ $3$ $0$ $0$ $0$ $1$ $11$ $0$ $1$ $6$ Yeudy Garcia $1-2$ $6.10$ $33$ $2$ $0$ $0$ $1$ $62.0$ $76$ $455$ $42$ $4$ $34$ $53$ Angel German $3-3$ $4.33$ $39$ $0$ $0$ $2$ $25.0$ $33$ $25$ $25$ $8$ $31$ $48$ Scooter Hightower $2-5$ $6.02$ $10$ $9$ $0$ $0$ $4.31$ $51$ $32$ $29$ $8$ $12$ $21$ Clay Holmes $1-0$ $6.75$ $2$ $0$ $0$ $0$ $1.0$ $1$ $0$ $0$ $2$ $2$ Clay Holmes $1-0$ $6.50$ $0$ $0$ $0$ $0$ $0$ $1.0$ $1.0$ $1$ $1.3$ Jace Machel $0-0$ $0.0$														
Joel Cesar       3-4       3.76       28       1       0       0       1       38.1       38       18       16       5       12       36         Austin Coley       2-2       4.07       16       4       0       0       0       24.1       35       17       11       1       9       18         Matt Eckelman       1-5       3.33       45       1       0       0       23       48.2       43       21       18       3       25       45         Nicholas Economos       0-3       8.83       4       3       0       0       0       17.1       24       18       17       4       7       17         Elvis Escobar       1-0       1.80       3       0       0       0       25.0       33       25       25       8       31       48         Scooter Hightower       2-5       6.02       10       9       0       0       4.0       5       3       3       0       1       3       JaceJacques       0-0       0.00       1.0       1.0       1.0       1.1       1       1       1       1       1       1       1.1       1.1														
Austin Coley       2-2       4.07       16       4       0       0       0       24.1       35       17       11       1       9       18         Matt Eckelman       1-5       3.33       45       1       0       0       23       48.2       43       21       18       3       25       45         Nicholas Economos       0-3       8.83       4       3       0       0       0       17.1       24       18       17       4       7       17         Richolas Economos       0-3       8.83       4       3       0       0       0       17.1       24       18       17       4       7       17       17         Vicholas Economos       0-3       4.33       39       0       0       0       50       4       1       1       0       1       6         Scooter Hightower       2-5       6.02       10       9       0       0       0       4.0       5       3       3       0       1       3       227       8       12       21         Clay Holmes       1-0       6.75       2       0       0       0       0											,			
Matt Eckelman         1-5         3.33         45         1         0         0         23         48.2         43         21         18         3         25         45           Nicholas Economos         0-3         8.83         4         3         0         0         0         17.1         24         18         17         4         7         17           Elvis Escobar         1-0         1.80         3         0         0         0         5.0         4         1         1         0         1         6           Yeudy Garcia         1-2         6.10         33         2         0         1         62.0         76         45         42         4         34         53           Angel German         3-3         4.33         39         0         0         2         52.0         33         25         25         8         31         48           Scooter Hightower         2-5         6.02         10         9         0         0         43.1         51         32         29         8         12         21           Clay Holmes         1-0         0.00         7         0         0														
Nicholas Economos         0-3         8.83         4         3         0         0         17.1         24         18         17         4         7         17           Elvis Escobar         1-0         1.80         3         0         0         0         5.0         4         1         1         0         1         6           Yeudy Garcia         1-2         6.10         33         2         0         0         1         62.0         76         45         42         4         34         53           Angel German         3-3         4.33         39         0         0         0         2         52.0         33         25         25         8         31         48           Scooter Hightower         2-5         6.02         10         9         0         0         0         4.0         5         3         3         0         1         3         Joe Jacques         0         0         0         0         0         0         0         1.0         1         1         1         1         1         1         1         1         1         1         1         1         1         3														
Elvis Escobar       1-0       1.80       3       0       0       0       5.0       4       1       1       0       1       6         Yeudy Garcia       1-2       6.10       33       2       0       0       1       62.0       76       45       42       4       34       53         Angel German       3-3       4.33       39       0       0       0       2       52.0       33       25       25       8       31       48         Scooter Hightower       2-5       6.02       10       9       0       0       0       43.1       51       32       29       8       12       21         Clay Holmes       1-0       6.75       2       0       0       0       1.0       1       0       0       29       8       12       21         Clay Holmes       1-0       6.75       2       0       0       0       1.0       1       1       1       1       3       3       0       1       3       29       2       2       1       1       1       1       1       1       1       1       1       1       1 <t< td=""><td></td><td></td><td></td><td></td><td></td><td></td><td></td><td></td><td></td><td></td><td></td><td></td><td></td><td></td></t<>														
Yeudy Garcia1-26.10332001 $62.0$ $76$ $45$ $42$ 4 $34$ $53$ Angel German3-3 $4.33$ $39$ 0002 $52.0$ $33$ $25$ $25$ $8$ $31$ $48$ Scooter Hightower2-5 $6.02$ $10$ $9$ 000 $43.1$ $51$ $32$ $29$ $8$ $12$ $21$ Clay Holmes1-0 $6.75$ $2$ 000 $4.0$ $5$ $3$ $3$ 0 $1$ $3$ Joe Jacques0-00.0001000 $1.0$ 100 $2$ $0$ Sean Keselica0-00.0007000 $0$ $1.0$ $1$ $0$ $0$ $2$ $2$ $1$ $1$ $1$ Jesus Liranzo $2-1$ $1.61$ $20$ 00 $0$ $1.2$ $2$ $2$ $1$ $1$ $1$ James Marvel9-5 $3.10$ $17$ $17$ $1$ $1$ $0$ $101.2$ $85$ $36$ $35$ $6$ $24$ $83$ Nick Mears0-0 $1.80.4$ 0 $0$ $0$ $0$ $1.0$ $2$ $2$ $2$ $0$ $0$ John O'Reilly0-0 $162.001$ $0$ $0$ $0$ $1.0$ $1$ $0$ $0$ $0$ $1$ $0$ John O'Reilly0-0 $0.001$ $1$ $0$ $0$ $0$ $1.0$ <td></td>														
Angel German3-34.3339000252.033252583148Scooter Hightower2-56.0210900043.151322981221Clay Holmes1-06.75200004.0533013Joe Jacques0-00.00010001.0100020Sean Keselica0-00.000700001.12221111Jesus Liranzo2-11.61200001.28.0147501324James Marvel9-53.101717110101.285363562483Nick Mears0-01.80.100001.010000Shea Murray0-018.00.100001.0100001John O'Reilly0-00.00100001.010001John O'Reilly0-00.0010001.000010010John O'Reilly0-00.001000 <td></td>														
Scooter Hightower         2-5         6.02         10         9         0         0         43.1         51         32         29         8         12         21           Clay Holmes         1-0         6.75         2         0         0         0         4.0         5         3         3         0         1         3           Joe Jacques         0-0         0.000         7         0         0         0         1.0         1         0         0         2         0           Sean Keselica         0-0         0.000         7         0         0         0         0.1         2         2         2         1         1         1           Jesus Liranzo         2-1         1.61         20         0         0         0         101.2         85         36         35         6         24         83           Nick Mears         0-0         1.80         4         0         0         0         1.0         1.0         2         2         2         0         0         0         0         1.0         1.0         0         0         0         0         0         0         0         0														
Clay Holmes       1-0       6.75       2       0       0       0       4.0       5       3       3       0       1       3         Joe Jacques       0-0       0.00       1       0       0       0       0       1.0       1       0       0       2       0         Sean Keselica       0-0       0.00       7       0       0       0       0       1.0       1       0       0       0       2       0         Sean Keselica       0-0       0.00       7       0														
Joé Jacques         0-0         0.00         1         0         0         0         1.0         1         0         0         2         0           Sean Keselica         0-0         0.00         7         0         0         0         0         9.0         6         5         0         0         6         8           Tom Koehler         0-0         54.00         1         0         0         0         0         1.2         2         2         1         1         1           Jesus Liranzo         2-1         1.61         20         0         0         1         28.0         14         7         5         0         13         24           James Marvel         9-5         3.10         17         17         1         0         101.2         85         36         35         6         24         83           Nick Mears         0-0         1.80.0         0         0         0         0         1.0         1.0         2         2         2         0         0         0         0         0         0         0         0         0         0         0         0         0 <t< td=""><td></td><td></td><td></td><td></td><td></td><td></td><td></td><td></td><td></td><td></td><td></td><td></td><td></td><td></td></t<>														
Sean Keselica         0-0         0.00         7         0         0         0         9.0         6         5         0         0         6         8           Tom Koehler         0-0         54.00         1         0         0         0         0         0.1         2         2         2         1         1         1           Jesus Liranzo         2-1         1.61         20         0         0         0         1         28.0         14         7         5         0         13         24           James Marvel         9-5         3.10         17         1         1         0         101.2         85         36         35         6         24         83           Nick Mears         0-0         1.80         4         0         0         0         0         1.01         2         2         2         0         0         0         0           Shea Murray         0-0         162.00         1         0         0         0         0         0         0         0         0         0         1.1         0         0         0         0         1         0         0									-					
Tom Koehler         0-0         54.00         1         0         1         2         2         2         1         1         1           Jesus Liranzo         2-1         1.61         20         0         0         0         1         28.0         14         7         5         0         13         24           James Marvel         9-5         3.10         17         17         1         1         0         101.2         85         36         35         6         24         83           Nick Mears         0-0         1.80         4         0 <td></td>														
Jesus Liranzo       2-1       1.61       20       0       0       1       28.0       14       7       5       0       13       24         James Marvel       9-5       3.10       17       17       1       1       0       101.2       85       36       35       6       24       83         Nick Mears       0-0       1.80       4       0       0       0       5.0       4       3       1       0       2       7         Jesse Medrano       0-0       18.00       1       0       0       0       1.0       2       2       2       0       0       0         Shea Murray       0-0       162.00       1       0       0       0       1.0       1       0       0       0       1       0       0       0       1.0       1       0       0       0       1       0       0       0       1       0       0       0       1       0       0       0       1       1       6       0       1       0       0       0       1       1       6       1       1       1       1       1       1       0										2				
James Marvel       9-5       3.10       17       17       1       1       0       101.2       85       36       35       6       24       83         Nick Mears       0-0       1.80       4       0       0       0       5.0       4       3       1       0       2       7         Jesse Medrano       0-0       18.00       1       0       0       0       0       1.0       2       2       2       0       0       0         Shea Murray       0-0       162.00       1       0       0       0       1.0       1       0       0       0       1       0       0       0       1.0       1       0       0       0       1       0       0       0       1       0       0       0       1       0       0       0       1       0       0       0       0       1.0       0       0       0       1       0       0       0       1       0       0       0       1.1       1.0       0       0       0       1       0       0       0       1       0       0       0       1       0       0 <t< td=""><td></td><td></td><td></td><td></td><td></td><td></td><td></td><td></td><td></td><td>2</td><td></td><td></td><td></td><td></td></t<>										2				
Nick Mears         0-0         1.80         4         0         0         0         5.0         4         3         1         0         2         7           Jesse Medrano         0-0         18.00         1         0         0         0         0         1.0         2         2         2         0         0         0         0           Shea Murray         0-0         162.00         1         0         0         0         0         1.0         1         0         0         0         1         0         0         0         1.0         1.0         0         0         0         1.0         1.0         0         0         0         1.0         1         0         0         0         1         1.0         0         0         0         1         1.0         0         0         0         1.0         0         0         0         1         0         0         1         0         0         0         1         0         0         0         1         0         0         0         1.0         0         0         1         0         0         0         0         0         0														
Jesse Medrano       0-0       18.00       1       0       0       0       1.0       2       2       2       0       0       0         Shea Murray       0-0       162.00       1       0       0       0       0       0       0       0.1       5       6       6       0       1       0         John O'Reilly       0-0       0.00       1       0       0       0       0       0       1.0       1       0       0       0       1       0         Cody Ponce       0-0       0.00       1       0       0       0       1       6.0       3       4       4       1       1       6         Alfredo Reyes       0-0       0.00       1       0       1       1       1       6       1       0       0       0       1       1       1       1       1       1       1       1       1       1       1														
Shea Murray       0-0       162.00 1       0       0       0       0.1       5       6       6       0       1       0         John O'Reilly       0-0       0.00       1       0       0       0       0       1.0       1       0       0       0       1       0       0       0       1       0       0       0       1       0       0       0       1       0       0       0       1       0       0       0       1       0       0       0       1       0       0       0       1       0       0       0       1       0       0       0       0       1       0       1       12.0       20       <							•							
John O'Reillý         0-0         0.00         1         0         0         0         1.0         1         0         0         0         1           Cody Ponce         0-0         6.00         3         1         0         0         1         6.0         3         4         4         1         1         6           Alfredo Reyes         0-0         0.00         1         0         0         0         0         1.0         1         12.0         20         17         17         5         6         16           Jerrick Suiter         0-0         0.00         2         0         0         2         96.0         88         35         29         4         31         63														
Cody Ponce         0-0         6.00         3         1         0         0         1         6.0         3         4         4         1         1         6           Alfredo Reyes         0-0         0.00         1         0         0         1         6.0         3         4         4         1         1         6           Alfredo Reyes         0-0         0.00         1         0         0         0         0         0         0         0         0         1         0         0         1         0         0         1         0         0         1         0         0         1         0         0         0         1         0         0         1         0         0         1         0         0         1         0         0         1         0         0         1         1         0         0         0         1         1         0         0         0         1         1         0         0         0         1         1         0         0         0         1         1         0         0         1         1         1         1         1         0														
Alfrédo Reyes       0-0       0.00       1       0       0       0       1.0       0       0       0       1.0       0       0       0       1.0       0       0       0       1.0       0       0       0       1.0       0       0       0       1.0       0       0       0       1       0       0       0       1.0       0       0       0       1       0       0       0       1       0       0       0       1       0       0       0       1       1.0       0       0       0       1       1.0       0       0       0       1       1.0       0       0       0       1       1.1       1.2       1.1       1.2       1.3       0       0       0       0       1.1       1.2       0       0       0       0       1       1.0       0       0       0       0       1.1       1.2       1.3       5.1       4.6       1.6														
Domingo Robles         4-6         4.02         18         18         3         2         0         103.0         113         51         46         13         21         77           Tate Scioneaux         1-1         12.75         13         0         0         0         1         12.0         20         17         17         5         6         16           Jerrick Suiter         0-0         0.00         2         0         0         0         1.2         1         0         0         0         1           Beau Sulser         8-3         2.72         33         6         0         0         2.0         4         2         2         0         2         2           Pedro Vasquez         8-5         2.71         24         23         1         0         0         123.0         107         46         37         8         29         91           Cam Vieaux         4-4         2.23         1         0         0         76.2         54         20         19         6         29         59           Brandon Waddell         3-1         2.23         7         7         0         0														
Tate Scioneaux       1-1       12.75       13       0       0       1       12.0       20       17       17       5       6       16         Jerrick Suiter       0-0       0.00       2       0       0       0       1.2       1       0       0       0       1         Beau Sulser       8-3       2.72       33       6       0       0       2       96.0       88       35       29       4       31       63         Ryan Valdes       0-0       9.00       1       0       0       0       2.0       4       2       2       0       2       2         Pedro Vasquez       8-5       2.71       24       23       1       0       0       123.0       107       46       37       8       29       91         Cam Visaux       4-4       2.23       13       13       0       0       76.2       54       20       19       6       29       59       59         Brandon Waddell       3-1       2.23       7       7       0       0       36.1       29       10       9       9       9       42       44         <														
Jerrick Suiter         0-0         0.00         2         0         0         0         1.2         1         0         0         0         1           Beau Sulser         8-3         2.72         33         6         0         0         2         96.0         88         35         29         4         31         63           Ryan Valdes         0-0         9.00         1         0         0         0         2.0         4         2         2         0         2         2           Pedro Vasquez         8-5         2.71         24         23         1         0         0         123.0         107         46         37         8         29         91           Cam Vieaux         4-4         2.23         13         13         0         0         76.2         54         20         19         6         29         59           Brandon Waddell         3-1         2.23         7         7         0         0         36.1         29         10         9         0         9         42           Blake Weiman         1-2         1.86         16         0         0         2         19.1<														
Beau Sulser         8-3         2.72         33         6         0         0         2         96.0         88         35         29         4         31         63           Ryan Valdes         0-0         9.00         1         0         0         0         2.0         4         2         2         0         2         2           Pedro Vasquez         8-5         2.71         24         23         1         0         0         123.0         107         46         37         8         29         91           Cam Vieaux         4-4         2.23         13         13         0         0         76.2         54         20         19         6         29         59           Brandon Waddell         3-1         2.23         7         7         0         0         0         36.1         29         10         9         0         9         42           Blake Weiman         1-2         1.86         16         0         0         2         19.1         11         6         4         1         4         24														
Ryan Valdes         0-0         9.00         1         0         0         0         0         2.0         4         2         2         0         2         2           Pedro Vasquez         8-5         2.71         24         23         1         0         0         123.0         107         46         37         8         29         91           Cam Vieaux         4-4         2.23         13         13         0         0         76.2         54         20         19         6         29         59           Brandon Waddell         3-1         2.23         7         7         0         0         36.1         29         10         9         0         9         42           Blake Weiman         1-2         1.86         16         0         0         2         19.1         1         6         4         1         4         24														
Pédro Vasquez         8-5         2.71         24         23         1         0         0         123.0         107         46         37         8         29         91           Cam Vieaux         4-4         2.23         13         13         0         0         76.2         54         20         19         6         29         59           Brandon Waddell         3-1         2.23         7         7         0         0         36.1         29         10         9         0         9         42           Blake Weiman         1-2         1.86         16         0         0         2         19.1         11         6         4         1         4         24														
Cam Vieaux         4-4         2.23         13         13         0         0         76.2         54         20         19         6         29         59           Brandon Waddell         3-1         2.23         7         7         0         0         36.1         29         10         9         0         9         42           Blake Weiman         1-2         1.86         16         0         0         2         19.1         11         6         4         1         4         24														
Brandon Waddell         3-1         2.23         7         7         0         0         36.1         29         10         9         0         9         42           Blake Weiman         1-2         1.86         16         0         0         2         19.1         11         6         4         1         4         24														
Blake Weiman 1-2 1.86 16 0 0 0 2 19.1 11 6 4 1 4 24														
													-	
	TOTALS	69-71				18	<u></u> 37	1205.2			4	108	<u>398</u>	<u>-24</u> 964





# 2021 CURVE (58-59)

PLAYER	AVG	G	AB	R	Н	2B	3B	HR	RBI	BB	S0	SB	CS
Daniel Amaral	.218	68	220		48	12	0	7	22	24	62	9	4
Ji-Hwan Bae	.278	83	320		89	12	5	7	31	38	83	20	8
Carter Bins	.200	16	55	4	11	2	0	0	6	10	19	0	0
Josh Bissonette	.229	71	231	28	53	10	0	1	21	24	51	1	1
Dylan Busby	.182	3	11	3	2	0	0	1	2	1	3	0	0
Diego Castillo	.282	28	110		31	3	0	5	16	10	9	1	2
Rodolfo Castro	.242	72	285 160		69	14 9	1	12	47 23	19 10	72 36	7	4
Brendt Citta Oneil Cruz	.294 .292	47 62	250		47 73	9 15	2 5	2 12	23 40	20	36 64	0 18	1 3
Jonah Davis	.292	62 60	250		73 40	15 7	э З	8	40 19	20	64 95	18	6
Jason Delay	.211	17	60	1	40 7	2	0	õ	3	20	23	4	Ő
Claudio Finol	.000	2	2	1	Ó	Ő	0	0	0	0	23	0	0
Matt Fraizer	.288	37	132		38	12	3	3	18	13	34	1	2
Raul Hernandez	.200	10	35	4	8	1	ŏ	1	4	1	9	ò	ō
Joe Jimenez	.167	2	6	1	1	ò	ñ	i	1	2	í	ŏ	ŏ
Connor Kaiser	.195	48	149		29	7	ŏ	4	14	17	42	ŏ	ŏ
Grant Koch	.130	16	54	4	7	2	ŏ	ī	4	2	13	ŏ	ŏ
Bligh Madris	.192	10	26	2	5	ō	õ	ò	1	7	6	ŏ	ŏ
Mason Martin	.242	112	414		100	29	2	22	75	38	161	ŏ	2
Cal Mitchell	.280	108	382		107	19	1	12	61	24	71	6	7
Chase Murray	.320	9	25	1	8	1	Ó	Ó	Ō	1	6	Ō	Ó
Arden Pabst	.194	61	206	21	40	7	0	7	28	7	73	0	0
Ethan Paul	.217	8	23	4	5	1	0	0	1	4	7	2	0
Canaan Smith-Njigba	.274	66	219	35	60	11	0	6	40	45	66	13	1
Deon Stafford Jr.	.161	14	31	5	5	1	0	2	3	2	11	0	0
Jack Suwinski	.252	45	151	21	38	9	0	4	21	25	51	4	2
Jesus Valdez	.171	13	41	3	7	0	0	1	1	1	13	0	0
TOTALS	.244	117	382	20 53	5 932	186	22	119	504	371	1102	2 86	43
PLAYER	W-L	ERA	G	GS	CG SI	lo sv	IP	н	R	ER	HR	BB	<b>S</b> 0
Cam Alldred	4-0	2.53	28	0	0 0	1	53.1	33	17	15	5	23	49
Osvaldo Bido	4-8	5.09	21	19	õ õ	ò	93.2	95	61	53	13	33	91
Brad Case	2-3	5.24	28	2	Õ Õ	Ō	67.0	80	41	39	13	21	57
Roansy Contreras	3-2	2.65	12	12	ÕÕ	Ō	54.1	37	21	16	5	12	76
Omar Ćruz	3-4	3.44	14	14	0 0	0	70.2	70	32	27	6	22	60
Yerry De Los Santos	3-2	2.04	12	0	0 0	2	17.2	11	6	4	2	6	19
Will Gardner	2-5	7.71	33	0	0 0	0	42.0	38	39	36	7	29	43
Steven Jennings	3-0	6.67	13	0	0 0	0	29.2	40	23	22	4	11	20
Nathan Kirby	1-0	6.52	17	0	0 0	1	19.1	19	18	14	1	15	37
Max Kranick	1-0	4.02	3	3	0 0	0	15.2	14		7	2	2	16
Travis MacGregor	4-9	6.25	22	21	0 0	0	90.2	92	69	63	13	41	88
Alex Manasa	0-0	15.75	2	0	0 0	0	4.0	15	10	7	2	0	1
Trey McGough	6-5	3.41	18	18	1 0	0	95.0	89	39	36	7	21	77
Cristofer Melendez	3-3	4.41	28	0	0 0	7	32.2	21	21	16	2	18	39
Shea Murray	4-3	4.12	37	0	0 0	4	43.2	41	25	20	3	38	51
Oddy Nunez	2-1	8.32	28	0	0 0	1	44.1	48	43	41	5	37	51
John O'Reilly	3-3	5.09	22	0	0 0	3	35.1	47	24	20	1	8	22
Arden Pabst	0-0	0.00	1	0 15	0 0	0	0.1	0 77	0 41	0 39	0 12	0 20	0 74
Jeff Passantino	1-8 2-0	4.62	18 20	15 0	0 0	1 7	76.0 25.1		41	39 4	12	20 13	74 44
Hunter Stratton Noe Toribio	2-0 2-2	1.42 4.32	20 14	U 8		0	25.1 50.0	16 46	4 29	4 24	5	13	44 40
Cam Vieaux	2-2 5-1	4.32 3.68	14	8 5	0 0	0	50.0 44.0	46 35	29	24 18	5 5	13	40 44
TOTALS	58-59	<u>4.66</u>	117	117	10	27	1004			<b>520</b>	114	<b>399</b>	<u>999</u>
	00 07	4.00					1004	/0		020		0,,	,,,



HISTORY\RECORDS

# EASTERN LEAGUE


and a

The 2019 season was the Year of the Pitcher in the Eastern League. Erie's **Casey Mize**, the first overall pick in the 2018 MLB Draft, pitched one of the league's eight total no-hitters when he made his Double-A debut against the Curve on April 29, 2019. (Photo: Mark Olson)



## **EASTERN LEAGUE**





AKION	-	17/	300	301	120	300	551	0/0	740	303	417	422
Altoona	197	-	223	186	199	121	370	514	578	179	263	260
Binghamton	385	223	-	298	266	182	226	295	403	153	400	159
Bowie	361	186	298	-	379	115	328	467	531	134	119	193
Erie	125	199	266	379	-	268	488	575	640	316	449	416
Harrisburg	306	121	182	115	268	-	281	420	484	62	217	141
Hartford	539	378	232	328	485	295	-	134	198	243	447	170
New Hampshire	676	514	295	467	575	420	133	-	99	378	588	300
Portland	740	578	403	531	640	484	208	99	-	443	653	368
Reading	353	179	153	134	316	62	237	378	443	-	254	92
Richmond	417	263	400	119	449	217	446	588	653	254	-	311
Somerset	422	260	159	193	416	141	170	300	368	92	311	-

## **2022 SCHEDULE & PLAYOFF FORMAT**

es
8
26
28
8
28

League Statistician MLB Advanced Media 75 Ninth Ave., 5th Floor New York, NY 10011

Statistical Minimums Batting Title (383 minimum PA) ERA Title (114 minimum IP)

#### **Playoff Format**

- Team with the best record in each division after play on June 26 will be declared First Half Champion and qualify for the postseason.

 Team with the best record in each division in the second half of the season, beginning on June 28 and ending on September 18 will be declared Second Half Champion and meet the First Half Champion in a best-of-three series.

- Should the winner of the Second Half in any division be the same as the winner of the First Half, the playoff qualifer will go to the team with the next best overall record for the season.

Winners of each Divisional Series will meet in a best-of-three Championship Series.

EASTERN LEAGUE



## 2021 AA-NORTHEAST LEAGUE RECAP

SOUTHWES	NORTHEAST DIVISION								
CLUB	W	L	PCT	GB	CLUB	W	L	PCT	GB
Akron RubberDucks	73	46	.613		Somerset Patriots	72	47	.605	
Bowie Baysox	73	47	.608	0.5	Portland Sea Dogs	67	47	.588	2.5
Erie SeaWolves	64	55	.538	9.0	New Hampshire Fisher Cats	52	55	.486	14.0
Richmond Flying Squirrels	57	56	.504	13.0	Binghamton Rumble Ponies	47	60	.439	19.0
Altoona Curve	58	59	.496	14.0	Reading Fightin Phils	48	65	.425	21.0
Harrisburg Senators	42	76	.356	30.5	Hartford Yard Goats	39	79	.331	32.5

## AA-NE LG CHAMP SERIES

Akron defeated Bowie, 3-0

## 2021 AA-NE LG POST-SEASON ALL STARS

Catcher	
First Base	
Second Base	
Third Base	
Shortstop	
Outfield	
Outfield	
Outfield	
Designated Hitter	

Adley Rutschman (Bowie) **Mason Martin (Altoona)** Oswaldo Cabrera (Somerset) Mark Vientos (Binghamton) **Oneil Cruz (Altoona)** Riley Greene (Erie) Michael Beltre (Somerset) Jake Mangum (Binghamton) Josh Lester (Erie)

Right-Handed Starter Left-Handed Starter Relief Pitcher Grayson Rodriguez (Bowie) Juan Hillman (Akron) Brian Marconi (Reading)

## 2021 AA-NE LG SEASON-ENDING AWARDS & HONORS

- Most Valuable Player Pitcher of the Year Manager of the Year Top MLB Prospect
- Oswaldo Cabrera (Somerset) Grayson Rodriguez (Bowie) Rouglas Odor (Akron) Adley Rutschman (Bowie)



Curve fans will be treated to 17 fireworks shows throughout the 2022 season at Peoples Natural Gas Field



# **LEAGUE & MILB AWARDS**

## **EASTERN LEAGUE PLAYER OF THE WEEK**

1999	Adam Hyzdu	July 26-August 1
2000		May 15-21
	Rob Mackowiak	Júne 3-9
	Darren Burton	August 14-20
2001	J.R. House	June 11-17
2002	J.J. Davis	July 22-28
	Kevin Sefcik	August 5-11
2003	Josh Bonifay	April 28-May 4
		June 9-15
2004	Yurendell DeCaster	June 14-20
	Josh Bonifay	June 28-July 5
	Nate McLouth	August 9-15
2005	Josh Bonifay	May 9-15
2006		May 8-14
2007		June 25-July 1
		July 16-22
2008	James Boone	April 14-21

## **EASTERN LEAGUE PITCHER OF THE WEEK**

1999	Paul Ah Yat	April 19-25
2000		May 29-June 4
2001		July 2-8
		July 16-22
2002		August 5-11
2004		April 26-May 2
		June 14-20
2005		July 25-31
2006	Mike Connolly	May 22-28
0007		June 26-July 2
2007	Luis Munoz	May 7-13
2000	Luis Munoz	August 27-Sept. 3
2008		June 2-9
2010	Jared Hugnes	May 10-17
	JUSTIN MILSON	Áugust 9-16

## **EL MOST VALUABLE PLAYER**

.....Adam Hyzdu 1999.....

#### EL PITCHER OF THE YEAR

2003 .....Sean Burnett

**EL ROOKIE OF THE YEAR** 

2011..... ..... Starling Marte 2013..... Alex Dickerson

**EL MANAGER OF THE YEAR** 

2010......Matt Walbeck

2011	Jordy Mercer	June 13-20
	Starling Marte	
2012	Adalberto Santos	July 23-30
2013	Alex Dickerson	
	Alex Dickerson	
2014	Keon Broxton	
2015	Max Moroff	
	Josh Bell	
2016	Austin Meadows	
	Barrett Barnes	
	Barrett Barnes	
2017	Jordan Luplow	
2018	Jason Martin	
	Will Craig	
2019	Hunter Owen	
	Logan Hill	
	5	5

CHE	K OF THE WEEK	
2011	Aaron Thompson	April 7-18
2012		July 23-30
	Jameson Taillon	August 20-27
2014	Adrian Sampson	
2015	Tyler Glasnow	Julý 13-20
	Steven Brault	July 27-August 3
2016	Brandon Waddell	June 20-26
2017	Austin Coley	August 28-Sept. 4
2018	Mitch Keller	May 14-20
	Eduardo Vera	August 20-26
2019	James Marvel	April 15-21
	Domingo Robles	August 26-September 2
2021	Roansy Contreras	

## **ALL-STAR GAME MVP**

	Jeff Keppinger				
	Brett Roneberg				
	Chase d'Arnaud				
	Brock Holt				

## EL POSTSEASON MVP

2010.....Justin Wilson 2017 ..... Mitch Keller

## MILB RAWLINGS GOLD GLOVE AWARD

2017..... Edwin Espinal, 1B 2018 ...... Ke'Bryan Hayes, 3B

## **EASTERN LEAGUE CHAMPIONS**

1969 1961 1963 1963 1964 1965 1966 1966 1967 1967 1970 1977 1977 1977 1977 1977 1978 1988	Schenectady Blue Jays Reading Indians Binghamton Triplets Springfield Giants Limita Pioneers Charleston Indians Elmira Pioneers Pittsfield Red Sox Elmira Pioneers Pittsfield Red Sox Elmira Pioneers Binghamton Triplets Reading Phillies Waterbury Pirates Waterbury Pirates Waterbury Pirates Reading Phillies Thetford Mines Pirates Bristol Red Sox West Haven Yankees Bristol Red Sox West Haven Yankees Holyoke Millers Bristol Red Sox West Haven Yankees Bristol Red Sox West Haven Yankees Bristol Red Sox West Haven Yankees West Haven Yankees Bristol Red Sox West Haven Yankees West Haven Yankees	1989       Albany-Colonie Yankees         1990       London Tigers         1991       Albany-Colonie Yankees         1992       Binghamton Mets         1993       Harrisburg Senators         1994       Binghamton Mets         1995       Reading Phillies         1996       Harrisburg Senators         1997       Harrisburg Senators         1997       Harrisburg Senators         1998       Harrisburg Senators         1999       Harrisburg Senators         2000       New Haven Ravens         2001       New Haven Ravens         2002       Norwich Navigators         2003       Akron Aeros         2004       New Hampshire Fisher Cats         2005       Akron Aeros         2006       Portland Sea Dogs         2007       Trenton Thunder         2008       Trenton Thunder         2009       Akron Aeros         2010       Akron Aeros         2011       New Hampshire Fisher Cats         2012       Akron Aeros         2013       Trenton Thunder         2014       Binghamton Mets         2015       Bowie Baysox         2016
1986	Vermont Reds Harrisburg Senators Albany-Colonie Yankees	2019 Irenton Thunder 2021 Akron RubberDucks
1988.	Albany-Colonie Yankees	

1923	Williamsport Billion
192/	Williamsport Billies Williamsport Grays York White Roses
1925	York White Roses
1024	Coronton Minore
1927	Harrisburg Senators
1928	.Harrisburg Senators .Harrisburg Senators .Binghamton Triplets .Wilkes-Barre Barons .Harrisburg Senators .Wilkes-Barre Barons
1929	Ringhamton Trinlets
1930	Wilkes-Barre Barons
1931	Harrisburg Senators
1932	Wilkes-Barre Barons
1933	Binghamton Triplets
1934	Binghamton Triplets Williamsport Grays
1935	Binghamton Triplets
1936	Scranton Miners
1937	Elmira Pioneers
1938	Elmira Pioneers
1939	Scranton Red Sox
1940	Binghamton Triplets
1941	Elmira Pioneers
1942	Scranton Red Sox
1943	Elmira Pioneers
1944	Binghamton Triplets Albany Senators Scranton Red Sox
1945	Albany Senators
1946	Scrantón Red Sox
1947	Utica Blue Sox
1948	Scranton Red Sox
1949	Binghamton Triplets Wilkes-Barre Barons
1950	Wilkes-Barre Barons
1951	Scranton Red Sox
1952	. Binghamton Triplets
1953	Binghamton Triplets
1954	Binghamton Triplets Albany Senators Allentown Cardinals
1955	Allentown Cardinals

## ALTOONA CURVE MID-SEASON ALL-STARS

2001 (Round Rock, Texas) 2002 (Norwich, Conn.) 2003 (New Britain, Conn.)	
2004 (Bowie, Md.) 2005 (Portland, Maine)	Chan Perry (1B) Bryan Bullington (RHP),Chris Duffy (OF), Jeff Keppinger (2B), Ian Snell (RHP) Jose Bautista (3B), Josh Bonifay (1B), Brady Borner (LHP), Rajai Davis (OF) Tom Gorzelanny (LHP)
2006 (Altoona, Pa.)	Tom Gorzelanny (LHP) Vic Buttler (OF), Landon Jacobsen (RHP), Brandon Knight (RHP), Simon Pond (1B) Brett Roneberg (OF), Shane Youman (LHP) Dave Davidson (LHP) Luis Munoz (RHP), Steven Pearce (1B), Brian Peterson (C)
2007 (Norwich, Conn.)	Dave Davidson (LHP) Luis Munoz (RHP), Steven Pearce (TB), Brian Peterson (C) 
2008 (Manchester, N.H.)	Pat Bresnehan (RHP), Jason Delaney (TB), Shelby Ford (2B)^, Yoslan Herrera (RHP)*
2009 (Trenton, N.J.) 2010 (Harrisburg, PA)	Josh Shortslef (LHP) Jason Delaney (OF), Brian Friday (SS), Daniel Moskos (LHP) Chase d'Arnaud (SS), Hector Gimenez (C), Matt Hague (1B), Derek Hankins (RHP) Josh Harrison (INF), Rudy Owens (LHP) Jeremy Farrell (3B), Brock Holt (2B), Jeff Locke (LHP), Starling Marte (CF)
	Aaron Prinanic IRHPI
2012 (Reading, Pa.) 2013 (New Britain, Conn.)	
	Adalberto Santos (3B), Jameson Taillon (RHP)% Ryan Beckman (RHP), Elias Diaz (C), Willy Garcia (OF), Alen Hanson (SS) 
2015 (Portland, Maine)	Josh Bell (1B), Adam Frazier (SS), Max Moroff (2B), Dan Gamache (INF), Jason Creasy (RHP)
2016 (Akron, Ohio) 2017 (Manchester, N.H.)	Edwin Espinal (1B), Harold Ramirez (OF), Tyler Eppler (RHP), Jared Lakind (LHP) Wyatt Mathisen (3B), Jordan Luplow (OF)**, Edwin Espinal (1B), Alex McRae (RHP),
2019 (Richmond, Va.)	Kevin Kramer (2B)^, Montana DuRapau (RHP) Will Craig (1B), Ke'Bryan Hayes (3B), Taylor Hearn (LHP), Sean Keselica (LHP) Jason Delay (C), James Marvel (RHP)**, Beau Sulser (RHP), Pedro Vasquez (RHP) de)

\* = Selected to play but did not because of a promotion to Pittsburgh

\*\* = Selected to play but did not because of a promotion to Triple-A Indianapolis
 \* = Selected to play but did not because of an injury

<sup>a</sup> E Did not play
 <sup>b</sup> To Did not play
 NOTE: From 1999-02 Curve players participated in the Double-A All-Star Game, which included players from the Eastern, Southern and Texas Leagues. The Eastern League began holding its own All-Star Game in 2003.

## **ALTOONA CURVE POST-SEASON ALL-STARS**

2000	Wilson Guzman, LHP
	Adam Hyzdu, OF
	Sam McConnell, LHP
2002	Tony Alvarez, OF
	Carlos Rivera, 1B
2003	Sean Burnett, LHP
2004	Jeff Keppinger, 2B
	Ronny Paulino, C
	Ian Snell, RHP
2005	Jose Bautista, 3B
2006	Vic Buttler, OF
	Shane Youman, LHP

2007	Matt Peterson, RHP
2010	Hector Gimenez, C
	Rudy Owens, LHP
2011	Starling Marte, OF
2012	Brock Holt, UTL
2013	Alex Dickerson, OF
2014	Elias Diaz, C
	Adrian Sampson, RHP
2015	Max Moroff, 2B
2016	Erich Weiss, 2B
	Eric Wood, 3B
2017	Edwin Espinal, 1B

2018	Will Craig, 1B
	Ke'Bryan Hayes, 3B
2019	Jared Oliva, OF
2021	Mason Martin, 1B
	Oneil Cruz, SS

## **ALL-STAR SELECTIONS BY YEAR**

19991	20055	20115	20176
20001	20066	20124	20184
20011	20076	20135	20194
20022	20085	20147	20210
20035	20093	20155	
20044	20106	20164	

Curve

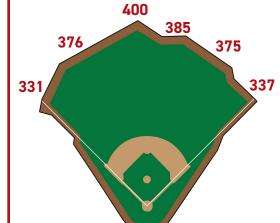
# **AKRON RUBBERDUCKS**



300 South Main Street Akron, OH 44308 Phone: (330) 253-5151 Fax: (330) 253-3300 akronrubberducks.com @AkronRubberDuck



Ballpark		
Capacity		
Year Opened		
	LF-CF: 11.5', CF-RF: 12'/40', RF: 8'	



## **HEAD-TO-HEAD RECORDS**

YEAR	OVERALL	HOME	AWAY	PCT.
1999	12-10	7-5	5-5	.545
2000	9-11	5-5	4-6	.450
2001	9-11	5-5	4-6	.450
2002	6-14	4-6	2-8	.300
2003	9-11	4-6	5-5	.450
2004	16-4	8-2	8-2	.800
2005	6-13	4-9	2-4	.316
2006	12-12	8-4	4-8	.500
2007	10-11	6-4	4-7	.476
2008	10-14	8-5	2-9	.417
2009	7-17	3-11	4-6	.292
2010	13-6	7-2	6-4	.684
2011	9-11	6-5	3-6	.450
2012	7-14 9-13	6-5 3-8	1-9 6-5	.333
2013		3-8 3-7	6-5 3-7	.409
2014 2015	6-14 10-12	3-7 6-6	3-7 4-6	.300 .455
2015	9-12	6-6 6-5	4-6 3-7	.455
2018	10-10	5-5	5-5	.427
2017	12-10	7-3	5-7	.500
2018	14-4	8-3	6-1	.778
2021	11-13	6-6	5-7	.458
TOTALS	216-247	125-117	91-130	.466
SERIES SWEEPS				
Last by <i>i</i>	Altoona at Alt	oona Last b	y Altoona at Al	kron
2-g	ame 4/26-2	27/10 2	-game	N/A
3-g	ame 4/13-1	5/17 3	-game 4/19-	21/10
4-g	ame 8/26-2	29/19 4	-game4/4	4-7/19
			-game	N/A
Last by <i>I</i>	Akron at Altoo		y Akron at Akr	
2-g	ame	.N/A 2	l-game 4/13-	-15/09
3-g	ame9/1·	-3/09 3	-game 4/21-	-23/17
4-g	ame 5/22-2		-game 5/19-	
			-game	
4-game 8/26-29/19 5-game N/A Last by Akron at Altoona 2-game N/A 3-game		. N/A 5 ona Last b . N/A 2 -3/09 3 25/17 4	-game by Akron at Akr -game 4/13- -game 4/21- -game 5/19-	N/A on 15/09 23/17 22/08

## **TEAM INFORMATION/PERSONNEL**

Cleveland Guardians (1997)
6 ('03, '05, '09, '12, '16, '21)
73-46 (1st - Southwest Div.)
208,162 (6th)

Chief Executive Officer	Ken Babby
General Manager	Jim Pfander
Media Contact	Jimmy Farmer
Broadcasters	Marco LaNave, Jim Clark

Manager	Rouglas Odor (3rd season)
Pitching Coach	Owen Dew
Hitting Coach	Junior Betances
Asst. Hitting Coach	Mike Merganthaler
Bench Coach	Juan De La Cruz
Athletic Trainer	Jake Legan
Strength Coach	Tyler Grisdale

Curve Hotel in Akron...... Akron Courtyard by Marriott .....Akron, OH 44333 .....PH: (310) 668-9090

2022 SERIES (24)

at Altoona (12)	at Akron (12)	
Aug. 2 (Tues.) 6:00 p.m.	April 26 (Tues.) 6:35 p.m.	
Aug. 3 (Wed.) 6:00 p.m.	April 27 (Wed.) 6:35 p.m.	
Aug. 4 (Thur.) 6:00 p.m.	April 28 (Thur.) 6:35 p.m.	
Aug. 5 (Fri.) 6:00 p.m.	April 29 (Fri.) 7:05 p.m.	
Aug. 6 (Sat.) 6:00 p.m.	April 30 (Sat.) 7:05 p.m.	
Aug. 7 (Sun.) 6:00 p.m.	May 1 (Sun.) 2:05 p.m.	
Aug. 30 (Tues.) 6:00 p.m.	July 4 (Mon.) 7:05 p.m.	
Aug. 31 (Wed.) 6:00 p.m.	July 6 (Wed.) 6:35 p.m.	
Sept. 1 (Thur.) 6:00 p.m.	July 7 (Thur.) 6:35 p.m.	
Sept. 2 (Fri.) 6:00 p.m.	July 8 (Fri) 7:05 p.m.	
Sept. 3 (Sat.) 6:00 p.m.	July 9 (Sat) 7:05 p.m.	
Sept. 4 (Sun.) 1:00 p.m.	July 10 (Sun) 2:05 p.m.	

## **CURVE vs. AKRON SERIES INFO**

All-Time vs. Akron	216-247
at Altoona	125-117
at Akron	91-130
Postseason vs. Akron	7-15
2021 vs. Akron	11-13
at Altoona	
at Akron	
Best Record vs. Akron	16-4 (2004)
Worst Record vs. Akron	
Largest Margin of Victory	14 (4/20/06, 18-4)
Largest Margin of Defeat	
Longest Winning Streak	.7, June 4-24, 2004
Longest Losing Streak 10, Ap	ril 25-July 13, 2002

# **BINGHAMTON RUMBLE PONIES**



211 Henry Street Binghamton, NY 13901 Phone: (607) 723-6387 Fax: (607) 723-7779 bingrp.com @RumblePoniesBB



## TEAM INFORMATION/PERSONNEL

First Year	
Affiliation	New York Mets (1992)
Last Playoff Appearance	
	47-60 (4th - Northeast Div.)
2019 Attendance	107, 803 (12th)
Ourrenshin	Couthnow Decourses LLC

Southpaw Resources LLC
John "JB" Bayne
Jacob Wilkins
Jacob Wilkins

Manager	Reid Brignac (1st season)
Pitching Coach	Jerome Williams
Hitting Coach	Tommy Joseph
Bench Coach	Mariano Duncan
Athletic Trainer	
Performance Coach	Ryan Orr

Curve Hotel in Binghamton	Holiday Inn
	PH: (607) 722-1212

## 2022 SERIES (6)


at Altoona (0)

at Binghamton (6)		
Aug. 9 (Tues.) 6:35 p.m.		
Aug. 10 (Wed.) 6:35 p.m.		
Aug. 11 (Thur.) 6:35 p.m.		
Aug. 12 (Fri.) 7:05 p.m.		
Aug. 13 (Sat.) 6:35 p.m.		

Aug. 14 (Sun.).... 1:05 p.m.

## CURVE vs. BINGHAMTON SERIES INFO

All-Time vs. Binghamton110-92
at Altoona56-44
at Binghamton54-48
Postseason vs. BinghamtonN/A
2021 vs. Binghamton
at Altoona 4-2
at Binghamton5-1
Best Record vs. Binghamton8-1 (2018)
Worst Record vs. Binghamton 2-6 (2008)
Largest Margin of Victory 12, (8/29/16, 13-1)
Largest Margin of Defeat 11 (5/29/00, 11-0)
Longest Winning Streak 10, June 8, 2005-May 14, 2006
Longest Losing Streak



## HEAD-TO-HEAD RECORDS

YEAR	OVERALL	HOME	AWAY	PCT.
1999	4-3	1-2	3-1	.571
2000	2-5	2-2	0-3	.286
2001	3-4	1-2	2-2	.429
2002	4-3	3-0	1-3	.571
2003	6-2	3-1	3-1	.750
2004	4-2	3-1	1-1	.667
2005	7-3	6-1	1-2	.700
2006	4-3	4-0	0-3	.571
2007	3-6	1-2	2-4	.333
2008	2-6	1-3	1-3	.250
2009	4-4	2-2	2-2	.500
2010	5-5	1-3	4-2	.500
2011	6-4	2-1	4-3	.600
2012 2013	6-4 5-10	1-2 2-4	5-2 3-6	.600 .333
2013	4-6	2-4 3-4	1-2	.333
2014	4-0 5-5	3-4	2-2	.400
2015	10-6	5-5	5-1	.625
2017	3-3	2-1	1-2	.500
2018	8-1	3-1	5-0	.889
2019	6-4	3-2	3-2	.600
2021	9-3	4-2	5-1	.750
TOTALS	110-92	56-44	54-48	.544
SERIES SWEEPS				
Last by	Altoona at Altoo	ona Last	by Altoona at B	ing.
2-game6/14-15/19				
3-g	ame5/17-19	/02	3-game 6/12-	-14/18
4-g	ame 5/12-14	/06	4-game	N/A
5-a	ame N	N/A	5-game	N/A
Last by Bing. at Altoona Last by Bing. at Bing.				
	ame N		2-game	· .
	ame6/7-9		3-game 5/19-	
0	ame N		4-game	
- y		.,,,	- guine initia	

# EASTERN LEAGUE

5-game ..... N/A

137

5-game ..... N/A

# **BOWIE BAYSOX**



4101 NE Crain Highway Bowie, MD 20716 Phone: (301) 805-6000 Fax: (301) 464-4911 baysox.com @BowieBaysox



## **TEAM INFORMATION/PERSONNEL**

TEAH IN ON ATOM/TENSON
First Year 1993
Affiliation Baltimore Orioles (1993)
League Titles 1 (2015)
Last Playoff Appearance2021 (Lost in Champ Series)
2021 Record
2021 Attendance
Ownership Maryland Baseball Holding, LLC.
General Manager Brian Shallcross
Media ContactsAdam Pohl, Matt Sabados
Broadcasters
Manager Kyle Moore (1st season)
Pitching CoachJosh Conway
Hitting Coach Branden Becker
Fundamentals CoachTim DeJohn
Development CoachBilly Facteau
Athletic Trainer
Strength and Conditioning CoachChandler Geller
Strength and Sonaltoning Soder

Curve Hotel in Bowie .....Crowne Plaza Annapolis .....Annapolis, MD 21401 ......PH: (410) 266-3131

2022 SERIES (12)

at Altoona (6)	at Bowie (12)
May 31 (Tues.) 6:00 p.m.	July 26 (Tues.) 6:35 p.m.
June 1 (Wed.) 6:00 p.m.	
June 2 (Thur.) 6:00 p.m.	
June 3 (Fri.) 6:00 p.m.	July 29 (Fri.) 7:05 p.m.
June 4 (Sat.) 6:00 p.m.	
June 5 (Sun.) 6:00 p.m.	July 31 (Sun.) 1:05 p.m.
sane e (san) min elee pinn	5 dty 51 (5 dti.) 1.05 p.m.

Aug. 23 (Tues.) 6:35 p.m.
Aug. 24 (Wed.) 6:35 p.m.
Aug. 25 (Thur.) 6:35 p.m.
Aug. 26 (Fri.) 7:05 p.m.
Aug. 27 (Sat.) 6:35 p.m.
Aug. 28 (Sun.) 1:05 p.m.

#### **CURVE vs. BOWIE SERIES INFO**

All-Time vs. Bowie1	70-182
at Altoona	.84-89
at Bowie	.86-93
Postseason vs. Bowie	4-3
2021 vs. Bowie	4-8
at Altoona	2-3
at Bowie	2-5
Best Record vs. Bowie8-3	(2016)
Worst Record vs. Bowie1-5	
Largest Margin of Victory 12 (8/22/04	, 12-0)
Largest Margin of Defeat 16 (8/1/08	
Longest Winning Streak 9, Aug. 25, 2005-May 2	25, 2006
Longest Losing Streak7, June 4-July 14	<b>4, 2017</b>

FRINCE OF OKOF 2 STADIOM
Ballpark Prince George's Stadium
Capacity10,000
Year Opened
Fence Height
405
275 275
375 375
309
307

## **HEAD-TO-HEAD RECORDS**

YEAR	OVERALL	HOME	AWAY	PCT.	
1999	9-11	5-5	4-6	.450	
2000	10-10	5-5	5-5 5-5		
2001	11-9	6-4	5-5	.550	
2002	13-7	7-3	6-4	.650	
2003	11-9	7-3	4-6	.550	
2004	10-10	5-5	5-5	.500	
2005	12-6	5-2	7-4	.667	
2006	7-10	5-8	2-2	.412	
2007	11-13	5-9	6-4	.458	
2008	7-5	3-3	4-2	.583	
2009	9-12	4-6	5-6	.429	
2010	2-5	1-2	1-3	.286	
2011	4-8	1-7	3-1	.333	
2012	6-7	2-4	4-3	.462	
2013	1-5	1-2	0-3	.167	
2014	11-8	4-3	7-5	.579	
2015	9-5	5-2	4-3	.643	
2016	8-3	3-1	5-2	.727	
2017	5-14	3-5	2-9	.263	
2018	5-8	2-4	3-4	.385	
2019	5-9	3-3			
2021	4-8	2-3	2-5	.333	
TOTALS	170-182	84-89	86-93	.483	
SERIES SWEEPS					
Last by Altoona at Altoona Last by Altoona at Bowie					

Last by Altoona at Altoona	Last by Altoona at Bowle
2-game N/A	2-game 6/12-13/01
3-game 5/11-13/15	3-game 8/21-23/15
4-game 5/22-25/06	4-game9/2-5/05
5-game N/A	5-game N/A
Last by Bowie at Altoona	Last by Bowie at Bowie
2-game 6/28-29/06	2-game N/A
3-game5/8-9/12	3-game 5/22-24/18
4-game7/8-11/11	4-game 6/26-29/17
	- guine 0/20 27/17
5-game N/A	5-gameN/A

# **ERIE SEAWOLVES**



110 East 10th Street Erie, PA 16501 Phone: (814) 456-1300 Fax: (814) 456-7520 seawolves.com @erie\_seawolves



TEAM INFORM	ATION/PERSONNEL

TEAM INFORMATION/PERSONNEL			
First Year			
Affiliation	Detroit Tigers (2001)		
	None		
Last Playoff Appearance	2013 (Lost in ELDS)		
2021 Record	64-55 (3rd - Southwest)		
2021 Attendance			
	,		
Owner	Fernando Aquirre		
General Manager	Greg Coleman		
	Greg Gania		
	Greg Gania		
Manager	Gabe Alvarez (1st season)		
5			
	John Murrian		
	Ollie Kadey		

Hitting Coach	John Murrian
Developmental Coach	Ollie Kadey
Athletic Trainer	Chris Vick
Strength Coach	TBA

Curve Hotel in Erie	Baymont Inn & Suites Erie
	Erie, PA 16509

2022 SERIES (18)

at Altoona (6)			
June 14 (Tues) 6:00 p.m.	Ma		
June 15 (Wed)6:00 p.m.	Ma		
June 16 (Thur) 6:00 p.m.	Ma		
June 17 (Fri) 6:00 p.m.	Ma		
June 18 (Sat) 6:00 p.m.	Ma		
June 19 (Sun) 1:00 p.m.	Ma		

at Erie (12)			
ay 3 (Tues.)12:35 p.m.			
ay 4 (Wed.) 6:05 p.m.			
ay 5 (Thurs.) 6:05 p.m.			
ay 6 (Fri.) 6:05 p.m.			
ay 7 (Sat.) 4:05 p.m.			
ay 8 (Sun.) 1:35 p.m.			

Sept. 6 (Tues.) 6:05 p.m.
Sept. 7 (Wed.) 6:05 p.m.
Sept. 8 (Thur.) 6:05 p.m.
Sept. 9 (Fri.) 6:05 p.m.
Sept. 10 (Sat.) 6:05 p.m.
Sept. 11 (Sun.) 1:35 p.m.

## **CURVE vs. ERIE SERIES INFO**

All-Time vs. Erie235-216
at Altoona111-107
at Erie124-109
Postseason vs. Erie
2021 vs. Erie11-12
at Altoona 6-5
at Erie5-7
Best Record vs. Erie
Worst Record vs. Erie
Largest Margin of Victory 12 (7/28/02, 14-2)
Largest Margin of Defeat 17 (7/7/09, 19-2)
Longest Winning Streak 8, 3x, last - June 9-Aug. 25, 2016
Longest Losing Streak 6, 2x, last - April 8-17, 2009

seawolves		•		
		IC PARK		
Ballpark Capacity Year Opened			UI	PMC Park
Capacity				6,000
Year Opened				1995
Fence Height		LF: 16'.	CF-RCF:	8'. RF: 10'
Fence Height		400		0,111.10
356				
			3	867
				220
312				328
		$\checkmark$		
	<			

#### **HEAD-TO-HEAD RECORDS**

YEAR	OVERALL	HOME	AWAY	PCT.
1999	9-14	4-9	5-5	.391
2000	13-7	5-5	8-2	.650
2001	8-12	6-4	2-8	.400
2002	13-7	6-4	7-3	.650
2003	8-12	2-8	6-4	.400
2004	7-13	4-6	3-7	.350
2005	7-11	2-6	5-5	.389
2006	13-6	4-3	9-3	.684
2007	7-9	3-4	4-5	.438
2008	11-7	4-2	7-5	.611
2009	11-14	4-6	7-8	.440
2010	11-9	4-6	7-3	.550
2011	11-7	7-3	4-4	.611
2012	15-8	9-2	6-6	.652
2013	8-14	5-6	3-8	.364
2014	7-15	4-7	3-8	.318
2015	15-5	7-4	8-1	.750
2016	13-7	6-3	7-4	.650
2017	13-8	7-3	6-5	.619
2018	11-9	5-5	6-4	.550
2019	13-10	7-6	6-4	.565
<u>2021</u>	11-12	6-5	5-7	.478
TOTALS	235-216	111-107	124-109	.521
	SE	RIES SWEEF	PS	
	Altoona at Alt		y Altoona at Er	
	ame		game 4/13-	
3-ga	ame7/4	-7/19 3-	game6/3	3-5/19
4-ga	ame	N/A 4-	game 8/31-9	/3/12
	ame		game	
5	Frie at Altoon		y Erie at Erie	,
2-ga	ame	N/A 2-		N/A
	ame5/1		game 8/15-	

4-game .... 5/10-13/12

5-game ..... N/A

139

4-game......5/6-9/99

5-game ..... N/A

# HARRISBURG SENATORS



First National Bank Field / City Island Harrisburg, PA 17101 Phone: (717) 231-4444 Fax: (717) 231-4445 senatorsbaseball.com @HbgSenators



TEAM INFORMATION/PERSONNEL

	ATION/TENSONNEL
First Year	
Affiliation	Washington Nationals (1991)
	6 ('87, '93, '96, '97, '98, '99)
2021 Attendance	
President	
	Randy Whitaker
5	
BroadcastersTe	erry Byrom, Frankie Vernouski

Manager	. Tripp Keister (2nd season)
	Justin Lord
Hitting Coach	Micah Franklin
Athletic Trainer	T.D. Swinford
Strength Coach	R.J. Guyer


#### 2022 SERIES (18) (15) at Harrisburg (9)

at Altoona (15)	at Harrisburg (9)
April 8 (Fri.) 6:00 p.m.	May 24 (Tues.)6:00 p.m.
April 9 (Sat.) 4:00 p.m.	May 25 (Wed.) 11:00 a.m.
April 10 (Sun.) 1:00 p.m.	May 26 (Thur.) 6:30 p.m.
	May 27 (Fri.) 7:00 p.m.
June 28 (Tues.) 6:00 p.m.	May 28 (Sat.) 7:00 p.m.
June 29 (Wed.) 6:00 p.m.	May 29 (Sun.) 1:00 p.m.
June 30 (Thur.) 6:00 p.m.	
July 1 (Fri.) 6:00 p.m.	July 22 (Fri.) 7:00 p.m.
July 2 (Sat.) 6:00 p.m.	July 23 (Sat.) 6:00 p.m.
July 3 (Sun.) 6:00 p.m.	July 24 (Sun.) 1:00 p.m.
Aug. 16 (Tues.) 6:00 p.m.	
Aug 17 (Wed) $6.00 \text{ pm}$	

ag. 10 (1005.) 0.00 p.11.	
Aug. 17 (Wed.) 6:00 p.m.	
Aug. 18 (Thur.) 6:00 p.m.	
Aug. 19 (Fri.) 6:00 p.m.	
Aug. 20 (Sat.) 6:00 p.m.	
Aug. 21 (Sun.) 6:00 p.m.	

## **CURVE vs. HARRISBURG SERIES INFO**

All-Time vs. Harrisburg212-188
at Altoona120-78
at Harrisburg92-110
Postseason vs. Harrisburg
2021 vs. Harrisburg
at Altoona5-7
at Harrisburg4-2
Best Record vs. Harrisburg10-4 (2014)
Worst Record vs. Harrisburg5-11 (2011)
Largest Margin of Victory12, 2x, last - (8/7/10, 18-6)
Largest Margin of Defeat 12, 2x, last - (5/25/18, 14-2)
Longest Winning Streak 10, April 16-July 12, 2014
Longest Losing Streak 6, August 26, 2007-July 4, 2008



## HEAD-TO-HEAD RECORDS


YEAR	OVERALL	HOME	AWAY	PCT.
1999	10-7	5-2	5-5	.588
2000	12-8	8-2	4-6	.600
2001	11-9	6-4	5-5	.550
2002	12-8	8-2	4-6	.600
2003	13-7	7-3	6-4	.650
2004	13-7	9-1	4-6	.650
2005	8-9	6-4	2-5	.471
2006	13-10	7-2	6-8	.565
2007	11-8	5-3	6-5	.579
2008	8-13	3-8	5-5	.381
2009	7-3	2-2	5-1	.700
2010	12-8	6-4	6-4	.600
2011	5-11	2-4	3-7	.313
2012	6-8	3-4	3-4	.429
2013	7-11	2-5	5-6	.389
2014	10-4	7-0	3-4	.714
2015	9-11	5-5	4-6	.450
2016	7-10	5-6	2-4	.412
2017	11-6	7-3	4-3	.647
2018	11-8	7-2	4-6	.579
2019	7-13	5-5	2-8	.350
2021	9-9	5-7	4-2	.500
TOTALS	212-188	120-78	92-110	.530

#### SERIES SWEEPS

Last by Altoona at Altoona	Last by Altoona at Harrisburg
2-game 8/22-23/18	2-game N/A
3-game7/4-6/14	3-game 4/30-5/2/10
4-game 4/21-24/14	4-game N/A
5-game N/A	5-game N/A
Last by Harrisburg at Altoona	Last by Harrisburg at Harrisburg
2-game N/A	2-game N/A
3-game 4/15-17/19	3-game 6/28-29/15
4-game N/A	4-game 8/30-9/2/19
5-game N/A	5-game N/A







**HEAD-TO-HEAD RECORDS** 

YEAR	OVERALL	HOME	AWAY	PCT.
2016	2-4	2-1	0-3*	.333
2017	7-2	2-1	5-1	.778
2018	2-3	1-1	1-2	.400
2019	3-3	2-1	1-2	.500
2021	2-3	0-0	2-3	.400
TOTALS	16-15	7-4	9-11	.516

\*The Curve went 0-3 in three "road" games against Hartford in Altoona during the 2016 season



#### **TEAM INFORMATION/PERSONNEL**

First Year	
	Colorado Rockies (2016)
League Titles2	('83, '01, both in New Britain)
Last Playoff Appearance 2	2009 (New Britain) (Lost in ELDS)
2021 Record	
2021 Attendance	

Directors Josh & Jim S	Solomon, Jennifer Goorno
President	Tim Restall
General Manager	Mike Abramson
Media Contact	Jeff Dooley
Broadcasters	Jeff Dooley, Dan Lovallo

Manager	Chris Denorfia (2nd season)
Pitching Coach	Blaine Beatty
Hitting Coach	Tom Sutaris
Bench Coach	Luis Lopez
Athletic Trainer	Kelsey Branstetter

Curve Hotel in Hartford	Holiday Inn Express
	2553 Berlin Turnpike
	PH: (860) 372-4000

2022 SERIES (0) at Altoona (0) at Hartford (0)

## **CURVE vs. HARTFORD SERIES INFO**

#### SERIES SWEEPS

Last by Altoona at Altoona	Last by Altoona at Hartford
2-gameN/A	2-game N/A
3-game N/A	3-game 8/21-23/17
4-game N/A	4-game N/A
5-game N/A	5-game N/A
Last by Hartford at Altoona	Last by Hartford at Hartford
2-gameN/A	2-game N/A
3-game7/19-20/16*	3-game N/A
4-game N/A	4-game N/A
5-game N/A	5-game N/A

141

# **NEW HAMPSHIRE FISHER CATS**



1 Line Drive Manchester, NH 03101 Phone: (603) 641-2005 Fax: (603) 641-2055 nhfishercats.com @fishercats



**DELTA DENTAL STADIUM** 

Ballpark......Delta Dental Stadium

## **TEAM INFORMATION/PERSONNEL**

TEAP INT ON PATION / TENSOTHTEE		
First Year		
Affiliation	Toronto Blue Jays (2004)	
League Titles		
Last Playoff Appearance		
2021 Attendance		

Owner, Managing Partner	Art Solomon
President	Mike Ramshaw
Media Contact	
Broadcasters	Tyler Murray, Bob Lipman

Manager	Cesar Martin (2nd season)
Pitching Coach	Jim Czajkowski
Hitting Coach	Matt Hague
Position Player Coach	Chris Schaeffer
Athletic Trainer	Luke Green
Strength Coach	Casey Callison


Curve Hotel in Manchester
Tru By Hilton Manchester Downtown
Manchester, N.H. 03101

## 2022 SERIES (12)

at Altoona (6)	at New Hampshire (6)
April 19 (Tues.) 6:00 p.m.	June 21 (Tues.) 7:05 p.m.
April 20 (Wed.) 6:00 p.m.	June 22 (Wed.)7:05 p.m.
April 21 (Thur.) 6:00 p.m.	June 23 (Thur.)7:05 p.m.
April 22 (Fri.) 6:00 p.m.	June 24 (Fri.) 7:05 p.m.
April 23 (Sat.) 4:00 p.m.	June 25 (Sat.)7:05 p.m.
	June 26 (Sun.) 1:35 p.m.

#### **CURVE vs. NEW HAMPSHIRE SERIES INFO**

All-Time vs. New Hampshire52-48
at Altoona27-24
at Manchester25-24
Postseason vs. New Hampshire0-3
2021 vs. New Hampshire0-0
at Altoona0-0
at Manchester0-0
Best Record vs. New Hampshire7-0 (2013)
Worst Record vs. New Hampshire 1-5 (2014, 2019)
Largest Margin of Victory 12 (8/15/08, 12-0)
Largest Margin of Defeat 13 (6/12/15, 14-1)
Longest Winning Streak 7, June 18-July 28, 2013
Longest Losing Streak5, August 16, 2018-May 31, 2019



## **HEAD-TO-HEAD RECORDS**

YEAR	OVERALL	HOME	AWAY	PCT.
2004	3-3	1-2	2-1	.500
2005	3-3	2-1	1-2	.500
2006	3-3	1-2	2-1	.500
2007	3-3	1-2	2-1	.500
2008	4-2	1-2	3-0	.667
2009	3-3	1-2	2-1	.500
2010	3-3	2-1	1-2	.500
2011	2-4	2-2	0-2	.333
2012	3-4	3-1	0-3	.429
2013	7-0	3-0	4-0	1.000
2014	1-5	0-3	1-2	.167
2015	4-3	2-1	2-2	.571
2016	3-3	2-1	1-2	.500
2017	5-2	3-1	2-1	.714
2018	4-2	2-1	2-1	.667
2019	1-5	1-2	0-3	.167
2021	0-0	0-0	0-0	N/A
TOTALS	52-48	27-24	25-24	.520

## SERIES SWEEPS

Last by Altoona at Altoona	Last by Altoona at N.H.
2-gameN/A	2-game N/A
3-game6/18-20/13	3-game 8/15-17/08
4-gameN/A	4-game 7/25-28/13
5-gameN/A	5-game N/A
Last by N.H. at Altoona	Last by N.H. at N.H.
2-gameN/A	2-game 6/21-23/11
3-gameN/A	3-game 5/21-23/19
4-gameN/A	4-game N/A
5-gameN/A	5-game N/A

142

PORTLAND SEA DOGS					
Portland Phone: (2 Fax: (20 sead	nrk Avenue d, ME 0410 07) 874-93 7) 780-031 logs.com andSeaDog	2 800 7		)	
TEAM INFORMATION/PERSONNELFirst Year1994AffiliationBoston Red Sox (2003)League Titles1 (2006)Last Playoff Appearance2014 (Lost in ELDS)2021 Record67-47 (2nd - Northeast)2021 Attendance210,211 (5th)	Capacit Year Op	k y ened	LF	Hadlock	.7,368 1994
ChairmanBill Burke President/General ManagerGeoff Iacuessa Senior Vice PresidentDohn Kameisha Media ContactChris Cameron, Emma Tiedemann Broadcasters	315	375		375	335
ManagerChad Epperson (1st season) Pitching CoachChad Epperson (1st season) Hitting CoachDoug Clark Development CoachKatie Krall CoachChris Hess Athletic TrainerNick Kuchwara Strength CoachJoe Hudson			$\bigcirc$		
Curve Hotel in PortlandHoliday Inn Express 		HEAD	-TO-HEAD REC	ORDS	
2022 SERIES (0)	YEAR	OVERALL	HOME	AWAY	PCT.
at Altoona (0) at Portland (0)	1999 2000 2001 2002 2003 2004 2005 2006 2007 2008 2007 2008 2009 2010 2011 2012 2013 2014 2015 2016 2017 2018 2019	2-5 6-1 2-4 3-3 6-2 4-2 1-3 5-1 2-4 3-3 5-1 2-5 4-2 1-5 4-2 3-3 3-3 3-4	2-2 3-1 2-3 2-2 0-2 4-0 2-1 1-2 2-1 2-1 2-1 3-0 0-3 2-1 2-1 0-2 1-2 1-0 2-1 2-2 2-1	0-3 3-0 0-2 1-2 2-1 0-1 3-0 0-3 1-2 2-1 2-2 0-3 2-1 1-2 2-2 1-2 2-2 1-2 1-2 1-3 1-2 2-2 1-2	.286 .857 .286 .429 .500 .750 .667 .250 .833 .333 .500 .833 .286 .333 .286 .333 .667 .333 .600 .500 .500 .501 .429
All Time vs. Portland	2021	0-0	0-0	0-0	N/A

CURVE vs.	<b>PORTLAND</b>	SERIES INFO
-----------	-----------------	-------------

All-Time vs. Portland66	-66
at Altoona37	-29
at Portland29	-37
Postseason vs. Portland	A/I
2021 vs. Portland	0-0
at Altoona	0-0
at Portland	0-0
Best Record vs. Portland6-1 (20	00)
Worst Record vs. Portland1-5 (20	14)
Largest Margin of Victory 10, 2x, last - (8/3/00, 1)	2-2)
Largest Margin of Defeat 11, (8/14/12, 13	3-2)
Longest Winning Streak 8, June 27, 2003-July 9, 2	004
Longest Losing Streak5, June 10-21,2	014

2021 0-0 0-0 N/A 0-0 29-37 TOTALS 66-66 37-29 .500 SERIES SWEEPS Last by Altoona at Altoona Last by Altoona at Portland 2-game ..... N/A 2-game ..... N/A 3-game .... 6/22-24/10 3-game ......8/7-9/07 4-game ...... 4/8-11/04 4-game..... N/A 5-game ..... N/A 5-game ..... N/A Last by Portland at Altoona Last by Portland at Portland 2-game .... 6/10-11/14 2-game .... 5/25-26/01 3-game ...... 6/3-5/11 3-game .... 8/14-16/12 4-game.....N/A 4-game.....N/A 5-game ..... N/A 5-game ..... N/A

# **READING FIGHTIN PHILS**



1900 South Centre Ave. Reading, PA 19605 Phone: (610) 375-8469 Fax: (610) 373-5868 fightins.com @ReadingFightins



#### **TEAM INFORMATION/PERSONNEL**

I EAM INFORMATION / PERSONNEL		
iladelphia Phillies (1967)		
5 ('57, '68, '73, '95, '01)		
48-65 (5th - Northeast)		
226,667 (3rd)		

Managing Partner	Craig Stein
General Manager	Scott Hunsicker
Media Contact	Emily Messina
Broadcasters	Emily Messina

Manager	.Shawn Williams (2nd season)
	Matt Hockenberry
Hitting Coach	Tyler Henson
Bench Coach	
Athletic Trainer	Andrew Dodgson
Strength Coach	Bruce Peditto


Curve Hotel in Reading	Fairfield Inn
	Wyomissing, PA 19610

#### 2022 SERIES (12)

at Altoona (6)	
Sept. 13 (Tues.) 6:00 p.m.	June 7 (Tues.) 7:00 p.m.
Sept. 14 (Wed.) 6:00 p.m.	June 8 (Wed.) 7:00 p.m.
Sept. 15 (Thur.) 6:00 p.m.	
Sept. 16 (Fri.) 6:00 p.m.	June 10 (Fri.) 7:00 p.m.
Sept. 17 (Sat.) 6:00 p.m.	June 11 (Sat.) 6:45 p.m.
Sept. 18 (Sun.) 1:00 p.m.	June 12 (Sun.) 5:15 p.m.

#### **CURVE vs. READING SERIES INFO**

All-Time vs. Reading	144-158
at Altoona	
at Reading	
Postseason vs. Reading	N/A
2021 vs. Reading	0-0
at Altoona	0-0
at Reading	0-0
Best Record vs. Reading	
Worst Record vs. Reading	1-5 (2019)
Largest Margin of Victory	11 (8/10/14, 13-2)
Largest Margin of Defeat	
Longest Winning Streak	
Longest Losing Streak7, July	6-August 19, 2002



#### HEAD-TO-HEAD RECORDS

YEAR	OVERALL	HOME	AWAY	PCT.
1999	5-11	1-5	4-6	.313
2000	9-11	4-6	5-5	.450
2001	8-12	5-5	3-7	.400
2002	6-14	3-7	3-7	.300
2003	13-7	8-2	5-5	.650
2004	14-5	7-2	7-3	.737
2005	14-8	8-3	6-5	.636
2006	9-7	6-3	3-4	.563
2007	11-10	8-6	3-4	.524
2008	7-11	5-7	2-4	.389
2009	8-13	5-6	3-7	.381
2010	7-5	5-3	2-2	.583
2011	5-10	2-4	3-6	.333
2012	6-3	2-1	4-2	.667
2013	3-7	3-3	0-4	.300
2014	2-4	1-2	1-2	.333
2015	2-4	1-2	1-2	.333
2016	3-6	2-1	1-5	.333
2017	5-1	2-1	3-0	.833
2018	6-4	2-1	4-3	.600
2019	1-5	1-2	0-3	.167
2021	0-0	0-0	0-0	<u>N/A</u>
TOTALS	144-158	81-72	63-86	.477
SERIES SWEEPS				
Last by <i>I</i>	Altoona at Alt	oona Last by	y Altoona at R	leading
2-g	ame8/27-2	28/04 2-	game	N/A
	ame6/1		game 7/24	-26/17
	ame 8/25-2		game	N/A
5-g	ame	N/A 5-	- game	N/A

4-yame 0/25-27/05	4-yame N/A
5-game N/A	5-game N/A
Last by Reading at Altoona	Last by Reading at Reading
2-game 5/12-13/03	2-game N/A
3-game6/27-29/11	3-game8/2-4/19
4-game N/A	4-game 5/20-23/13
5-game N/A	5-game N/A

# **RICHMOND FLYING SQUIRRELS**



3001 N. Arthur Ashe Boulevard Richmond, VA 23230 Phone: (804) 359-3866 Fax: (804) 359-1373 squirrelsbaseball.com @gosquirrels



#### **TEAM INFORMATION/PERSONNEL**

I LAM INFORMATION/FERSONNEL		
First Year		
Affiliation	San Francisco Giants (2010)	
League Titles	N/A	
2021 Record		
2021 Attendance		

President/Managing Partner	Lou DiBella
Chief Executive Officer.	
Vice President & General Manager	Ben Rothrock
Media Contact	Trey Wilson
Broadcasters Trey Wilson,	Blaine McCormick

Manager	Dennis Pelfrey (1st season)
Pitching Coach	Paul Oseguera
Hitting Coach	Danny Santin
Fundamentals Coach	Gary Davenport
Athletic Trainer	Chris Walsh
Strength Coach	Matt Jordan

Curve Hotel in Richmond	Fairfield Inn & Suites Richmond Innsbrook
	Richmond, VA 23233
	PH: (804) 545-4200

#### 2022 SERIES (18)

at Altoona (12)	at Richmond (6)
	April 12 (Tues.) 6:35 p.m.
May 18 (Wed.) 6:00 p.m.	April 13 (Wed.) 6:35 p.m.
May 19 (Thur.) 6:00 p.m.	April 14 (Thur.) 6:35 p.m.
May 20 (Fri.) 6:00 p.m.	April 15 (Fri.) 6:35 p.m.
	April 16 (Sat.) 6:05 p.m.
May 22 (Sun.) 1:00 p.m.	April 17 (Sun.) 1:35 p.m.

July 12 (Tues.).... 6:00 p.m. July 13 (Wed.) .... 6:00 p.m. July 14 (Thur.).... 6:00 p.m. July 15 (Fri.) ...... 6:00 p.m. July 16 (Sat.) ..... 6:00 p.m. July 17 (Sun.) ..... 1:00 p.m.

N

#### CURVE vs. RICHMOND SERIES INFO

at Altoona69-43
at Richmond48-51
Postseason vs. RichmondN/A
2021 vs. Richmond
at Altoona 2-3
at Richmond4-2
Best Record vs. Richmond16-6 (2016)
Worst Record vs. Richmond7-9 (2017)
Largest Margin of Victory12 (8/24/13(2), 13-1)
Largest Margin of Defeat 12 (8/28/21, 15-3)
Longest Winning Streak . 13, April 22-August 4, 2016
Longest Losing Streak . 4, 6x, last - June 26-July 27, 2019

Ballpark	The Diamond
Capacity	9,560
Year Opened	
Fence Height	
400	
370	370



#### HEAD-TO-HEAD RECORDS

YEAR	OVERALL	HOME	AWAY	PCT.
2010	16-10	8-3	8-7	.615
2011	8-9	6-5	2-4	.471
2012	12-9	10-4	2-5	.571
2013	10-11	6-5	4-6	.476
2014	10-11	9-5	1-6	.476
2015	10-10	5-5	5-5	.500
2016	16-6	9-1	7-5	.727
2017	7-9	3-3	4-6	.438
2018	9-6	5-4	4-2	.600
2019	13-8	6-5	7-3	.619
2021	6-5	2-3	4-2	.545
TOTALS	117-94	69-43	48-51	.554

#### SERIES SWEEPS

Last by Altoona at Altoona	Last by Altoona at Richmond
2-game5/2-3/17	2-game N/A
3-game 8/2-4/16	3-game 4/30-5/2/18
4-game7/31-8/3/14	4-game 5/12-15/16
5-game N/A	5-game N/A
Last by Richmond at Altoona	Last by Richmond at Richmond
2-game N/A	2-game N/A
3-game N/A	3-game 5/27-29/14
4-game5/4-7/15	4-game N/A
5-game N/A	5-game N/A



# SOMERSET PATRIOTS



TD Bank Ballpark 1 Patriots Park Somerset, NJ 08807 Phone: (908) 252-0700 MiLB.com/Somerset @SomPatriots



#### **TEAM INFORMATION/PERSONNEL**

I LAM INFORMATION / F LESUNNEL		
998		
)21)		
N/A		
N/A		
ast)		
7th)		
N N a		

Manager	Dan Fiorito (1st season)
Pitching Coach	
Hitting Coach	Jake Hirst
Defensive Coach	Aaron Bossi
Athletic Trainer	Mike Becker
Strength Coach	Matt Seletsky

Curve Hotel in Somerset	The Bridgewater Marriott
	700 Commons Way
	Bridgewater, NJ 08807
	PH: (856) 802-3906

#### 2022 SERIES (6)

at Somerset (	0)
---------------	----

at Altoona (6)				
May	10	(Tues.)	6:00	p.m.
May	11	(Wed.) 1	1:00	a.m.
May	12	(Thur.)	6:00	p.m.
May	13	(Fri.)	6:00	p.m.
May	14	(Sat.)	6:00	p.m.
May	15	(Sun.)	1:00	p.m.

# TD Bank Ballpark Ballpark TD Bank Ballpark Capacity 6,100 Year Opened 1999 Fence Height 8' 402 375



#### HEAD-TO-HEAD RECORDS

YEAR	OVERALL	HOME	AWAY	PCT.
2021	6-6	3-3	3-3	.500
TOTALS	6-6	3-3	3-3	.500

#### **CURVE vs. SOMERSET SERIES INFO**

All-Time vs. Somerset
at Altoona 3-3
at Somerset
Postseason vs. Somerset0-0
2021 vs. Somerset
at Altoona 3-3
at Somerset3-3
Best Record vs. Somerset 6-6 (2021)
Worst Record vs. Somerset 6-6 (2021)
Largest Margin of Victory 8 (8/20/21, 11-3)
Largest Margin of Defeat 10 (7/22/21, 10-0)
Longest Winning Streak 3 (8/18-21, 2021)
Longest Losing Streak. 2, 2x (last 8/21/21-Present)

#### SERIES SWEEPS

Last by Altoona at Altoona	Last by Altoona at Somerset
2-game N/A	2-game N/A
3-game N/A	3-game N/A
4-game N/A	4-game N/A
5-game N/A	5-game N/A
Last by Somerset at Altoona	Last by Somerset at Somerset
2-game N/A	2-game N/A
3-game N/A	3-game N/A
4-game N/A	4-game N/A
5-game N/A	5-game N/A

# **PIRATES ORGANIZATION**

Selected 7th overall in 2020 by Pittsburgh, **Nick Gonzalez** led Greensboro to an appearance in the High-A East Championship Series and the second-best record in the league.



# **PIRATES ORGANIZATION**



#### PITTSBURGH PIRATES BASEBALL CLUB PNC PARK AT NORTH SHORE 115 FEDERAL STREET PITTSBURGH, PA 15212 (412) 323-5000 www.pirates.com EXECUTIVE

Chairman of the Board	Bob Nuttina
President	
Executive Vice President, Baseball Operations & General Manager	Ben Cherington
Executive Vice President & Chief Financial Officer	Jim Plake
Executive Vice President Marketing & Fan Engagement	Stephen Perkins
Executive Vice President Partnerships & Hospitality	David Burke
Executive Vice President & PNC Park General Manager	Dennis DaPra
Senior Executive Assistant, Team President	Molly Trunzo

## **BASEBALL OPERATIONS**

Sr. VP, Baseball DevelopmentBrya	an Stroh
Assistant General ManagerKevar	ו Graves
Assistant General Manager	Sanders
Special Assistant, Player PersonnelOz	Ocampo
Senior Director, Baseball Informatics	Dan Fox
Senior Director, Amateur Scouting	elliCarri
Senior Director, Player PersonnelSteve V	Williams
Senior Director, Amateur ScoutingJoe D	Dellicarri
Director, Baseball Operations & Pro ScoutingWill	Lawton
Director, International ScoutingJunior	Vizcaino
Assistant Director, Baseball OperationsTr	rey Rose
Assistant Director, Amateur ScoutingMike	Mangan
Special Assistant, Baseball Operations & Offensive CoordinatorKevi	
Special Assistant, Baseball OperationsScott	

### PLAYER DEVELOPMENT

Director, Coaching & Player Development	John Baker
Assistant Director, Coaching & Player Development	Michael Chernow
Assistant Director, Coach Dovelonment & Player Dovelonment	Prion Solmon
Senior Advisor/Coaching & Player Development	Brad Fischer
Special Advisor/Player Development	Dewey Robinson
Senior Advisor/Coaching & Player Development	Shawn Bowman
Assistant Field & Complex Coordinator	Jim Horner
Head of Methodology	Bart Hanegraaff
Minor League Pitching Coordinator	Josh Hopper
Minor League Infield Coordinator	Chris Truby
Minor League Hitting Coordinator	Jonny Tucker
Minor League Roving Catching Instructor	Chad Noble
Latin American Field Coordinator	Gera Alvarez
Latin American Pitching Coordinator	
Director, Mental Performance & Learning	Bernie Holliday
Director, International Development	Hector Morales
Coordinator, Mental Performance	Tyson Holt,
Coordinator, Mental Performance Minor League Pattern & Throwing Coordinator	Victor Black



2022 ALTOONA CURVE MEDIA GUIDE

# **PIRATES AFFILIATES**





## INDIANAPOLIS INDIANS • TRIPLE-A EAST LEAGUE

Ballpark	Victory Field
Address	501 West Maryland St.
	Indianapolis, IN 46225
Telephone	(317) 269.3542
Website	www.indyindians.com
Twitter	@indyindians
General Manager	Randy Lewandowski
Public Relations	Cheyne Reiter

uel Perez
an Meyer
: Munson
y Conlan
r Brooks
Alan Burr



## GREENSBORO GRASSHOPPERS • HIGH-A EAST LEAGUE

Ballpark	First National Bank Field
Address	408 Bellemeade Street
	Greensboro, NC 27401
Telephone	
Website	www.gsohoppers.com
Twitter	@GSOHoppers
General Manager	Donald Moore
Public Relations	Katie Dannemiller

Manager	Callix Crabbe
Pitching Coach	Fernando Nieve
Hitting Coach	Ruben Gotay
Integrated Baseball Performance Coach	Brady Conlan
Development Coach	Collin Wilber
Trainer	Matt McNamee
Strength Coach	Glenn Nutting





## BRADENTON MARAUDERS • LOW-A SOUTHEAST LEAGUE

Ballpark	LECOM Park
Address	
	Bradenton, FL 34205
Telephone	(941) 747.3031
Website	www.bradentonmarauders.com
Twitter	@The_Marauders
General Manager	Craig Warzecha
Public Relations.	Spenser Smith

Manager	Jonathan Johnston
Pitching Coach	David Perez
Hitting Coach	Mendy Lopez
Integrated Baseball Performance Coach	Casey Harris
Development Coach	Gustavo Omana
Trainer	Casey Lee
Strength Coach	Ryoji Ejima

## FCL PIRATES · ROOKIE FLORIDA COAST LEAGUE

Ballpark	LECOM Park/Pirate City
Address	1701 27th Street East
	Bradenton, FL 24201
Telephone	(941) 747.3031
Website	www.pirates.com

Manager	Jose Mosquera
	Matt Ford, Yorman Bazardo
Hitting Coach	Quentin Brown, Curt Wilson
Coaches	Gavi Nivar
Trainer	Lee Slagle
Strength Coach	Nick Pressley



#### DSL PIRATES • ROOKIE FOREIGN DOMINICAN SUMMER LEAGUE

Ballpark	Pirates DSL Academy	٦
Address	Carretera Mella KM 31	5
	La Gina, De Hato Viejo	L
	De Guerra, Santo Domingo, D.R.	Ν
Telephone		F
DSL Pirates 1		ŀ
Manager	Jose Mendez	0
Pitching Coach	Jose Cueto	5
Hitting Coach	TBD	
Coach	Sammy Gonzalez, Leo Perez	

	TBD TBD
5	Ethan Goforth
	Renny Duarte TBD
Coach	Gustavo Polanco, Joel Fuentes, Raul Siri 



MI PDinalina a

# TOP 30 PIRATES PROSPECTS Baseball America

MLBPipeline.com	Baseball America			
1Nick Gonzalez, 2B	1Oneil Cruz, SS			
2 Henry Davis, C	2 Henry Davis, C			
3Oneil Cruz, SS	3Nick Gonzalez, 2B			
4Quinn Priester, RHP	4Roansy Contreras, RHP			
5Roansy Contreras, RHP	5 Liover Peguero, SS			
6 Liover Peguero, SS	6Quinn Priester, RHP			
7 Endy Rodriguez, C/OF	7 Endy Rodriguez, C/1B			
8 Anthony Solometo, LHP	8 Michael Burrows, RHP			
9Bubba Chandler, RHP/SS	9 Jared Jones, RHP			
10Matt Fraizer, OF	10 Carmen Mlodzinski, RHP			
11 Michael Burrows, RHP	11 Anthony Solometo, LHP			
12 Jared Jones, RHP	12Matt Fraizer, OF			
13 Travis Swaggerty, OF	13Bubba Chandler, RHP/SS			
14 Carmen Mlodzinski, RHP	14 Lonnie White JR., OF			
15 Lonnie White Jr., OF	15 Travis Swaggerty, OF			
16 Miguel Yajure, RHP	16Diego Castillo, INF			
17 Ji-Hwan Bae, 2B/0F	17 Miguel Yajure, RHP			
18Maikol Escotto, SS	18Tahnaj Thomas, RHP			
19 Kyle Nicolas, RHP	19Maikol Escotto, SS			
20 Jared Triolo, 3B	20Rodolfo Castro, 2B/3B			
21Diego Castillo, INF	21Rodolfo Nolasco, OF			
22Hudson Head, OF	22 Abrahan Gutierrez, C			
23Canaan Smith-Njigba, OF	23Hudson Head, OF			
24 Mason Martin, 1B	24Jack Suwinski, OF			
25Tucupita Marcano, INF	25Ji-Hwan Bae, 2B/OF			
26Rodolfo Nolasco, OF	26 Connor Scott, OF			
27Rodolfo Castro, INF	27 Turupita Marcano, 2B/OF			
28 Cal Mitchell, OF	28 Canaan Smith-Njigba, OF			
29Tahnaj Thomas, RHP	29 Kyle Nicolas, RHP			
30Jack Suwinski, OF	30 Cody Bolton, RHP			

#### AMONG BASEBALL'S TOP PROSPECTS MI PDineline com Ten 100

Baseball America Top Too		
lez 14 Oneil Cruz, SS		
vis 41 Henry Davis, C		
ruz 49Nick Gonzalez, 2B		
ster 78Liover Peguero, SS		
ras 80Roansy Contreras, RHP		
ero 88Quinn Preiester, RHP		
Baseball America Top 10 by Position		
ilez 2, 2BNick Gonzalez		
ruz 7, CHenry Davis		
ivis		

### **BASEBALL AMERICA'S PIRATES' BEST TOOLS**

Best Hitter for Average Nick Gonza	lez
Best Power HitterOneil Cr	ruz
Best Strike-Zone Discipline Tucupia Marca	ano
Fastest BaserunnerJasiah Dix	kon
Best AthleteBubba Chand	ler
Best FastballRoansy Contrem	ras
Best Curveball Michael Burro	ws
Best SliderOliver Mat	teo

Best Changeup	Omar Cruz
Best Control	Trey McGough
Best Defensive Catcher	Carter Bins
Best Defensive Infielder	Jared Triolo
Best Infield Arm	Oneil Cruz
Best Defensive Outfielder	Travis Swaggerty
Best Outfield Arm	Travis Swaggerty

- Top 100

#### PIRATES PROSPECTS TO PL NO. 1 AY FOR THE CURVE

A complete list of Pirates prospects with the No. 1 ranking by Baseball America that have played for the Curve. Year(s) reflect the season or seasons of their top ranking only. (\*Tyler Glasnow made two starts on MLB Rehab in 2016)

PLAYER	YEAR(S)	GAMES PLAYED	PLAYER	YEAR(S)	GAMES PLAYED
J.R. House, C	2001-02	142	Gerrit Cole, RHP	2012	12
John Van Benschoten, F	HP 2003	17	Tyler Glasnow, RHP	2015-16*	14
Neil Walker, 2B	2006	10	Mitch Keller, RHP	2018	14
Andrew McCutchen, O	F 2007	118	Ke'Bryan Hayes, 3B	2021	117
Pedro Alvarez, 3B	2009	60			

	PIRA	res M	1iLB PLA	YERS O	F THE YEAR		
Since 2000, the Pirat their achievement du Woody Huyke clubho	tes have been h uring a Septem ouse in Bradent	ionoring a ber pregar on showin	minor league play ne ceremony at Pl g each winner.	er and pitcher v NC Park in Pitts	with a yearly award. They ar burgh and a plaque hangs o	re recognized fo n the wall in the	r
YEAR 2000 2001 2002 2003 2004 2005 2006 2007 2008 2009 2010 2011 2012 2013 2014 2014 2015 2014 2015 2016 2017 2018 2019 2021	PITCHER OF 1 Wilson Guzma Sean Burnett Sean Burnett Jan Snell Zach Duke Paul Maholm Tom Gorzelan John Van Ben Jeff Sues Rudy Owens Rudy Owens Rudy Owens Rudy Owens Fild Locke Tyler Glasnow Yeudy Garcia Mitch Keller Steven Brault J.T. Brubaker James Marvel Adrian Floren	ny schoten on ( cio		2000         J.R.1           2001         Hum           2002         Walt           2003         Christ           2004         Brad           2005         Jose           2006         Andr           2007         Stev           2008         Jim           2010         Alex           2011         Robg           2012         Greg           2013         Andr           2014         Josh           2015         Max           2016         Jord           2017         Jord           2018         Ke'B           2019         Masc	Moroff Bell an Luplow ryan Hayes in Martin Fraizer	<b>bold</b> - played in Altoona that season	
	AVERAGE (Mi		N		ERA (Min		
Oneil Cruz	ALT/IND	.310 .306		9	Adrian Florencio	BDT	2.46 3.04
Matt Fraizer Jared Triolo	<b>GBO/ALT</b> GBO	.306			Quinn Priester Luis Ortiz	GBO BDT	3.04 3.09
Nick Gonzalez	GBO	.304			Trey McGough	GBO/ALT	3.07 3.19
Endy Rodriguez	BDT	.294			Omar Cruz	GBO/ALT	3.44
, <u>,</u>					WI		
	HOME RUNS				Bear Bellomy	GB0/IND	9
Mason Martin	ALT/IND	25		P	Steven Jennings	BDT/GBO/ALT	
Matt Fraizer	GBO/ALT	23			Santiago Florez	BDT/GBO	8
Aaron Schackelford	GBO	22		9 (S) 9	Grant Ford	GB0/IND	8
Hunter Owen	IND	20			Four Tied		7
Nick Gonzalez	GBO	18			SAV	EC	
	RBI				Enmanuel Mejia	BDT/GB0	9
Mason Martin	ALT/IND	81			Austin Roberts	GB0/IND	, 9
Jared Triolo	GBO	78		F	Cristofer Melendez	GBO/ALT	9
Wyatt Mattheissen	BDT/GBO	76	A		Oliver Garcia	BDT	8
Endy Rodriguez	BDT	73			Two Tied		7
Aaron Schackelford	GBO	69					
_		_			STRIKE		
	TOLEN BASE				Adrian Florencio	BDT	117
Lolo Sanchez	GB0	30		9	Luis Ortiz	BDT (CDO	113
Liover Peguero	GB0 CB0	28	6	GG	Santiago Florez	BDT/GBO	107
Jared Triolo Maikol Escotto	GBO BDT	25 22			Domingo Gonzalez Austin Roberts	BDT/GBO	104 103
Ji-Hwan Bae		22 20			AUSLIN RODERLS	GB0/IND	103
	ALI	20					
FUTURES GAME PARTICIPANTS							
	FU	TUK	LJ UAME	PARTIC			

#### The Curve have sent at 20 players to the MLB All-Star Futures Game in game's 22-year history. A complete list is below. 1999 (Boston)..... Yamid Haad, C 2009 (St. Louis)..... Pedro Alvarez, 3B 2000 (Atlanta) ...... None 2010 (Los Angeles, AL)..... Gorkys Hernandez, OF 2001 (Seattle) ...... J.R. House, C .....Bryan Morris, RHP 2002 (Milwaukee) ...... Tony Alvarez, OF 2011 (Arizona) ...... Starling Marte, OF 2003 (Chicago, AL) ..... Jose Castillo, 2B 2012 (Kansas City) ......Gerrit Cole, RHP 2013 (New York, NL) .....Gregory Polanco, OF .....John Van Benschoten, RHP 2004 (Houston) ...... Bryan Bullington, RHP 2014 (Minnesota)..... None .....Jorge Cortes, OF 2015 (Cincinnati) ..... Josh Bell, 1B 2005 (Detroit).....Jose Bautista, 3B 2016 (San Diego) ......Dovydas Neverauskas, RHP ......Paul Maholm. LHP 2017 (Miami) ...... None 2006 (Pittsburgh) ..... None 2018 (DC).....Ke'Bryan Hayes, 3B 2007 (San Francisco) ..... Steven Pearce, 1B 2019 (Cleveland) ..... None 2008 (New York, NL) ..... None 2021 (Colorado)..... Roansy Contreras, RHP



## **PITTSBURGH'S 2021 DRAFT CLASS**



Listed below are all of the Pittsburgh Pirates draft picks from the 2021 amateur draft. Bold indicates a signed player. This year's MLB Draft date is to be determined and the Pirates will have the fourth pick in the first round.











Owen Kellington

Round	Pick	Player	School	Pos.	B/T	DOB
1	1	Henry Davis	Louisville	С	R/R	9/21/99
2	37	Anthony Solometo	Bishop Eustace Prep (NJ)	LHP	L/L	12/2/02
CB-B	64	Lonnie White Jr.	Malvern Prep School (PA)	OF	R/R	12/31/02
3	72	Bubba Chandler	North Oconee HS (GA)	RHP/SS	S/R	9/14/02
4	102	Owen Kellington	U-32 HS (VT)	RHP	L/R	2/5/03
5	133	Jackson Glenn	Dallas Baptist (TX)	3B	R/R	10/24/97
6	163	Mike Jarvis	San Diego State	SS	R/R	5/12/98
7	193	Wyatt Hendrie	San Diego State	С	R/R	2/8/99
8	223	Sean Sullivan	California	RHP	R/R	10/2/00
9	253	Luke Brown	Louisville	OF	L/R	3/12/99
10	283	Justin Meis	Eastern Michigan	RHP	R/R	11/23/99
11	313	Jack Carey	Duke	RHP	R/R	9/20/99
12	343	Chazz Martinez	Orange Coast College (CA)	LHP	L/L	1/6/00
13	373	Owen Sharts	Nevada	RHP	R/R	11/23/99
14	403	Braylon Bishop	Arkansas HS (AR)	OF	L/L	4/23/03
15	433	Tyler Samaniego	South Alabama	LHP	R/L	4/23/03
16	463	Daniel Corona	The Baylor Schools (TN)	SS	L/R	7/22/03
17	493	Carlos Lorneli	St. Mary's	RHP	R/R	3/19/99
18	523	A.J. Graham	Gaither HS (FL)	SS	R/R	10/2/02
19	553	Drew Irvine	lowa	RHP	S/R	12/17/99
20	583	Brenden Dixon	Weatherford College (TX)	SS	R/R	11/20/00



The Pittsburgh Pirates invited the Indianapolis Indians (Triple-A East), the Curve (Double-A Northeast), the Greens-boro Grasshoppers (High-A East) and the Bradenton Maurauders (Low-A South) to serve as their four affiliates under 10-Year Player Development Licenses created by Major League Baseball beginning with the 2021 season.





# ATTENDANCE

## YEARLY ATTENDANCE TOTALS

YEAR	OPENINGS	TOTAL ATTENDANCE	AVG. ATTENDANCE
1999	69	323,932	4,695
2000	66	333,968	5,060
2001	68	348,316	5,122
2002	69	363,871	5,273
2003	65	365,376	5,621
2004	66	394,062	5,970
2005	71	390,239	5,496
2006	66	365,407	5,536
2007	67	356,339	5,318
2008	67	346,973	5,179
2009	64	275,945	4,311
2010	69	286,321	4,150
2011	68	285,906	4,205
2012	63	270,613	4,295
2013	68	286,227	4,209
2014	67	275,823	4,416
2015	70	302,761	4,325
2016	66	272,640	4,131
2017	67	294,486	4,395
2018	65	297,118	4,571
2019	67	308,464	4,604
2020	0	-No Season Due to COVID-19-	0
2021	53	213,686	4,032
TOTALS	1,461	6,958,473	4,763

NOTE: Figures do not include the 7,346 fans the Curve drew for their May 15, 2000 exhibition vs. Pittsburgh, the 9,308 who attended the 2006 E.L. All-Star Game, the franchise-record 10,116 who attended the Pirates-Curve Exhibition on March 30, 2013, the 6,055 who attended the 2014 E.L. All-Star Game or the 86,298 fans who attended the Curve's 22 E.L. playoff games at Peoples Natural Gas Field from 2003-06, 2010, and 2015-18.

#### 2021 DOUBLE-A NORTHEAST LEAGUE ATTENDANCE (by average)

TEAM	BALLPARK	CAPACITY	TOTAL	OPENINGS	AVERAGE
Hartford Yard Goats	Dunkin Donuts Park	6,056	287,752	56	5,138
Richmond Flying Squirrels	The Diamond	9,560	275,160	57	4,828
Reading Fightin Phils	First Energy Stadium	9,000	226,667	49	4,626
Portland Sea Dogs	Hadlock Field	7,368	210,211	50	4,204
Altoona Curve	Peoples Natural Gas Field	7,210	213,686	53	4,032
Somerset Patriots	TD Bank Ballpark	6,100	205,246	52	3,947
Akron RubberDucks	Canal Park	7,630	208,162	57	3,652
New Hampshire Fisher Cats	Delta Dental Stadium	6,500	183,730	54	3,402
Harrisburg Senators	FNB Field	6,187	167,810	58	2,893
Erie SeaWolves	UPMC Park	6,000	145,445	57	2,552
Bowie Baysox	Prince Georges Stadium	10,000	128,467	55	2,336
Binghamton Rumble Ponies	Mirabito Stadium	6,012	107,803	48	2,246

#### CURVE ALL-TIME MONTHLY ATTENDANCE

MONTH	TOTAL	OPENINGS	AVERAGE
April	794,714	223	3,563
May	1,322,838	303	4,366
June	1,338,059	276	4,848
July	1,562,684	306	5,107
Aug/Sept	1,940,178	357	5,435
TOTAL	6,958,473	1,461	4,763

#### CURVE ALL-TIME DAILY ATTENDANCE

DAY	TOTAL	OPENINGS	AVERAGE
Monday	635,980	167	3,808
Tuesday	840,357	206	4,079
Wednesday	868,620	204	4,258
Thursday	906,063	201	4,508
Friday	1,153,073	226	5,102
Saturday	1,371,355	234	5,860
Sunday	1,183,025	223	5,305
TOTAL	6,958,473	1,461	4,763

# ATTENDANCE



## TOP 10 REGULAR SEASON CROWDS AT PEOPLES NATURAL GAS FIELD

RANK	TOTAL	DATE/OPPONENT	RESULT
1	9,255	8/10/03 vs. Harrisburg (DH)	L, 4-2 / W, 4-3
2	9,163	7/4/04 vs. Harrisburg	W, 2-0 (7)
3	9,137	7/4/03 vs. Erie	W, 11-5
4	9,017	8/18/06 vs. Harrisburg	W, 13-1
5	8,979	8/22/04 vs. Bowie	W, 12-0
6	8,845	7/4/14 vs. Harrisburg	W, 7-4
7	8,836	8/5/06 vs. New Britain	L, 3-2
8	8,814	7/1/06 vs. Akron	L, 7-0
9	8,806	7/4/19 vs. Erie	W, 6-5 (10)
10	8,796	7/4/17 vs. Binghamton	W, 6-0

#### **TOP SERIES ATTENDANCE**

#### **TOP 3-DATE SERIES**

Total	Dates	Opponent	Total	Dates	Opponent
24,513	August 18-20, 2006	Harrisburg	30,914	August 19-22, 2004	Bowie
24,268	August 17-19, 2007	Erie	29,748	July 15-18, 2004	Reading
23,411	August 6-8, 2004	Harrisburg	29,309	June 30-July 3, 2006	Akron
23,009	August 4-6, 2006	New Britain	28,754	July 11-14, 2006	Akron

#### **TOP 6-DATE HOMESTANDS**

Total	Dates	Opponent
41,390	August 18-23, 2006	HBG/BOW
39,380	August 5-10, 2005	AKR/BOW
39,032	June 28-July 3, 2006	BOW/AKR
38,795	August 19-24, 2008	POR/NHM
38,259	May 25-30, 2004	REA/NBR

#### **TOP 7-DATE HOMESTANDS**

Total	Dates	Opponent
44,488	July 15-21, 2004	REA/ERIE
42,713	Aug. 25-Sept. 1, 2003	REA/ERIE
41,083	July 22-28, 2005	HBG/BIN
41,030	June 20-26, 2005	BOW/NBR
40,676	June 16-22, 2003	TRN/HBG

#### PEOPLES NATURAL GAS FIELD SEATING BREAKDOWN

**TOP 4-DATE SERIES** 

Toyota Diamond Club (100 Level)	1,644
Terrace Level (200 Level)	1,204
Grandstand Level (300 Level)	2,666
UPMC Health Plan OF Reserved (500 Level)	800
Stuckey Automotive Third-Base Picnic Pavilion	350
"Rail Kings" (on Party Deck)	40
Skybox Seating	432
Weis First Base Bleachers	400
Total Seating Capacity	7,536
•••••••••••••••••••••••••••••	• • • • • • • • • • • • • • • • • •

**NOTE:** From 1999-02 total seating capacity at Peoples Natural Gas Field was listed at 6,176. Prior to the 2003 season an additional 1,034 seats were created with the construction of the new left-field reserved bleacher section, the thirdbase picnic pavilion and the left-field Party Deck. The total capacity of 7,210 stood through the 2021 season.

## **MLB ALL-STAR ALUMNI**

Every MLB All-Star to play for the Curve is listed below (* = MLB experience before playing for Altoona)						
PLAYER	# ALL-STAR SEAS	SONS	PLAYER	#	ALL-STAR SEASONS	
Pedro Alvarez	I2013	(PIT)	Starling Marte			
Bronson Arroyo	I	(CIN)	Nate McLouth	1		
Jose Bautista	52010-15 (	TOR)	Andrew McCutchen	5		
Josh Bell		(PIT)	Austin Meadows	1		
Matt Capps	ا 2010 (۱	NAS)	Evan Meek*	1		
Sean Casev*	3 1999, '01, '04	(CIN)	Charlie Morton*	2		
Gerrit Cole	4'15 (PIT), '18-19 (HOU), '21	(NYY)	Terry Mulholland*	1	1993 (PHI)	
Jose Contreras*		čws)	Brvan Revnolds			
Zach Duke	1	(PIT)	Jason Schmidt*	3		
Adam Fraizer		(PIT)	Ryan Vogelsong*			
Josh Harrison		(PIT)	Tony Watson	1		
Brock Holt	l	BOS	Jack Wilson	1		
Francisco Liriano*		(MIN)				
Jeff Locke	l2013	(PIT)				



## **PEOPLES NATURAL GAS FIELD**



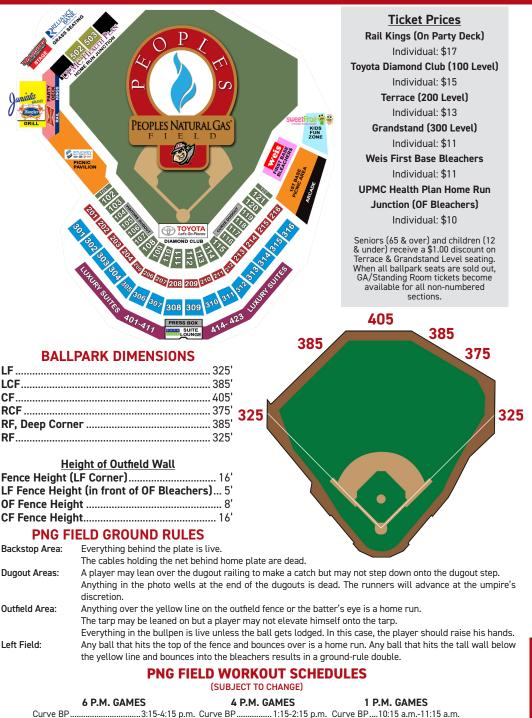
"A minor league ballpark is one thing. An amusement park is another. But tucked in the Allegheny Mountains is a place where there's really no difference." -- USA Today, August 8, 2002

Opened on April 15, 1999, **Peoples Natural Gas Field** is widely considered by fans, players, baseball executives and media as one of the finest minor league baseball facilities in America. Located just off Interstate 99 in Altoona, the ballpark features a beautiful brick exterior and the design is modeled after a railroad roundhouse to tie in the industry which helped found the city of Altoona and is still very much present to this day. The inside of Peoples Natural Gas Field features more than 7,200 fixed seats between two levels. The double-deck layout of the seating section allows for expansive lower and upper concourses, giving fans plenty of space to walk around the ballpark without having to fight through a stationary crowd of people. The "Skyliner" roller coaster from neighboring Lakemont Park and the scenic Allegheny Mountains add to the overall beauty of Peoples Natural Gas Field.

#### **FACTS AND FIGURES**

Groundbreaking Opened Architects Construction Cubic Feet of Concrete	March 7, 1998 Аргіl 15, 1999
Architects	L.D. Astorino Companies, Pittsburgh, PA
Construction	Ralph J. Albarano and Sons, Duncansville, PA
Cubic Feet of Concrete	
With of Lower Concourse Area Width of Lower Concourse Area Home Clubhouse (Sq. Feet) Visiting Clubhouse (Sq. Feet) Indoor Batting Cage (Sq. Feet) Dugouts Skybox Level Height (from field level) Highest Point of Ballpark (from field level) Hoight of Light Dalog (from field level)	
Home Clubhouse (Sq. Feet)	2,200
Visiting Clubhouse (Sq. Feet)	
Indoor Batting Cage (Sq. Feet)	5,000
Dugouts	
Skybox Level Height (from field level)	
Highest Point of Ballpark (from field level)	
Height of Light Poles (from field level)	
Seating Capacity	
Luxury Skyboxes	
Party Deck	Left field
Height of Light Poles (from field level) Seating Capacity Luxury Skyboxes Party Deck Stuckey Automotive Picnic Pavilion Weis First Base Bleachers	Third base
Weis First Base Bleachers	Right-field Line
UPMC Health Plan Home Run Junction (OF Reserved B	leachers) Left field

## **PNG FIELD SEATING CHART**



UT IN CAPIES			APILO	I I INI VANES
Curve BP	3:15-4:15 p.m.	Curve BP	. 1:15-2:15 p.m.	Curve BP10:15 a.m11:15 a.m.
Visitors' BP	4:15-5:15 p.m.	Visitors' BP	. 2:15-3:15 p.m.	Visitors' BP 11:15-12:15 p.m.
Grounds Crew	5:15-6:00 p.m.	Grounds Crew	. 3:15-4:00 p.m.	Grounds Crew 12:15-1:00 p.m.
	11 A.M. G	AMES	12:0	D5 P.M. GAMES
	Curve BP	8:15-9:15 a.m.	Curve BP	9:15-10:15 a.m.
	10.1			



# **DIRECTIONS TO PNG FIELD**



From PITTSBURGH and Points West: Take I-76/I-376 East to U.S. 22 East. Drive on 22 East for approximately 80 miles. Merge onto I-99/US-220 North approximately six miles from Altoona. Stay on I-99 North and take the Frankstown Road exit (Exit #32). Go straight at the light at the top of the ramp (crossing over Frankstown Road). The ballpark is on the right.

**From STATE COLLEGE and Points North:** Take U.S. 322 West to I-99/U.S. 220 South. Take Frankstown Road exit (Exit #32). At the top of the ramp, turn right at the light onto Frankstown Road. Take a right at the next light onto Park Avenue. Ballpark is on the right.

From BEDFORD, PA./CUMBERLAND, Md. and Points South: Take I-99/U.S. 220 North toward Altoona. Take the Frankstown Road exit (Exit #32). Go straight at the light at the top of the ramp (crossing over Frankstown Road). The ballpark is on the right.

**From HARRISBURG/PHILADELPHIA and Points East:** Take Pennsylvania Turnpike West to Bedford exit. Following the toll booths, take a left at the light. Follow signs and get on I-99/U.S. 220 North. Take Frankstown Road exit (Exit #32). Go straight at the light at the top of the ramp (crossing over Frankstown Road). The ballpark is on the right.

**From I-80 Traveling East**: Take the Philipsburg/Woodland Exit to U.S. 322 East. After about 25 miles, take U.S. 220 South. 220 South merges with I-99 South. Drive on I-99 South for approximately 20 miles. Take the Frankstown Road exit (Exit #32). Turn right at the exit, the ballpark will be to your right.

**From I-80 Traveling West**: Take the Altoona/Milesburg exit and bear onto U.S. 220 South. After approximately 30 miles merge onto I-99 South. Drive on I-99 South for approximately 20 miles. Take the Frankstown Road exit (Exit #32). Turn right at the exit, the ballpark will be to your right.

## VISITING TEAM HOTEL | GYM INFORMATION



OFFICIAL VISITING HOTEL IN ALTOONA Microtel Inn & Suites 1601 Valley View Boulevard Altoona, PA 16602 Phone: (814) 946-1400 UMPIRES HOTEL IN ALTOONA Quality Inn & Suites 3306 Pleasant Valley Boulevard Altoona, PA 16602 Phone: (814) 944-9661





#### VISITING CLUB WORKOUT FACILITIES

The Summit Tennis & Athletic Club 2900 Plank Road, Suite 1 Altoona, PA 16601 PH: (814) 946-1668

> Gorilla House Gym 3200 Fairway Drive Altoona, PA 16602 PH: (814) 944-9412

## **MEDIA INFO**



#### **IMPORTANT NUMBERS**

 Peoples Natural Gas Field

 Main Phone:
 (814) 943-5400

 Toll-free:
 1-877-99-CURVE

 Main Fax:
 (814) 943-9050

 Press Fax:
 (814) 283-3181

 Press Phone:
 (814) 283-3172

Who to Contact

Jon Mozes Director of Communications & Broadcasting PH: (814) 283-3180 Cell: (215) 206-6260 Email: JMozes@altoonacurve.com

Preston Shoemaker Communications & Broadcasting Assistant PH: (814) 283-3180 Cell: (814) 515-7002 Email: PShoemaker@altoonacurve.com

Best Time to Contact in Person NIGHT GAME: Before 1:00 p.m. DAY GAME: Before 10:00 a.m. MORNING GAME: Day before SEASON CREDENTIALS: Season credentials for the 2022 season will only be issued to legitimate news gathering organizations and individuals that cover the Curve on a daily basis. The Curve will contact media outlets on an individual basis regarding season-long credentials. Other media organizations that would like to request a season credential can do so by sending that request on company letterhead as an email attachment to JMozes@ altoonacurve.com or via phone (814-283-3180).

**DAILY CREDENTIALS:** Daily credentials will be issued to those individuals or organizations who do not qualify for season credentials, including freelance writers and weekly and monthly publications. Daily credentials will also be issued to radio and TV stations when the need arises for extra pre/postgame personnel and to newspaper reporters providing extra coverage. The Curve Media Relations Department should be notified at least 24 hours in advance of the game in which daily credentials are being requested. Requests should be emailed or communicated by phone. Once approved, the credentials can be picked up at the Media/Handicap Gate.

<u>CREDENTIAL PICKUPS</u>: Season Credentials can be picked up on Opening Day, Friday, April 8. Media can make other arrangements with the Curve Media Relations Department to pick up credentials after that date. Daily credentials will only be available for pickup on the day they are issued at the Media/Handicap Gate.

**MEDIA ENTRANCE TO PEOPLES NATURAL GAS FIELD:** Media picking up daily credentials should pick up their credential from the VIP Ticket Windows located beneath the Big Blue Flame on the front of Peoples Natural Gas Field. Media may enter through the VIP Ticket Gate or the Media/Handicap gate located at the top of the stairs halfway between the Front Office and the Upper Ticket Plaza on the third base side of the ballpark.

**OTHER ACCEPTABLE CREDENTIALS:** The Curve will also honor credentials from the Pittsburgh Pirates, National and American Leagues, the Baseball Writers Association of America and Minor League Baseball.

**PRESS BOX SPACE:** Though Peoples Natural Gas Field's press box is spacious, the Curve still give preferred seating to those media outlets that cover the club most frequently. If your media organization has special space requirements, please contact the Curve Media Relations Department at least 24 hours prior to those dates.

**PHOTO WELLS:** Photo wells are located at the end of both dugouts and their use by media members is restricted to those that have shown proof of vaccination and booster against COVID-19. Media will also be permitted to photograph and take video from the seating bowl while taking care not to obstruct the view of fans in attendance.

**PARKING:** Media members holding season credentials are permitted to park their vehicles in the VIP parking lot by presenting their credentials to the attendant. Please be aware that parking is available on a first-come, first-serve basis. Those holding daily credentials that need to be picked up at the Media/Handicap gate will have their name placed on a VIP parking list, as long as they give at least 24 hours notice.

**INTERVIEW POLICY:** To begin the season interviews will take place through telephones and the Microsoft Teams video service. Media can access the video service through www.milb.com/altoona/team/media and a recording of all meetings will be made available upon request over Dropbox. Media members must show proof of vaccination and booster against COVID-19 to have in-person access to Curve players, coaches and staff and their conversations must take place outdoors. The Curve Media Relations department will coordinate times and make coaches and players available as requested by media members. Media is asked to submit their player requests as far in advance as possible. No one will be permitted to interview starting pitchers on the day of their start.

<u>CLUBHOUSE POLICIES AND FIELD ACCESS</u>: In accordance with regulations designated by Major League Baseball and the Pittsburgh Pirates, clubhouses and the all indoor environments inhabited by Curve players, coaches and staff are considered Restricted Areas to all media personnel. Media may access the field during batting practice and conduct interviews and collect video from the warning track around the field.

<u>LIVE VIDEO</u>: Live video must be shot from a minimum of 12 feet away from the bullpen at PNG Field. Live video cannot exceed more than five minutes at a time during batting practice and must be taken from the seating bowl. Live video is not permitted inside the Curve clubhouse at any time. Live social media interviews will not be permitted at any time.



## **BROADCAST INFORMATION**



Continuing a successful partnership, the Curve will be heard all season long on the Flagship home of the US. Foods Curve Radio Network Talk Radio 98.5 FM and 1240 AM WRTA. The multi-year agreement runs through the 2022 season.

The Curve and Lightner Communications continue their relationship this year with all 138 regular-season games airing on Talk Radio 98.5 FM and 1240 AM WRTA in the Altoona area. Lightner Communications will stream all games live on WRTA.com. 1230 AM WCRO in Johnstown has joined as a network affiliate for the 2022 season.

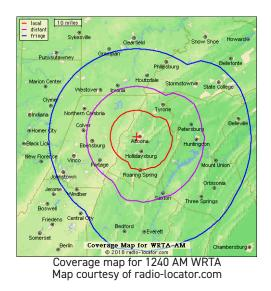
The Curve and Lightner Communications will also continue their cross-promotional and marketing relationships from past seasons in 2022. Popular on-air personalities from the Lightner Communications family of stations (Q94, Mix 94.7, Talk Radio WRTA, JACK-FM, Classic Hits 96.1, Easy Favorites WTRN) will be on hand throughout the season at Peoples Natural Gas Field for remote broadcasts and to take part in contests and in-game events.

All 138 games will be available to out-of-market listeners via AltoonaCurve.com and on mobile devices (iPhone/Android) with the MiLB First Pitch app. Curve fans can also watch all 69 home games and all 69 road games with a paid annual subscription to MiLB.TV. Visit MiLB.TV for more information on annual subscriptions.

US. Foods also continues their long-standing relationship with the Curve as the naming rights holder for the Curve Radio Network.

Pregame coverage of each game begins 15 minutes prior to first pitch with a postgame show following the final out.





160

## **BROADCASTERS**

## JON MOZES • SECOND SEASON



#### @spelledwithaZ



Jon Mozes is in his tenth season calling professional baseball and second with the Curve after spending six seasons as a member of the broadcast team for the Trenton Thunder (Double-A, NYY).

Mozes served as the lead voice for the 2018 Eastern League All-Star Classic and was on the call when the Thunder secured their fourth Eastern League Championship in franchise history in 2019. In addition to his role in the broadcast booth. Jon took a leadership role in the development of the Thunder's marketing and promotional plans, overseeing all team communications and was a member of the team's corporate sales department.

Prior to joining the Thunder, Mozes was a radio voice for professional baseball teams in Abilene, TX and Gary, IN after graduating from the University of New Haven in 2012 with a degree in Sport Management and a minor in Communications.

Off the diamond, Mozes is the voice of Princeton University Volleyball and Women's Basketball on ESPN+. Additionally, Mozes has been a radio and ESPN+ broadcast talent for Rider University's Men's and Women's Basketball programs since the 2012-13 season.

Mozes was raised and currently resides in Philadelphia, PA.

## PRESTON SHOEMAKER • SECOND SEASON 🖤 @Prestonshoe21



Hollidaysburg native, Preston Shoemaker returns to the broadcast booth for a second season after serving as the team's Broadcast and Communications Assistant in 2021.

Shoemaker, who is wrapping up his Senior year at Penn State, has called games for Hollidaysburg High School and Penn State Athletics on CommRa-dio and BTN+. Shoemaker has accumulated extensive experience calling Foot-ball, Men's and Women's Basketball, Men's and Women's Hockey, Lacrosse, Volleyball, Baseball, Softball and Soccer.

# ALL-TIME CURVE RADIO BROADCAST TEAMS

ALL TIME CONVENADIO DIVOADOAST TEAMS											
1999	Rob Egan & Jason Dambach	2012	Mike Passanisi & Tyler Maun								
2000	Rob Egan & Jason Dambach	2013	Mike Passanisi & Nate Bowen								
2001	Rob Egan & Jason Dambach	2014	Mike Passanisi & Mike Baggerman								
2002	Rob Egan & Jason Dambach	2015	Mike Passanisi, Trey Wilson & Nate Bowen								
2003	Rob Egan & Jason Dambach	2016	Trey Wilson, Nate Bowen & Fletcher Keel								
2004	Rob Egan & Jason Dambach	2017	Trey Wilson, Nate Bowen & Max Gun								
2005	Paul Steigerwald & Jason Dambach	2018	Trey Wilson, Nate Bowen & Garett Mansfield								
2006	Jason Dambach, Joe Moore & Paul Steigerwald	2019	Garett Mansfield & Michael Marcantonini								
2007	Jason Dambach, Jon Laaser & Paul Steigerwald	2020	Garett Mansfield & Justin Gallanty								
2008	Jason Dambach & Dan Zangrilli	2021	Jon Mozes & Preston Shoemaker								
2009	Ron Potesta & Dan Zangrilli	2022	Jon Mozes & Preston Shoemaker								
2010	Dan Zangrilli & Mike Passanisi										
2011	Mile Deservici 0, Jack Ellis										

2011 Mike Passanisi & Josh Ellis

## **NATIONAL TELEVISION**

The nation's eyes turned to Blair County Ballpark on April 11, 2010 when Washington Nationals prospect Stephen Strasburg made his professional debut in front of a record crowd at Blair County Ballpark. The game, which was broadcast on ESPN360. com and had live look-ins taken by ESPNEWS, brought a crowd of 7,887 to BCB on Sunday afternoon. It was the largest single-game crowd to take in a Curve game in the month of April in franchise history. The Curve were again featured on national television on September 14, 2010 for Game 1 of the Eastern League Championship Series, when Yankees pitcher Andy Pettitte made a rehab start for the Trenton Thunder at BCP and MLB Network carried live look-ins of the game. Curve second baseman Chase d'Arnaud homered off Pettitte to lead off the bottom of the first, but the Thunder went on to win the game in 10 innings. On June 21, 2015, a game between the Curve and Harrisburg Senators was broadcast live to American Sports Network affiliates around the U.S. as part of their Minor League Baseball Sunday Showcase series. The game was called by Brett Dolan and former big leaguer Brian McRae and featured live interviews in the broadcast booth with Curve owner Bob Lozinak and General Manager Rob Egan. The Curve went on to defeat the Senators, 7-3.



# **2022 SCHEDULE**

	TUE WED	THUR	FRI	SAT	SUN	MON	TUE	WED	THUR	FRI	SAT
APRIL	)	1		2		2	3 @ E R I 12:35PM	4 @ E R I 6:05PM	5 @ERI 6:05PM	6 @ E R I 6:05PM	7 @ E R I 4:05PM
3 4	5 6	7 8	H B G GPM	9 HBG 4PM	8 @ E R I 1:35PM	9	10 SOM 6Pm	II SOM IIAM	12 SOM GPM	13 SOM 6Pm	14 SOM 4PM
IO HBG II IPM	<b>12</b> @ RIC <b>13</b> @ R 6:35PM 6:35		5 @RIC 6:35PM	6:05PM	15 SOM IPM		17 RIC 6Pm	18 RIC IIAM	19 RIC 6Pm	20 RIC GPM	21 RIC 4PM
17 @RIC 18 1:35PM	19 NH 20 N 6PM 6P	IH 21 NH 2 M GPM	2 N H 6PM	23 NH 4PM	22 RIC 2:0 PM	23	6 P M	IIAM	26@HBG 6:30PM	27 @HBG 7PM	28@HBG 7PM
24 NH 25 IPM	<b>26</b> @AKR 6:35PM 6:35I		9 @AKR 7:05PM	<b>3 0</b> @ AK R 7:05PM	<b>29</b> @HBG IPM	30	31 BOW 6PM			$\times$ (	A A Y
SUN MON	TUE WED	THUR	FRI	SAT	SUN	MON	TUE	WED	THUR	FRI	SAT
U N E	└───> <sup>↓</sup> BQ	W 2 BOW 3		4 BOW		Y				HBG 6PM	2 HBG 6PM
5 BOW 6	<b>7</b> @REA 8 @RE 7PM 7		O @REA 7PM	0:45PM	3 HBG 6 PM	4 @AKR 7:05PM	5	6 @AKR 6:35PM	7 @AKR 6:35PM	8 @AKR 7:05PM	9 @AKR 7:05PM
12@REA 13 5:15PM		RI IGERI I	7 ERI GPM		10 @AKR 2:05PM		12 RIC 6PM	13 RIC 12:05PM	IA RIC GPM	15 RIC 6PM	IG RIC 6PM
19 ERI 20 IPM	<b>21</b> @NH <b>22</b> @N 7:05PM 7:05		4 @NH 7:05PM	25 @NH 7:05PM	17 RIC IPM	18	19	20	21	22@HBG 7PM	23@HBG 6PM
26 @NH 1:35PM	28 HBG 29 HE 6PM 6P	IG 30 HBG M 6PM			24@HBG IPM	25	26@BOW 6:35PM	<b>27</b> @BOW 6:35PM	28@BOW 12:05PM	<b>29</b> @BOW 7:05PM	30@BOW 6:35PM
SUN MON	THE WED		FRI	SAT	31 @BOW						
1		R 4 AKR 5 M 6PM		6 AKR	1:05PM	1					
7 AKR 8	9 @BNG 10@BI			13@BNG	SUN	MON	TUE	WED	THUR	FRI	SAT
6PM 14 @RNG 15	6:35PM 6:35I	PM 6:35PM	7:05PM	6:35PM 20 H B G	SE P		N - 1	12	I AKR APM	2 AKR GPM	
1:05PM	🦲 GPM 🛛 GP	M GPM	6PM	<b>GPM</b>	4 AKR	5	6 @ERI	7 @ERI	8 @ERI	9 @ERI	10 @ERI
21 HBG 22 6PM	<b>23</b> @BOW <b>24</b> @B( 6:35PM 6:35I		6 @BOW 7:05PM	27@BOW 6:35PM		12	6:05PM		6:05PM	6:05PM	4:05PM 17 <b>REA</b>
28@BOW 29 1:05PM	30 AKR 31 AK 6PM 6P	R A		IST	1:35PM	19	6PM 20	6PM 21	6PM 22	6PM 23	6PM 24
_ OPPONENTS					1PM 25	26	27	28	29	30	
BNG BINGHAMTON RUI	MBLE PONIES IV	BOW BOWIE		ш	L	I	I				
HFD HARTFORD VARD SOM SOMERSET PATRI			AWOLVES SURG SENATORS	UET WIS			_		-		La Vienes
AKR AKRON RUBBERDI		RIC RICHMON	ND FLVING SQL ID SEA DOGS		FIREWO	RKS		I O M E	1	AW	Yest
REA READING FIGHTIN											

## **DAILY VALUE PROMOTIONS**




#### TO VIEW THE FULL 2022 PROMOTIONAL SCHEDULE VISIT WWW.MILB.COM/ALTOONA/TICKETS/PROMOTIONS



# HEAR EVERY PITCH ALL SEASON LONG ON TALKRADIO 98.5

# THE FLAGSHIP RADIO HOME OF THE CURVE



ALTOONACURVE.COM
 AltoonaCurveBaseball
 @AltoonaCurve
 @altoonacurve